# GLOBAL TENDER ENQUIRY DOCUMENT

FOR PURCHASE OF MEDICAL EQUIPMENT

For and on behalf of

Pt. B.D. SHARMA UNIVERSITY OF HEALTH SCIENCES ROHTAK AND Pt. B.D. SHARMA POST GRADUATE INSTITUTE OF MEDICAL SCIENCES, ROHTAK



 $\mathbf{BY}$ 

# **HLL LIFECARE LIMITED**

(A GOVERNMENT OF INDIA ENTERPRISE)
Procurement & Consultancy Services Division

B-14 A, Sector-62, Noida-201 307

Ph: 0120-4071500; Fax: 0120-4071513

Email: <a href="mailto:pcd@lifecarehll.com">pcd@lifecarehll.com</a>; URL: <a href="mailto:www.lifecarehll.com">www.lifecarehll.com</a>;

# **INDEX**

Section	Topic	Page No
Section I	- Notice inviting Tender (NIT)	03
Section II	- General Instructions to Tenderers (GIT)	06
Section III	- Special Instructions to Tenderers (SIT)	25
Section IV	- General Conditions of Contract (GCC)	27
Section V	- Special Conditions of Contract (SCC)	43
Section VI	- List of Requirements	44
Section VII	- Technical Specifications	47
Section VIII	- Quality Control Requirements	106
Section IX	- Qualification Criteria	107
Section X	- Tender Form	109
Section XI	- Price Schedules	110
Section XII	- Questionnaire	114
Section XIII	- Bank Guarantee Form for EMD	115
Section XIV	- Manufacturer's Authorisation Form	116
Section XV	- Bank Guarantee Form for Performance Security /CMC Security	117
Section XVI	- Contract Form (A & B)	118
Section XVII	- Proforma of Consignee Receipt Certificate	122
Section XVIII	- Proforma of Final Acceptance Certificate by the Consignee	123
Section XIX	- Instructions from Ministry of Shipping/Surface Transport (Annexure 1)	125
Section XX	- Check List for the Tenderers	129
Section XXI	- Consignee	132

# **SECTION I**

# **NOTICE INVITING TENDERS (NIT)**

Dated: 03.01.2015

Tender Enquiry No.: HLL/PCD/Rohtak/02/14-15

1. Procurement & Consultancy Services Division of HLL Lifecare Limited, for and on behalf of **Pt.B.D.Sharma University of Health Sciences Rohtak**, invites sealed tenders from eligible and qualified tenderers for supply of following Medical Equipment for Pt. B.D. Sharma Post Graduate Institute Of Medical Sciences, Rohtak.

Sr.	Name of equipment	Name of Department	Qty.	EMD Amount (Rs.)
1	Hemodialysis machine	Anesthesia (1) Medicine+CCU (1) Pulmonary critical care (1) Medicine –II (5) Nephrology (5)	13	260,000
2	Digital Controlled Fully Automatic Electrophoresis System with inbuilt Power Pack for Haemoglobin, Serum Protein Electrophoresis And Immuno Fixation	Pathology	1	30,000
3	High Speed Drill	Neurosurgery (1) Surgery & surgical oncology (1)	2	100,000
4	Colour Doppler Echocardiography System with Advanced 2D Facility	Medicine + CCU	1	70,000
5	Cerebral Function monitor	Paediatric medicine	4	48,000
6	Optical coherence Tomography (Imported)	RIO	1	80,000
7	Pleura videoscope	Chest & Respiratory medicine (1) Pulmonary & critical care (1)	2	64,000
8	Endoscopy Teaching models/ simulators for Endoscopy teaching	Chest & Respiratory medicine	1	60,000
9	Fibroscan Machine with Standard Probe	Gasteroenterology	1	216,000
10	C-Arm Image Intensifier	Orthopaedics	2	174,000
11	Pneumatic duct system	OPD	1	300,000
12	Ultrasonic Aspirator	Neurosurgery OT	1	70,000
13	Whole body multi slice (16 slice) Spiral CT Scanner	Radiology	1	600,000
14	High end colour doppler	Radiology	1	130,000
15	Radiofrequency Ablation System for Treatment of Varicose Vein	Surgery & Surgical Oncology	1	30,000

Sr.	Name of equipment	Name of Department	Qty.	EMD Amount (Rs.)
16	Scanning Laser Photocoagulator (Imported)	R.I.O	1	60,000
17	Complete Stress Test System	Medicine - III	1	30,000
18	Mid - Range Whole Body Colour Doppler	Radiodiagnosis	3	180,000
19	Supply, Installation, Testing and Commissioning of Additional Points of Medical Gas Pipeline System	Gas Manifold Room	1	120,000
20	Anaesthesia Machine (Work Station High End)			180,000
21	Portable Colour Doppler-cum-Echo	Pulmonary & Critical Care Medicine - II	2	80,000
22	500 mA High Frequency X-Ray Unit	Radiodiagnosis		100,000
23	100 mA High Frequency Portable X-Ray Unit	Radiodiagnosis	4	96,000
24	Non-Invasive Ventilators	Medicine + CCU (6) Pulmonary critical care (6) PICU (2) Plastic Surgery (3) Chest & Respiratory Medicine (6)	23	230,000
25	Portable Colour Doppler Echocardiography System	Medicine + CCU	1	40,000

(2)

	T	
Description	Schedule	
Description	Schedule	
Dates of sale of tender enquiry documents	05.01.2015 to 16.02.2015 on all working days between 10:00 Hrs. to 16:00 Hrs IST.	
	HLL Lifecare Limited,	
Place of sale of Tender Enquiry Documents	Procurement & Consultancy	
	Services Division,	
	B-14 A, Sector-62, Noida-201 307	
Cost of the Tender Enquiry Document	Rs. 5,000/-	
Pre Tender Meeting Date & Time	<b>14.01.2015</b> , 1100 Hrs IST	
	Office of the Director,	
Pre Tender Meeting Venue	Pt. B. D. Sharma Institute of	
	Medical Sciences, Rohtak	
Closing date & time for receipt of Tender	<b>16.02.2015</b> , 1400 Hrs IST	
Time and date of opening of Techno –	16 02 2015 1420 Hzz ICT	
Commercial tenders	<b>16.02.2015</b> , 1430 Hrs IST	
Venue of Opening of Techno Commercial	Same as 2 (ii)	
Tender		
	Place of sale of Tender Enquiry Documents  Cost of the Tender Enquiry Document Pre Tender Meeting Date & Time  Pre Tender Meeting Venue  Closing date & time for receipt of Tender Time and date of opening of Techno – Commercial tenders  Venue of Opening of Techno Commercial	

- 3. Interested tenderers may obtain further information about this requirement from the above office selling the documents. Tender Enquiry Documents may be purchased on payment of non-refundable fee of Rs. 5,000/- per set in the form of account payee Demand Draft/Pay Order/Cashier's Cheque/Banker's Cheque, drawn on a scheduled bank in India, in favour of "HLL Lifecare Limited" payable at New Delhi.
- 4. If requested, the Tender Enquiry Documents will be mailed by Registered Post/Speed Post to the domestic tenderers and by international airmail to the foreign tenderers, for which extra expenditure per set will be Rs 100/- for domestic post and Rs 500/- for international airmail. The tenderer is to add the applicable postage cost in the non-refundable fee mentioned in Para 3 above.
- 5. Tenderer may also download the tender enquiry documents from the web site <a href="https://www.lifecarehll.com">www.lifecarehll.com</a> or <a href="https://www.eprocure.gov.in/cppp">www.uhsr.ac.in</a> and submit its tender by utilizing the downloaded document, along with the required non-refundable fee as mentioned in Para 3 above.
- 6. All prospective tenderers may attend the Pre Tender meeting. The venue, date and time indicated in the Para 2 above.
- 7. Tenderers shall ensure that their tenders, complete in all respects, are dropped in the Tender Box located at HLL Lifecare Limited, Procurement and Consultancy Division, B-14 A, Sector-62, Noida-201307, Uttar Pradesh on or before the closing date and time indicated in the Para 2 above, failing which the tenders will be treated as late and rejected.
- 8. In the event of any of the above mentioned dates being declared as a holiday /closed day for the purchase organisation, the tenders will be sold/received/opened on the next working day at the appointed time.
- 9. The Tender Enquiry Documents are not transferable.

Head (P&CD)
HLL Lifecare Limited

# **SECTION - II**

# GENERAL INSTRUCTIONS TO TENDERERS (GIT) CONTENTS

Sl. No.	Topic	Page No.
A	PREAMBLE	
1	Definitions and Abbreviations	8
2	Introduction	9
3	Availability of Funds	10
4	Language of Tender	10
5	Eligible Tenderers	10
6	Eligible Goods and Services	10
7	Tendering Expense	10
В	TENDER ENQUIRY DOCUMENT	
8	Contents of Tender Enquiry Documents	10
9	Amendments to Tender Enquiry Documents	11
10	Clarification of Tender Enquiry Documents	11
С	PREPARATION OF TENDERS	
11	Documents Comprising the Tender	11
12	Tender Currencies	13
13	Tender Prices	13
14	Indian Agent	15
15	Firm Price	16
16	Alternative Tenders	16
17	Documents Establishing Tenderer's Eligibility and Qualifications	16
18	Documents Establishing Good's Conformity to Tender Enquiry Document	16
19	Earnest Money Deposit (EMD)	17
20	Tender Validity	18
21	Signing and Sealing of Tender	18

D	SUBMISSION OF TENDERS	
22	Submission of Tenders	19
23	Late Tender	19
24	Alteration and Withdrawal of Tender	19
E	TENDER OPENING	
25	Opening of Tenders	19
F	SCRUTINY AND EVALUATION OF TEND	ERS
26	Basic Principle	20
27	Scrutiny of Tenders	20
28	Minor Infirmity/Irregularity/Non-Conformity	21
29	Discrepancy in Prices	21
30	Discrepancy between original and copies of Tender	21
31	Qualification Criteria	21
32	Conversion of Tender Currencies to Indian Rupees	21
33	Schedule-wise Evaluation	21
34	Comparison of Tenders	22
35	Additional Factors and Parameters for Evaluation and Ranking of Responsive Tenders	22
36	Tenderer's capability to perform the contract	22
37	Contacting the Purchaser	22
G	AWARD OF CONTRACT	
38	Purchaser's Right to Accept any Tender and to Reject any or All Tenders	23
39	Award Criteria	
40	Variation of Quantities at the Time of Award	23
41	Notification of Award	23
42	Issue of Contract	23
43	Non-receipt of Performance Security and Contract by the Purchaser/Consignee	24
44	Return of EMD	24
45	Publication of Tender Result	24
46	Corrupt or Fraudulent Practices	24

# GENERAL INSTRUCTIONS TO TENDERERS (GIT)

#### A. PREAMBLE

#### 1. Definitions and Abbreviations

1.1 The following definitions and abbreviations, which have been used in these documents shall have the meanings as indicated below:

#### 1.2. Definitions:

- (i) "Purchaser" means Pt.B.D. Sharma University of Health Sciences Rohtak
- (ii) "Tender" means Bids / Quotation / Tender received from a Firm / Tenderer / Bidder.
- (iii) "Tenderer" means Bidder/ the Individual or Firm submitting Bids / Quotation / Tender
- (iii) "Supplier" means the individual or the firm supplying the goods and services as incorporated in the contract.
- (iv) "Goods" means the articles, material, commodities, livestock, furniture, fixtures, raw material, spares, instruments, machinery, equipment, medical equipment, industrial plant etc. which the supplier is required to supply to the purchaser under the contract.
- (v) "Services" means services allied and incidental to the supply of goods, such as transportation, installation, commissioning, provision of technical assistance, training, after sales service, maintenance service and other such obligations of the supplier covered under the contract.
- (vi) "Earnest Money Deposit" (EMD) means Bid Security/ monetary or financial guarantee to be furnished by a tenderer along with its tender.
- (vii) "Contract" means the written agreement entered into between the purchaser and/or consignee and the supplier, together with all the documents mentioned therein and including all attachments, annexure etc. therein.
- (viii) "Performance Security" means monetary or financial guarantee to be furnished by the successful tenderer for due performance of the contract placed on it. Performance Security is also known as Security Deposit.
- (ix) "Consignee" means the Hospital/Institute/Medical College/ person to whom the goods are required to be delivered as specified in the Contract. If the goods are required to be delivered to a person as an interim consignee for the purpose of despatch to another person as provided in the Contract then that "another" person is the consignee, also known as ultimate consignee.
- (x) "Specification" means the document/standard that prescribes the requirement with which goods or service has to conform.
- (xi) "Inspection" means activities such as measuring, examining, testing, gauging one or more characteristics of the product or service and comparing the same with the specified requirement to determine conformity.
- (xii) "Day" means calendar day.

#### 1.3 Abbreviations:

- (i) "TE Document" means Tender Enquiry Document
- (ii) "NIT" means Notice Inviting Tenders.
- (iii) "GIT" means General Instructions to Tenderers
- (iv) "SIT" means Special Instructions to Tenderers

- (v) "GCC" means General Conditions of Contract
- (vi) "SCC" means Special Conditions of Contract
- (vii) "DGS&D" means Directorate General of Supplies and Disposals
- (viii) "NSIC" means National Small Industries Corporation
- (ix) "PSU" means Public Sector Undertaking
- (x) "CPSU" means Central Public Sector Undertaking
- (xi) "LSI" means Large Scale Industry
- (xii) "SSI" means Small Scale Industry
- (xiii) "LC" means Letter of Credit
- (xiv) "DP" means Delivery Period
- (xv) "BG" means Bank Guarantee
- (xvi) "ED" means Excise Duty
- (xvii) "CD" means Custom Duty
- (xviii) "VAT" means Value Added Tax
- (xix) "CENVAT" means Central Value Added Tax
- (xx) "CST" means Central Sales Tax
- (xxi) "RR" means Railway Receipt
- (xxii) "BL" means Bill of Lading
- (xxiii) "FOB" means Free on Board
- (xxiv) "FCA" means Free Carrier
- (xxv) "FOR" means Free On Rail
- (xxvi) "CIF" means Cost, Insurance and Freight
- "CIP (Destinations)" means Carriage and Insurance Paid up to named port of destination. Additionally the Insurance (local transportation and storage) would be extended and borne by the Supplier from ware house to the consignee site for a period including 3 months beyond date of delivery.
- (xxviii) "DDP" means Delivery Duty Paid named place of destination (consignee site)
- (xxix) "INCOTERMS" means International Commercial Terms as on the date of Tender Opening
- (xxx) "MOH&FW" means Ministry of Health & Family Welfare, Government of India
- (xxxi) "Dte. GHS" means Directorate General and Health Services, MOH&FW.
- (xxxii) "CMC" means Comprehensive maintenance Contract (labour, spare and preventive maintenance)
- (xxxiii) "RT" means Re-Tender.
- (xxxiv) Pt.B.D.S UHS means Pt.B.D.Sharma University of Health Sciences Rohtak.
- (xxxv) Pt.B.D.S PGIMS means Pt.B.D.Sharma Postgraduate Institute of Medical Sciences Rohtak (Haryana) India.
- (xxxvi) MOU means Memorandum of Understanding between Pt.B.D.S UHS and Pt.B.D.S PGIMS AND M/s. HLL Lifecare Limited Noida India.

#### 2. Introduction

- 2.1 The Purchaser has issued these TE documents for purchase of goods and related services as mentioned in Section VI "List of Requirements", which also indicates, *interalia*, the required delivery schedule, terms and place of delivery.
- 2.2 This section (Section II "General Instruction Tenderers") provides the relevant information as well as instructions to assist the prospective tenderers in preparation and submission of tenders. It also includes the mode and procedure to be adopted by the purchaser for receipt and opening as well as scrutiny and evaluation of tenders and subsequent placement of contract.

- 2.3 The tenderers shall also read the Special Instructions to Tenderers (SIT) related to this purchase, as contained in Section III of these documents and follow the same accordingly. Whenever there is a conflict between the GIT and the SIT, the provisions contained in the SIT shall prevail over those in the GIT.
- 2.4 Before formulating the tender and submitting the same to the purchaser, the tenderer should read and examine all the terms, conditions, instructions, checklist etc. contained in the TE documents. Failure to provide and/or comply with the required information, instructions etc. incorporated in these TE documents may result in rejection of its tender.

# 3. Availability of Funds

3.1 Expenditure to be incurred for the proposed purchase will be met from the funds available with the purchaser/consignee.

# 4. Language of Tender

- 4.1 The tender submitted by the tenderer and all subsequent correspondence and documents relating to the tender exchanged between the tenderer and the purchaser, shall be written in the English language, unless otherwise specified in the Tender Enquiry. However, the language of any printed literature furnished by the tenderer in connection with its tender may be written in any other language provided the same is accompanied by an English translation and, for purposes of interpretation of the tender, the English translation shall prevail.
- 4.2 The tender submitted by the tenderer and all subsequent correspondence and documents relating to the tender exchanged between the tenderer and the purchaser, may also be written in the Hindi language, provided that the same are accompanied by English translation, in which case, for purpose of interpretation of the tender etc, the English translations shall prevail.

#### 5. Eligible Tenderers

5.1 This invitation for tenders is open to all suppliers who fulfil the eligibility criteria specified in these documents.

# 6. Eligible Goods and Services

All goods and related services to be supplied under the contract shall have their origin in India or any other country with which India has not banned trade relations. The term "origin" used in this clause means the place where the goods are mined, grown, produced, or manufactured or from where the related services are arranged and supplied.

#### 7. Tendering Expense

7.1 The tenderer shall bear all costs and expenditure incurred and/or to be incurred by it in connection with its tender including preparation, mailing and submission of its tender and for subsequent processing the same. The purchaser will, in no case be responsible or liable for any such cost, expenditure etc regardless of the conduct or outcome of the tendering process.

# **B. TENDER ENQUIRY DOCUMENTS**

# 8. Content of Tender Enquiry Documents

- 8.1 In addition to Section I "Notice inviting Tender" (NIT), the TE documents include:
  - ➤ Section II General Instructions to Tenderers (GIT)
  - ➤ Section III Special Instructions to Tenderers (SIT)
  - Section IV General Conditions of Contract (GCC)

- ➤ Section V Special Conditions of Contract (SCC)
- ➤ Section VI List of Requirements
- ➤ Section VII Technical Specifications
- ➤ Section VIII Quality Control Requirements
- Section IX Qualification Criteria
- Section X Tender Form
   Section XI Price Schedules
- ➤ Section XII Ouestionnaire
- Section XIII Bank Guarantee Form for EMD
   Section XIV Manufacturer's Authorisation Form
- Section XV Bank Guarantee Form for Performance Security/CMC Security
- ➤ Section XVI Contract Forms A & B
- ➤ Section XVII Proforma of Consignee Receipt Certificate
- ➤ Section XVIII Proforma of Final Acceptance Certificate by the consignee
- Section XIX Instructions from Ministry of Shipping/ Surface Transport (Annexure 1 & 2)
- ➤ Section XX Check List for the Tenderers
- Section XXI Consignee List
- 8.2 The relevant details of the required goods and services, the terms, conditions and procedure for tendering, tender evaluation, placement of contract, the applicable contract terms and, also, the standard formats to be used for this purpose are incorporated in the above-mentioned documents. The interested tenderers are expected to examine all such details etc to proceed further.

#### 9. Amendments to TE documents

- 9.1 At any time prior to the deadline for submission of tenders, the purchaser may, for any reason deemed fit by it, modify the TE documents by issuing suitable amendment(s) to it.
- 9.2 Such an amendment will be notified in writing by registered/speed post or by fax/telex/e-mail, followed by copy of the same by registered post to all prospective tenderers, which have received the TE documents and will be binding on them.
- 9.3 In order to provide reasonable time to the prospective tenderers to take necessary action in preparing their tenders as per the amendment, the purchaser may, at its discretion extend the deadline for the submission of tenders and other allied time frames, which are linked with that deadline.

#### 10. Clarification of TE documents

10.1 A tenderer requiring any clarification or elucidation on any issue of the TE documents may take up the same with the purchaser in writing. The purchaser will respond in writing to such request provided the same is received by the purchaser not later than fifteen days (unless otherwise specified in the SIT) prior to the prescribed date of submission of tender.

#### C. PREPARATION OF TENDERS

#### 11. Documents Comprising the Tender

11.1 The **Two Tender System**, i.e. "Techno – Commercial Tender" and "Price Tender" prepared by the tenderer shall comprise the following:

#### A) <u>Techno – Commercial Tender (Un priced Tender)</u>

i) Earnest money furnished in accordance with GIT clause 19.1 alternatively, documentary evidence as per GIT clause 19.2 for claiming exemption from payment of earnest money.

- ii) Tender Form as per Section X.
- iii) Documentary evidence, as necessary in terms of clauses 5 and 17 establishing that the tenderer is eligible to submit the tender and, also, qualified to perform the contract if its tender is accepted.
- iv) Tenderer/Agent who quotes for goods manufactured by other manufacturer shall furnish Manufacturer's Authorisation Form. While giving authorization to agent, to quote on their behalf, manufacturer has to give the reasons for not quoting directly against this tender.
- v) Power of Attorney in favour of signatory of TE documents and signatory of Manufacturer's Authorisation Form.
- vi) Documents and relevant details to establish in accordance with GIT clause 18 that the goods and the allied services to be supplied by the tenderer conform to the requirement of the TE documents.
- vii) Performance Statement as per section IX along with relevant copies of orders and end users' satisfaction certificate.
- viii) Price Schedule(s) as per Section XI filled up with all the details including Make, Model etc. of the goods offered with prices blank (without indicating any prices).
- ix) Certificate of Incorporation in the country of origin.
- x) Checklist as per Section XX.

# B) Price Tender:

The information given at clause no. 11.1 A) viii) above should be reproduced with the prices indicated.

#### Note:

- 1. All pages of the Tender should be page numbered and indexed.
- 2. It is the responsibility of tenderer to go through the TE document to ensure furnishing all required documents in addition to above, if any.
- 11.2 The authorized signatory of the tenderer must sign the tender duly stamped at appropriate places and initial all the remaining pages of the tender. Individuals signing the tender or other documents connected with a contract must specify whether he signs as:
  - i. A 'Sole Proprietor' of the firm or constituted attorney of such Sole Proprietor.
  - ii. A partner of the firm ,if it be a partnership , in which case he must have authority to quote & to refer to arbitration dispute concerning the business of the partnership either by virtue of the partnership agreement or a power of attorney;
  - iii. Constituted attorney of the firm if it is a company.

#### Note:

- 1. In case of (ii) above, a copy of the partnership agreement or general power of attorney, in either ,case, attested by a Notary Public should be furnished, or affidavit on stamped paper of all the partners admitting execution of the partnership agreement or the general power of attorney should be furnished.
- 2. In case of the partnership firms, where no authority to refer disputes concerning the business of the partnership has been conferred on any partner, the tender and all other related documents must be signed by every partner of the firm.
- 3. A person signing the tender form or any documents forming part of the contract on behalf of another shall be deemed to warrantee that he has authority to bind such other persons and if, on enquiry, it appears that the persons so signing had no authority to do so, the purchaser may, without prejudice to other civil and criminal remedies, cancel the contract and hold the signatory liable for all cost and damages

- 11.3 A tender, which does not fulfil any of the above requirements and/or gives evasive information/reply against any such requirement, shall be liable to be ignored and rejected.
- 11.4 Tender sent by fax/telex/cable/electronically shall be ignored.

#### 12. Tender currencies

- 12.1 The tenderer supplying indigenous goods or already imported goods shall quote only in Indian Rupees.
- 12.2 For imported goods if supplied directly from abroad, prices shall be quoted in any freely convertible currency say US Dollar, Euro, GBP or Yen. As regards price(s) for allied services, if any required with the goods, the same shall be quoted in Indian Rupees only if such services are to be performed /undertaken in India. Commission for Indian Agent, if any and if payable shall be indicated in the space provided for in the price schedule and will be payable in Indian Rupees only.
- 12.3 Tenders, where prices are quoted in any other way shall be treated as non -responsive and rejected.

#### 13 Tender Prices

- 13.1 The Tenderer shall indicate on the Price Schedule provided under Section XI all the specified components of prices shown therein including the unit prices and total tender prices of the goods and services it proposes to supply against the requirement. All the columns shown in the price schedule should be filled up as required. If any column does not apply to a tenderer, same should be clarified as "NA" by the tenderer.
- 13.2 If there is more than one schedule in the List of Requirements, the tenderer has the option to submit its quotation for any one or more schedules and, also, to offer special discount for combined schedules. However, while quoting for a schedule, the tenderer shall quote for the complete requirement of goods and services as specified in that particular schedule.
- 13.3 The quoted prices for goods offered from within India and that for goods offered from abroad are to be indicated separately in the applicable Price Schedules attached under Section XI.
- 13.4 While filling up the columns of the Price Schedule, the following aspects should be noted for compliance:
- 13.4.1 For domestic goods or goods of foreign origin located within India, the prices in the corresponding price schedule shall be entered separately in the following manner:
  - a) the price of the goods, quoted ex-factory/ ex-showroom/ ex-warehouse/ off-the-shelf, as applicable, including all taxes and duties like sales tax, CST VAT, CENVAT, Custom Duty, Excise Duty etc. already paid or payable on the components and raw material used in the manufacture or assembly of the goods quoted ex-factory etc. or on the previously imported goods of foreign origin quoted ex-showroom etc;
  - b) any sales or other taxes and any duties including excise duty, which will be payable on the goods in India if the contract is awarded;
  - c) charges towards Packing & Forwarding, Inland Transportation, Insurance (local transportation and storage) would be borne by the Supplier from ware house to the consignee site for a period including 3 months beyond date of delivery, Loading/Unloading and other local costs incidental to delivery of the goods to their final destination as specified in the List of Requirements and Price Schedule;
  - d) the price of Incidental Services, as mentioned in List of Requirements and Price Schedule:
  - e) the prices of Turnkey ( if any), a s mentioned in List of Requirements, Technical Specification and Price Schedule; and
  - f) the price of annual CMC, as mentioned in List of Requirements, Technical Specification and Price Schedule.

- 13.4.2 For goods offered from abroad, the prices in the corresponding price schedule shall be entered separately in the following manner:
  - a) The price of goods quoted FOB/FCA port of shipment, as indicated in the List of Requirements and Price Schedule;
  - b) The amount of freight and insurance
  - c) the price of goods quoted CIP (name port of destination) in India as indicated in the List of Requirements, Price Schedule and Consignee List;
  - d) Deleted
  - e) the charges for Insurance (local transportation and storage) would be extended and borne by the Supplier from ware house to the consignee site for a period including 3 months beyond date of delivery. Other local costs and Incidental costs, as specified in the List of Requirements and Price Schedule;
  - f) the charges for Incidental Services, as in the List of Requirements and Price Schedule;
  - g) the prices of Turnkey ( if any), as mentioned in List of Requirements, Technical Specification and Price Schedule; and
  - h) the price of annual CMC, as mentioned in List of Requirements, Technical Specification and Price Schedule.
- 13.5 Additional information and instruction on Duties and Taxes:
- 13.5.1 If the Tenderer desires to ask for excise duty, sales tax/ VAT, Service Tax, Works Contract Tax etc. to be paid extra, the same must be specifically stated. In the absence of any such stipulation the price will be taken inclusive of such duties and taxes and no claim for the same will be entertained later.

# 13.5.2 Excise Duty:

- a) If reimbursement of excise duty is intended as extra over the quoted prices, the supplier must specifically say so also indicating the rate, quantum and nature of the duty applicable. In the absence of any such stipulation it will be presumed that the prices quoted are firm and final and no claim on account of excise duty will be entertained after the opening of tenders.
- b) If a Tenderer chooses to quote a price inclusive of excise duty and also desires to be reimbursed for variation, if any, in the excise duty during the time of supply, the tenderer must clearly mention the same and also indicate the rate and quantum of excise duty included in its price. Failure to indicate all such details in clear terms may result in rejection of that tender.
- c) Subject to sub clauses 13.5.2 (a) & (b) above, any change in excise duty upward/downward as a result of any statutory variation in excise duty taking place within contract terms shall be allowed to the extent of actual quantum of excise duty paid by the supplier. In case of downward revision in excise duty, the actual quantum of reduction of excise duty shall be reimbursed to the purchaser by the supplier. All such adjustments shall include all reliefs, exemptions, rebates, concession etc. if any obtained by the supplier.

#### 13.5.3 Sales Tax:

If a tenderer asks for sales tax/ VAT, Service Tax and Works Contract Tax to be paid extra, the rate and nature of sales tax applicable should be shown separately. The sales tax / VAT, Service Tax and Works Contract Tax will be paid as per the rate at which it is liable to be assessed or has actually been assessed provided the transaction of sale is legally liable to sales tax / VAT, Service Tax and Works Contract Tax and is payable as per the terms of the contract. If any refund of Tax is received at a later date, the Supplier must return the amount forth-with to the purchaser.

# 13.5.4 Octroi Duty and Local Duties & Taxes:

Normally, goods to be supplied to government departments against government contracts are exempted from levy of town duty, Octroi duty, terminal tax and other levies of local bodies. However, on some occasions, the local bodies (like town body, municipal body etc.) as per their regulations allow such exemptions only on production of certificate to this effect from the concerned government department. Keeping this in view, the supplier shall ensure that the stores to be supplied by the supplier against the contract placed by the purchaser are exempted from levy of any such duty or tax and, wherever necessary, obtain the exemption certificate from the purchaser. The purchaser should issue the certificate to the supplier within 21 days from the date of receipt of request from the supplier.

However, if a local body still insists upon payment of such local duties and taxes, the same should be paid by the supplier to the local body to avoid delay in supplies and possible demurrage charges and obtain a receipt for the same. The supplier should forward the receipt obtained for such payment to the purchaser to enable the purchaser reimburse the supplier and take other necessary action in the matter.

# 13.5.5 Customs Duty:

The Purchaser will pay the Customs duty wherever applicable.

- 13.6 For transportation of imported goods offered from abroad, relevant instructions as incorporated under GCC Clause 10 shall be followed.
- 13.7 For insurance of goods to be supplied, relevant instructions as provided under GCC Clause 11 shall be followed.
- 13.8 Unless otherwise specifically indicated in this TE document, the terms FCA, FOB, FAS, CIF, CIP, DDP etc. for imported goods offered from abroad, shall be governed by the rules & regulations prescribed in the current edition of INCOTERMS, published by the International Chamber of Commerce, Paris
- 13.9 The need for indication of all such price components by the tenderers, as required in this clause (viz., GIT clause 13) is for the purpose of comparison of the tenders by the purchaser and will no way restrict the purchaser's right to award the contract on the selected tenderer on any of the terms offered.

#### 14. Indian Agent

- 14.1 If a foreign tenderer has engaged an agent in India in connection with its tender, the foreign tenderer, in addition to indicating Indian agent's commission, if any, in a manner described under GIT sub clause 12.2 above, shall also furnish the following information:
  - a) The complete name and address of the Indian Agent and its permanent income tax account number as allotted by the Indian Income Tax authority.
  - b) The details of the services to be rendered by the agent for the subject requirement.
  - c) Details of Service outlets in India, nearest to the consignee(s), to render services during Warranty and CMC period.
  - d) A copy of agreement between the Agent & their principal detailing the terms & conditions as well as services and after sales services as above to be rendered by the agent and the precise relationship between them and their mutual interest in the business as laid out in section VII (Technical specifications).
  - e) Principal/ manufacturer's original proforma invoice with the price bid

#### 15. Firm Price

- 15.1 Unless otherwise specified in the SIT, prices quoted by the tenderer shall remain firm and fixed during the currency of the contract and not subject to variation on any account.
- 15.2 However, as regards taxes and duties, if any, chargeable on the goods and payable, the conditions stipulated in GIT clause 13 will apply.

#### 16. Alternative Tenders

- 16.1 Alternative Tenders are not permitted.
- 16.2 However the Tenderers can quote alternate models meeting the tender specifications of same manufacturer with single EMD.
- 16.3 If an agent submits bid on behalf of the Principal/OEM, the same agent shall not submit a bid on behalf of another Principal/OEM in the same tender for the same item/product. In a tender, either the Indian Agent on behalf of the Principal/OEM or Principal/OEM itself can bid but both cannot bid simultaneously for the same item/product in the same tender.

# 17 Documents Establishing Tenderer's Eligibility and Qualifications

- 17.1 Pursuant to GIT clause 11, the tenderer shall furnish, as part of its tender, relevant details and documents establishing its eligibility to quote and its qualifications to perform the contract if its tender is accepted.
- 17.2 The documentary evidence needed to establish the tenderer's qualifications shall fulfil the following requirements:
  - a) in case the tenderer offers to supply goods, which are manufactured by some other firm, the tenderer has been duly authorised by the goods manufacturer to quote for and supply the goods to the purchaser. The tenderer shall submit the manufacturer's authorization letter to this effect as per the standard form provided under Section XIV in this document.
  - b) the tenderer has the required financial, technical and production capability necessary to perform the contract and, further, it meets the qualification criteria incorporated in the Section IX in these documents.
  - c) in case the tenderer is not doing business in India, it is duly represented by an agent stationed in India fully equipped and able to carry out the required contractual functions and duties of the supplier including after sale service, maintenance & repair etc. of the goods in question, stocking of spare parts and fast moving components and other obligations, if any, specified in the conditions of contract and/or technical specifications.

#### 18. Documents establishing good's Conformity to TE document.

- 18.1 The tenderer shall provide in its tender the required as well as the relevant documents like technical data, literature, drawings etc. to establish that the goods and services offered in the tender fully conform to the goods and services specified by the purchaser in the TE documents. For this purpose the tenderer shall also provide a clause-by-clause commentary on the technical specifications and other technical details incorporated by the purchaser in the TE documents to establish technical responsiveness of the goods and services offered in its tender.
- 18.2 In case there is any variation and/or deviation between the goods & services prescribed by the purchaser and that offered by the tenderer, the tenderer shall list out the same in a chart form without ambiguity and provide the same along with its tender.

18.3 If a tenderer furnishes wrong and/or misguiding data, statement(s) etc. about technical acceptability of the goods and services offered by it, its tender will be liable to be ignored and rejected in addition to other remedies available to the purchaser in this regard.

# 19. Earnest Money Deposit (EMD)

- 19.1 Pursuant to GIT clauses 8.1 and 11.1 A (i) the tenderer shall furnish along with its tender, earnest money for amount as shown in the List of Requirements. The earnest money is required to protect the purchaser against the risk of the tenderer's unwarranted conduct as amplified under sub-clause 19.7 below.
- 19.2 The tenderers who are currently registered and, also, will continue to remain registered during the tender validity period with Directorate General of Supplies & Disposals or with National Small Industries Corporation, New Delhi/ Director Supplies & Disposals Haryana Chandigarh / other agencies authorized by the Govt. of Haryana for the said purpose for the specific goods as per tender enquiry specification shall be eligible for exemption from EMD. In case the tenderer falls in these categories, it should furnish copy of its valid registration details with the said agencies.
- 19.3 The earnest money shall be denominated in Indian Rupees or equivalent currencies as per GIT clause 12.2. The earnest money shall be furnished in one of the following forms:
  - i) Account Payee Demand Draft
  - ii) Banker's cheque and
  - iii) Bank Guarantee
- 19.4 The demand draft or banker's cheque shall be drawn on any commercial bank in India or country of the tenderer, in favour of the "HLL Lifecare Limited" payable at New Delhi. In case of bank guarantee, the same is to be provided from any commercial bank in India or country of the tenderer as per the format specified under Section XIII in these documents.
- 19.5 The earnest money shall be valid for a period of forty-five (45) days beyond the validity period of the tender. As validity period of Tender as per Clause 20 of GIT is 120 days, the EMD shall be valid for 165 days from Techno Commercial Tender opening date.
- 19.6 Unsuccessful tenderers' earnest money will be returned to them without any interest, after expiry of the tender validity period, but not later than thirty days after conclusion of the resultant contract. Successful tenderer's earnest money will be returned without any interest, after receipt of performance security from that tenderer.
- 19.7 Earnest Money is required to protect the purchaser against the risk of the Tenderer's conduct, which would warrant the forfeiture of the EMD. Earnest money of a tenderer will be forfeited, if the tenderer withdraws or amends its tender or impairs or derogates from the tender in any respect within the period of validity of its tender or if it comes to notice that the information/documents furnished in its tender is incorrect, false, misleading or forged without prejudice to other rights of the purchaser. The successful tenderer's earnest money will be forfeited without prejudice to other rights of Purchaser if it fails to furnish the required performance security within the specified period.
- 19.8 In the case of Bank Guarantee furnished from banks outside India (i.e. foreign Banks), it should be authenticated and countersigned by any nationalised bank in India by way of back-to-back counter guarantee and the same should be submitted along with the bid.

#### 20. Tender Validity

20.1 If not mentioned otherwise in the SIT, the tenders shall remain valid for acceptance for a period of 120 days (One hundred and twenty days) after the date of tender opening

- prescribed in the TE document. Any tender valid for a shorter period shall be treated as unresponsive and rejected.
- 20.2 In exceptional cases, the tenderers may be requested by the purchaser to extend the validity of their tenders up to a specified period. Such request(s) and responses thereto shall be conveyed by surface mail or by fax/ telex/cable followed by surface mail. The tenderers, who agree to extend the tender validity, are to extend the same without any change or modification of their original tender and they are also to extend the validity period of the EMD accordingly. A tenderer, who may not agree to extend its tender validity after the expiry of the original validity period the EMD furnished by them shall not be forfeited.
- 20.3 In case the day up to which the tenders are to remain valid falls on/ subsequently declared a holiday or closed day for the purchaser, the tender validity shall automatically be extended up to the next working day.

#### 21. Signing and Sealing of Tender

- 21.1 The tenderers shall submit their tenders as per the instructions contained in GIT Clause 11.
- 21.2 Unless otherwise mentioned in the SIT, a tenderer shall submit two copies of its tender marking them as "Original" and "Duplicate". Duplicate tenders may contain all pages including Technical Literature/Catalogues as per in Original tenders. Tenders are requested to submit tenders duly page numbered and in a binding form. **Tenders submitted in loose sheets will not be accepted.**
- 21.3 The original and duplicate copies of the tender shall either be typed or written in indelible ink and the same shall be signed by the tenderer or by a person(s) who has been duly authorized to bind the tenderer to the contract. The letter of authorization shall be by a written power of attorney, which shall also be furnished along with the tender.
- 21.4 All the copies of the tender shall be duly signed at the appropriate places as indicated in the TE documents and all other pages of the tender including printed literature, if any shall be initialled by the same person(s) signing the tender. The tender shall not contain any erasure or overwriting, except as necessary to correct any error made by the tenderer and, if there is any such correction; the same shall be initialled by the person(s) signing the tender.
- 21.5 The tenderer is to seal the original and duplicate copy of the tender in separate envelopes, duly marking the same as "Original", "Duplicate", and writing the address of the purchaser and the tender reference number on the envelopes. The sentence "NOT TO BE OPENED" before \_\_\_\_\_\_ (The tenderer is to put the date & time of tender opening) are to be written on these envelopes. The inner envelopes are then to be put in a bigger outer envelope, which will also be duly sealed, marked etc. as above. If the outer envelope is not sealed and marked properly as above, the purchaser will not assume any responsibility for its misplacement, premature opening, late opening etc.
- 21.6 TE document seeks quotation following **two Tender System**, in two parts. First part will be known as **'Techno Commercial Tender'**, and the second part **'Price Tender'** as specified in clause 11 of GIT. Tenderer shall seal **'Techno Commercial Tender'** and **'Price Tender'** separately and covers will be suitably super scribed. Both these sealed covers shall be put in a bigger cover and sealed and procedure prescribed in Paras 21.1 to 21.5 followed.

#### D. SUBMISSION OF TENDERS

#### 22. Submission of Tenders

- Unless otherwise specified, the tenderers are to deposit the tenders in the tender box kept for this purpose at HLL Lifecare Limited, Procurement and Consultancy Division, B-14 A, Sector-62, Noida-201 307, Uttar Pradesh. In case of bulky tender, which cannot be put into tender box, the same shall be submitted by the tenderer by hand to Head (P&CD) or his nominee, HLL Lifecare Limited, Procurement and Consultancy Division, B-14 A, Sector-62, Noida-201 307, Uttar Pradesh. The officer receiving the tender will give the tenderer an official receipt duly signed with date and time.
- 22.2 The tenderers must ensure that they deposit their tenders not later than the closing time and date specified for submission of tenders. It is the responsibility of the tenderer to ensure that their Tenders whether sent by post or by courier or by person, are dropped in the Tender Box by the specified clearing date and time. In the event of the specified date for submission of tender falls on / is subsequently declared a holiday or closed day for the purchaser, the tenders will be received up to the appointed time on the next working day.

#### 23. Late Tender

A tender, which is received after the specified date and time for receipt of tenders will be treated as "late" tender and will be ignored.

#### 24. Alteration and Withdrawal of Tender

- 24.1 The tenderer, after submitting its tender, is permitted to alter / modify its tender so long as such alterations / modifications are received duly signed, sealed and marked like the original tender, within the deadline for submission of tenders. Alterations / modifications to tenders received after the prescribed deadline will not be considered.
- 24.2 No tender should be withdrawn after the deadline for submission of tender and before expiry of the tender validity period. If a tenderer withdraws the tender during this period, it will result in forfeiture of the earnest money furnished by the tenderer in its tender.

#### E. TENDER OPENING

#### 25. Opening of Tenders

- 25.1 The purchaser will open the tenders at the specified date and time and at the specified place as indicated in the NIT.
  - In case the specified date of tender opening falls on / is subsequently declared a holiday or closed day for the purchaser, the tenders will be opened at the appointed time and place on the next working day.
- 25.2 Authorized representatives of the tenderers, who have submitted tenders on time may attend the tender opening provided they bring with them letters of authority from the corresponding tenderers.
  - The tender opening official(s) will prepare a list of the representatives attending the tender opening. The list will contain the representatives' names & signatures and corresponding tenderers' names and addresses.
- 25.3 Two Tender system as mentioned in Para 21.6 above will be as follows. The <u>Techno-Commercial Tenders</u> are to be opened in the first instance, at the prescribed time and date as indicated in NIT. These Tenders shall be scrutinized and evaluated by the competent committee/ authority with reference to parameters prescribed in the TE

document. During the Techno - Commercial Tender opening, the tender opening official(s) will read the salient features of the tenders like brief description of the goods offered, delivery period, Earnest Money Deposit and any other special features of the tenders, as deemed fit by the tender opening official(s). Thereafter, in the second stage, the Price Tenders of only the Techno - Commercially acceptable offers (as decided in the first stage) shall be opened for further scrutiny and evaluation on a date notified after the evaluation of the Techno - Commercial tender. The prices, special discount if any of the goods offered etc., as deemed fit by tender opening official(s) will be read out.

# F. SCRUTINY AND EVALUATION OF TENDERS

# 26. Basic Principle

26.1 Tenders will be evaluated on the basis of the terms & conditions already incorporated in the TE document, based on which tenders have been received and the terms, conditions etc. mentioned by the tenderers in their tenders. No new condition will be brought in while scrutinizing and evaluating the tenders.

# 27. Scrutiny of Tenders

- 27.1 The Purchaser will examine the Tenders to determine whether they are complete, whether any computational errors have been made, whether required sureties have been furnished, whether the documents have been properly signed stamped and whether the Tenders are generally in order.
- 27.2 The Purchaser's determination of a Tender's responsiveness is to be based on the contents of the tender itself without recourse to extrinsic evidence
- 27.3 Deleted
- 27.4 The tenders will be scrutinized to determine whether they are complete and meet the essential and important requirements, conditions etc. as prescribed in the TE document. The tenders, which do not the meet the basic requirements, are liable to be treated as non-responsive and will be rejected.
- 27.5 The following are some of the important aspects, for which a tender shall be declared non-responsive during the evaluation and will be ignored;
  - (i) Deleted
  - (ii) Tender is unsigned.
  - (iii) Tender validity is shorter than the required period.
  - (iv) Required EMD (Amount, validity etc.)/ exemption documents have not been provided.
  - (v) Tenderer has quoted for goods manufactured by other manufacturer(s) without the required Manufacturer's Authorisation Form as per Section XIV.
  - (vi) Tenderer has not agreed to give the required performance security of required amount in an acceptable form in terms of GCC clause 5, read with modification, if any, in Section V "Special Conditions of Contract", for due performance of the contract.
  - (vii) Deleted
  - (viii) Tenderer has not agreed to other essential condition(s) specially incorporated in the tender enquiry like terms of payment, liquidated damages clause, warranty clause, dispute resolution mechanism applicable law.
  - (ix) Poor/ unsatisfactory past performance.
  - (x) Tenderers who stand deregistered/banned/blacklisted by any Govt. Authorities.
  - (xi) Tenderer is not eligible as per GIT Clauses 5.1 & 17.1.
  - (xii) Tenderer has not quoted for the entire quantity as specified in the List of Requirements in the quoted schedule.

(xiii) Tenderer has not agreed for the delivery terms and delivery schedule.

# 28. Minor Irregularity/Non-Conformity

During evaluation, if any minor irregularity and/or non-conformity is found in a tender, the tender inviting authority would convey its observation on such 'minor' issues to the tenderer by registered/speed post/courier/e-mail/fax etc. asking the tenderer to respond by a specified date. If the tenderer does not reply by the specified date or gives evasive reply without clarifying the point at issue in clear terms, that tender will be liable to be ignored.

#### 29 Discrepancies in Prices

- 29.1 If, in the price structure quoted by a tenderer, there is discrepancy between the unit price and the total price (which is obtained by multiplying the unit price by the quantity), the unit price shall prevail and the total price corrected accordingly, unless the purchaser feels that the tenderer has made a mistake in placing the decimal point in the unit price, in which case the total price as quoted shall prevail over the unit price and the unit price corrected accordingly.
- 29.2 If there is an error in a total price, which has been worked out through addition and/or subtraction of subtotals, the subtotals shall prevail and the total corrected; and
- 29.3 If there is a discrepancy between the amount expressed in words and figures, the amount in words shall prevail, subject to sub clause 29.1 and 29.2 above.
- 29.4 If, as per the judgement of the purchaser, there is any such arithmetical discrepancy in a tender, the same will be suitably conveyed to the tenderer by registered / speed post. If the tenderer does not agree to the observation of the purchaser, the tender is liable to be ignored.

# 30. Discrepancy between original and copies of Tender

30.1 In case any discrepancy is observed between the text etc. of the original copy and that in the other copies of the same tender set, the text etc. of the original copy shall prevail. Here also, the purchaser will convey its observation suitably to the tenderer by register / speed post and, if the tenderer does not accept the purchaser's observation, that tender will be liable to be ignored.

#### 31. Qualification Criteria

Tenders of the tenderers, who do not meet the required Qualification Criteria prescribed in Section IX, will be treated as non - responsive and will not be considered further.

#### 32. Conversion of tender currencies to Indian Rupees

32.1 In case the TE document permits the tenderers to quote their prices in different currencies, all such quoted prices of the responsive tenderers will be converted to a single currency viz., Indian Rupees for the purpose of equitable comparison and evaluation, as per the exchange rates established by the Reserve Bank of India for similar transactions, as on the date of 'Price Tender' opening.

#### 33. Schedule-wise Evaluation

33.1 In case the List of Requirements contains more than one schedule, the responsive tenders will be evaluated and compared separately for each schedule. The tender for a schedule will not be considered if the complete requirements prescribed in that schedule are not included in the tender. However, as already mentioned in GIT sub clause 13.2, the tenderers have the option to quote for any one or more schedules and offer discounts for

combined schedules. Such discounts wherever applicable will be taken into account to determine the lowest evaluated cost for the purchaser in deciding the successful tenderer for each schedule, subject to tenderer(s) being responsive.

# 34. Comparison of Tenders

34.1 Unless mentioned otherwise in Section – III – Special Instructions to Tenderers and Section – VI – List of Requirements, the comparison of the responsive tenders shall be carried out on Delivery Duty Paid (DDP) consignee site basis. The quoted turnkey prices and CMC prices will also be added for comparison/ranking purpose for evaluation. "Net Present value (NPV) of the Comprehensive Annual Maintenance charges (CMC) quoted for 6 years/ CMC period otherwise specified for that equipment after the warranty period shall be added to the bid price for evaluation and will be calculated after discounting the quoted price by a discounting factor of 10% per annum."

# 35. Additional Factors and Parameters for Evaluation and Ranking of Responsive Tenders

- 35.1 Further to GIT Clause 34 above, the purchaser's evaluation of a tender will include and take into account the following:
  - i) In the case of goods manufactured in India or goods of foreign origin already located in India, sales tax & other similar taxes and excise duty & other similar duties, Service Tax, Works Contract Tax etc which will be contractually payable (to the tenderer), on the goods if a contract is awarded on the tenderer; and
  - ii) in the case of goods of foreign origin offered from abroad, customs duty and other similar import duties/taxes, which will be contractually payable (to the tenderer) on the goods if the contract is awarded on the tenderer.
- 35.2 The purchaser's evaluation of tender will also take into account the additional factors, if any, incorporated in SIT in the manner and to the extent indicated therein.
- 35.3 Deleted

#### **36.** Tenderer's capability to perform the contract

- 36.1 The purchaser, through the above process of tender scrutiny and tender evaluation will determine to its satisfaction whether the tenderer, whose tender has been determined as the lowest evaluated responsive tender is eligible, qualified and capable in all respects to perform the contract satisfactorily. If, there is more than one schedule in the List of Requirements, then, such determination will be made separately for each schedule.
- 36.2 The above-mentioned determination will, interalia, take into account the tenderer's financial, technical and production capabilities for satisfying all the requirements of the purchaser as incorporated in the TE document. Such determination will be based upon scrutiny and examination of all relevant data and details submitted by the tenderer in its tender as well as such other allied information as deemed appropriate by the purchaser.

#### 37. Contacting the Purchaser

- 37.1 From the time of submission of tender to the time of awarding the contract, if a tenderer needs to contact the purchaser for any reason relating to this tender enquiry and / or its tender, it should do so only in writing.
- 37.2 In case a tenderer attempts to influence the purchaser in the purchaser's decision on scrutiny, comparison & evaluation of tenders and awarding the contract, the tender of the tenderer shall be liable for rejection in addition to appropriate administrative actions being taken against that tenderer, as deemed fit by the purchaser.

#### G. AWARD OF CONTRACT

#### 38. Purchaser's Right to accept any tender and to reject any or all tenders

38.1 The purchaser reserves the right to accept in part or in full any tender or reject any or more tender(s) without assigning any reason or to cancel the tendering process and reject all tenders at any time prior to award of contract, without incurring any liability, whatsoever to the affected tenderer or tenderers.

#### 39. Award Criteria

39.1 Subject to GIT clause 38 above, the contract will be awarded to the lowest evaluated responsive tenderer decided by the purchaser in terms of GIT Clause 36.

#### 40. Variation of Quantities at the Time of Award/ Currency of Contract

- 40.1 At the time of awarding the contract, the purchaser reserves the right to increase or decrease by up to twenty five (25) per cent, the quantity of goods and services mentioned in the schedule (s) in the "List of Requirements" (rounded of to next whole number) without any change in the unit price and other terms & conditions quoted by the tenderer.
- 40.2 If the quantity has not been increased at the time of the awarding the contract, the purchaser reserves the right to increase by up to twenty five (25) per cent, the quantity of goods and services mentioned in the contract (rounded of to next whole number) without any change in the unit price and other terms & conditions mentioned in the contract, during the currency of the contract.

#### 41. Notification of Award

HLL will forward the purchase proposal with recommendation along with proof of rates reasonability based on supply orders placed to the Vendors by other Institutions in this regard for final sanction of Competent Authority to Pt.B.D.Sharma UHS Rohtak for placement of Notification of Award. On receipt of approval/sanction along with equivalent funds from client, HLL will place Notification of Award on behalf of client.

- 41.1 Before expiry of the tender validity period, the purchaser will notify the successful tenderer(s) in writing, by registered / speed post or by fax/ telex/cable (to be confirmed by registered / speed post) that its tender for goods & services, which have been selected by the purchaser, has been accepted, also briefly indicating therein the essential details like description, specification and quantity of the goods & services and corresponding prices accepted. The successful tenderer must furnish to the purchaser the required performance security within thirty days from the date of dispatch of this notification, failing which the EMD will forfeited and the award will be cancelled. Relevant details about the performance security have been provided under GCC Clause 5 under Section IV.
- 41.2 The Notification of Award shall constitute the conclusion of the Contract.

#### 42. Issue of Contract

- 42.1 Promptly after notification of award, the Purchaser/Consignee will mail the contract form (as per Section XVI) duly completed and signed, in duplicate, to the successful tenderer by registered / speed post.
- 42.2 Within twenty one days from the date of the contract, the successful tenderer shall return the original copy of the contract, duly signed and dated, to the Purchaser/Consignee by registered / speed post.

42.3 The Purchaser/Consignee reserve the right to issue the Notification of Award consignee wise.

## 43. Non-receipt of Performance Security and Contract by the Purchaser/Consignee

43.1 Failure of the successful tenderer in providing performance security and / or returning contract copy duly signed in terms of GIT clauses 41 and 42 above shall make the tenderer liable for forfeiture of its EMD and, also, for further actions by the Purchaser/Consignee against it as per the clause 24 of GCC – Termination of default.

#### 44. Return of E M D

44.1 The earnest money of the successful tenderer and the unsuccessful tenderers will be returned to them without any interest, whatsoever, in terms of GIT Clause 19.6.

#### 45. Publication of Tender Result

45.1 The name and address of the successful tenderer(s) receiving the contract(s) will be mentioned in the notice board/bulletin/web site of the purchaser.

# **46.** Corrupt or Fraudulent Practices

- 46.1 It is required by all concerned namely the Consignee/Tenderers/Suppliers etc to observe the highest standard of ethics during the procurement and execution of such contracts. In pursuance of this policy, the Purchaser: -
  - (a) defines, for the purposes of this provision, the terms set forth below as follows:
    - (i) "corrupt practice" means the offering, giving, receiving or soliciting of any thing of value to influence the action of a public official in the procurement process or in contract execution; and
    - (ii) "fraudulent practice" means a misrepresentation of facts in order to influence a procurement process or the execution of a contract to the detriment of the Purchaser, and includes collusive practice among Tenderers (prior to or after Tender submission) designed to establish Tender prices at artificial non-competitive levels and to deprive the Purchaser of the benefits of free and open competition;
  - (b) will reject a proposal for award if it determines that the Tenderer recommended for award has engaged in corrupt or fraudulent practices in competing for the contract in question;
  - (c) will declare a firm ineligible, either indefinitely or for a stated period of time, to be awarded a contract by the purchaser if it at any time determines that the firm has engaged in corrupt or fraudulent practices in competing for, or in executing the contract.

# **SECTION - III**

# SPECIAL INSTRUCTIONS TO TENDERERS (SIT)

Sl. No.	<b>GIT Clause</b>	Topic	SIT Provision	Page No.
	No.			
A	1 to 7	Preamble	No Change	26
В	8 to 10	TE documents	No Change	26
С	11 to 21	Preparation of Tenders	No Change	26
D	22 to24	Submission of Tenders	No Change	26
Е	25	Tender Opening	No Change	26
F	26 to 37	Scrutiny and Evaluation of Tenders	No Change	26
G	38 to 45	Award of Contract	No Change	26

# SPECIAL INSTRUCTIONS TO TENDERERS (SIT)

The following Special Instructions to Tenderers will apply for this purchase. These special instructions will modify/substitute/supplement the corresponding General Instructions to Tenderers (GIT) incorporated in Section II. The corresponding GIT clause numbers have also been indicated in the text below:

In case of any conflict between the provision in the GIT and that in the SIT, the provision contained in the SIT shall prevail.

A	Preamble
	No Change
В	TE documents
	No Change
C	<b>Preparation of Tenders</b>
	No Change
D	<b>Submission of Tenders</b>
	No Change
${f E}$	<b>Tender Opening</b>
	No Change
$\mathbf{F}$	<b>Scrutiny and Evaluation of Tenders</b>
	No Change

**Award of Contract** 

No Change

 $\mathbf{G}$ 

# **SECTION - IV**

# GENERAL CONDITIONS OF CONTRACT (GCC) TABLE OF CLAUSES

Sl. No.	Topic	Page
1	Application	28
2	Use of contract documents and information	28
3	Patent Rights	28
4	Country of Origin	28
5	Performance Security	28
6	Technical Specifications and Standards	29
7	Packing and Marking	29
8	Inspection, Testing and Quality Control	30
9	Terms of Delivery	31
10	Transportation of Goods	31
11	Insurance	31
12	Spare parts	32
13	Incidental services	32
14	Distribution of Dispatch Documents for Clearance/Receipt of Goods	32
15	Warranty	33
16	Assignment	35
17	Sub Contracts	35
18	Modification of contract	35
19	Prices	35
20	Taxes and Duties	35
21	Terms and mode of Payment	35
22	Delivery	38
23	Liquidated Damages	39
24	Termination for default	39
25	Termination for insolvency	40
26	Force Majeure	40
27	Termination for convenience	40
28	Governing language	41
29	Notices	41
30	Resolution of disputes	41
31	Applicable Law	41
32	Withholding and Lien	41
33	General/Miscellaneous Clauses	41

# GENERAL CONDITIONS OF CONTRACT (GCC)

# 1. Application

1.1 The General Conditions of Contract incorporated in this section shall be applicable for this purchase to the extent the same are not superseded by the Special Conditions of Contract prescribed under Section V, List of requirements under Section VI and Technical Specification under Section VII of this document.

#### 2. Use of contract documents and information

- 2.1 The supplier shall not, without the purchaser's prior written consent, disclose the contract or any provision thereof including any specification, drawing, sample or any information furnished by or on behalf of the purchaser in connection therewith, to any person other than the person(s) employed by the supplier in the performance of the contract emanating from this TE document. Further, any such disclosure to any such employed person shall be made in confidence and only so far as necessary for the purposes of such performance for this contract.
- 2.2 Further, the supplier shall not, without the purchaser's prior written consent, make use of any document or information mentioned in GCC sub-clause 2.1 above except for the sole purpose of performing this contract.
- 2.3 Except the contract issued to the supplier, each and every other document mentioned in GCC sub-clause 2.1 above shall remain the property of the purchaser and, if advised by the purchaser, all copies of all such documents shall be returned to the purchaser on completion of the supplier's performance and obligations under this contract.

# 3. Patent Rights

3.1 The supplier shall, at all times, indemnify and keep indemnified the purchaser, free of cost, against all claims which may arise in respect of goods & services to be provided by the supplier under the contract for infringement of any intellectual property rights or any other right protected by patent, registration of designs or trademarks. In the event of any such claim in respect of alleged breach of patent, registered designs, trademarks etc. being made against the purchaser, the purchaser shall notify the supplier of the same and the supplier shall, at his own expenses take care of the same for settlement without any liability to the purchaser.

# 4. Country of Origin

- 4.1 All goods and services to be supplied and provided for the contract shall have the origin in India or in the countries with which the Government of India has trade relations.
- 4.2 The word "origin" incorporated in this clause means the place from where the goods are mined, cultivated, grown, manufactured, produced or processed or from where the services are arranged.
- 4.3 The country of origin may be specified in the Price Schedule

# 5. Performance Security

- 5.1 Within fifteen (15) days from date of the issue of notification of award by the Purchaser/Consignee, the supplier, shall furnish performance security to the Purchaser/Consignee for an amount equal to ten percent (10%) of the total value of the contract, valid up to sixty (60) days after the date of completion of all contractual obligations by the supplier, including the warranty obligations, initially valid for a period of minimum 30 months from the date of Notification of Award
- 5.2 The Performance security shall be denominated in Indian Rupees or in the currency of the contract as detailed below:

It shall be in any one of the forms namely Account Payee Demand Draft or Fixed Deposit Receipt drawn from any Scheduled bank in India or Bank Guarantee issued by a Scheduled bank in India, in the prescribed form as provided in section XV of this document in favour of the Purchaser/Consignee. The validity of the Fixed Deposit receipt or Bank Guarantee will be for a period up to sixty (60) days beyond Warranty Period.

- 5.3 In the event of any failure /default of the supplier with or without any quantifiable loss to the government including furnishing of consignee wise Bank Guarantee for CMC security as per Proforma in Section XV, the amount of the performance security is liable to be forfeited. The Administration Department may do the needful to cover any failure/default of the supplier with or without any quantifiable loss to the Government.
- 5.4 In the event of any amendment issued to the contract, the supplier shall, within fifteen (15) days of issue of the amendment, furnish the corresponding amendment to the Performance Security (as necessary), rendering the same valid in all respects in terms of the contract, as amended.
- 5.5 The supplier shall enter into Annual Comprehensive Maintenance Contract as per the 'Contract Form B' in Section XVI with respective consignees, 3 (three) months prior to the completion of Warranty Period. The CMC will commence from the date of expiry of the Warranty Period.
- 5.6 Subject to GCC sub clause 5.3 above, the Purchaser/Consignee will release the Performance Security without any interest to the supplier on completion of the supplier's all contractual obligations including the warranty obligations & after receipt of Consignee wise bank guarantee for CMC security in favour of Head of the Hospital/ Institute/ Medical College of the consignee as per the format in Section XV.

#### **6.** Technical Specifications and Standards

6.1 The Goods & Services to be provided by the supplier under this contract shall conform to the technical specifications and quality control parameters mentioned in 'Technical Specification' and 'Quality Control Requirements' under Sections VII and VIII of this document.

#### 7. Packing and Marking

- 7.1 The packing for the goods to be provided by the supplier should be strong and durable enough to withstand, without limitation, the entire journey during transit including transhipment (if any), rough handling, open storage etc. without any damage, deterioration etc. As and if necessary, the size, weights and volumes of the packing cases shall also take into consideration, the remoteness of the final destination of the goods and availability or otherwise of transport and handling facilities at all points during transit up to final destination as per the contract.
- 7.2 The quality of packing, the manner of marking within & outside the packages and provision of accompanying documentation shall strictly comply with the requirements as provided in Technical Specifications and Quality Control Requirements under Sections VII and VIII and in SCC under Section V. In case the packing requirements are amended due to issue of any amendment to the contract, the same shall also be taken care of by the supplier accordingly.
- 7.3 Packing instructions:

Unless otherwise mentioned in the Technical Specification and Quality Control Requirements under Sections VII and VIII and in SCC under Section V, the supplier shall make separate packages for each consignee (in case there is more than one consignee mentioned in the contract) and mark each package on three sides with the following with indelible paint of proper quality:

- a. contract number and date
- b. brief description of goods including quantity

- c. packing list reference number
- d. country of origin of goods
- e. consignee's name and full address and
- f. supplier's name and address

# 8. Inspection, Testing and Quality Control

- The purchaser and/or its nominated representative(s) will, without any extra cost to the 8.1 purchaser, inspect and/or test the ordered goods and the related services to confirm their conformity to the contract specifications and other quality control details incorporated in the contract. The purchaser shall inform the supplier in advance, in writing, the purchaser's programme for such inspection and, also the identity of the officials to be deputed for this purpose. If required, medical equipment for such inspections and testing preferably be brought at the cost of the vendor in the premises of Pt.B.D.Sharma University of Health Sciences Rohtak. If it is not feasible to bring the medical equipment for demonstration in UHS Rohtak then the said inspection/testing/demonstration should be arranged in National Capital Region of Delhi. The cost towards the transportation, boarding and lodging will be borne by the purchaser and/or its nominated representative(s) for the first visit. In case the goods are rejected in the first instance and the supplier requests for re-inspection, and if same is accepted by purchaser/consignee/PSA/PA, all subsequent inspections shall be at the cost of the supplier. The expense will be to and fro Economy Airfare, Local Conveyance, Boarding and Lodging of the inspection team for the inspection period."
- 8.2 The Technical Specification and Quality Control Requirements incorporated in the contract shall specify what inspections and tests are to be carried out and, also, where and how they are to be conducted. If such inspections and tests are conducted in the premises of the supplier or its subcontractor(s), all reasonable facilities and assistance, including access to relevant drawings, design details and production data, shall be furnished by the supplier to the purchaser's inspector at no charge to the purchaser.
- 8.3 If during such inspections and tests the contracted goods fail to conform to the required specifications and standards, the purchaser's inspector may reject them and the supplier shall either replace the rejected goods or make all alterations necessary to meet the specifications and standards, as required, free of cost to the purchaser and resubmit the same to the purchaser's inspector for conducting the inspections and tests again.
- 8.4 In case the contract stipulates pre-despatch inspection of the ordered goods at supplier's premises, the supplier shall put up the goods for such inspection to the purchaser's inspector well ahead of the contractual delivery period, so that the purchaser's inspector is able to complete the inspection within the contractual delivery period.
- 8.5 If the supplier tenders the goods to the purchaser's inspector for inspection at the last moment without providing reasonable time to the inspector for completing the inspection within the contractual delivery period, the inspector may carry out the inspection and complete the formality beyond the contractual delivery period at the risk and expense of the supplier. The fact that the goods have been inspected after the contractual delivery period will not have the effect of keeping the contract alive and this will be without any prejudice to the legal rights and remedies available to the purchaser under the terms & conditions of the contract.
- 8.6 The purchaser's/consignee's contractual right to inspect, test and, if necessary, reject the goods after the goods' arrival at the final destination shall have no bearing of the fact that the goods have previously been inspected and cleared by purchaser's inspector during pre-despatch inspection mentioned above.
  - "On rejection, the supplier shall remove such stores within 14 days of the date of intimation of such rejection from the consignee's premises. If such goods are not removed by the supplier within the period mentioned above, the purchaser/consignee may remove the rejected stores

and either return the same to the supplier at his risk and cost by such mode of transport as purchaser/consignee may decide or dispose of such goods at the suppliers risk to recover any expense incurred in connection with such disposals and also the cost of the rejected stores if already paid for."

- 8.7 Goods accepted by the purchaser/consignee and/or its inspector at initial inspection and in final inspection in terms of the contract shall in no way dilute purchaser's/consignee's right to reject the same later, if found deficient in terms of the warranty clause of the contract, as incorporated under GCC Clause 15.
- 8.8 Principal/ Foreign supplier shall also have the equipment inspected by recognised/ reputed agency like SGS, Lloyd, Bereau Veritas, TUV prior to despatch at the supplier's cost and furnish necessary certificate from the said agency in support of their claim.

#### 9. Terms of Delivery

9.1 Goods shall be delivered by the supplier in accordance with the terms of delivery and as per the delivery period specified in the schedule of requirement. Please note that the time shall be the essence of the contract.

# 10. Transportation of Goods

10.1 Instructions for transportation of imported goods offered from abroad:

The supplier shall not arrange part-shipments and/or transhipment without the express/prior written consent of the purchaser. The supplier is required under the contract to deliver the goods under CIP (Named port of destination) terms; the shipment shall be made by Indian flag vessel or by vessels belonging to the conference lines in which India is a member country through India's forwarding agents/coordinators. In case the forwarding agent/coordinators are unable to provide timely adequate space in Indian flag vessel or by vessels belonging to the conference lines, the supplier shall arrange shipment through any available vessel to adhere to the delivery schedule given in the contract.

In case of airlifting of imported goods offered from abroad, the same will be done only through the National Carrier i.e. Air India wherever applicable. In case the National Carrier is not available, any other airlines available for early delivery may be arranged.

10.2 Instructions for transportation of domestic goods including goods already imported by the supplier under its own arrangement:

In case no instruction is provided in this regard in the SCC, the supplier will arrange transportation of the ordered goods as per its own procedure.

#### 11. Insurance:

- 11.1 Unless otherwise instructed in the SCC, the supplier shall make arrangements for insuring the goods against loss or damage incidental to manufacture or acquisition, transportation, storage and delivery in the following manner:
  - in case of supply of domestic goods on Consignee site basis, the supplier shall be responsible till the entire stores contracted for arrival in good condition at destination. The transit risk in this respect shall be covered by the Supplier by getting the stores duly insured for an amount equal to 110% of the value of the goods from ware house to ware house (consignee site) on all risk basis. The insurance cover shall be obtained by the Supplier and should be valid till 3 months after the receipt of goods by the Consignee.

ii) in case of supply of the imported goods on CIP Named port of Destination Basis, the additional extended Insurance (local transportation and storage) would be borne by the Supplier from the port of entry to the consignee site for a period including 3 months beyond date of delivery for an amount equal to 110% of the overall expenditure to be incurred by the purchaser from ware house to ware house (consignee site) on all risk basis.

If the equipment is not commissioned and handed over to the consignee within 3 months, the insurance will have to be extended by the supplier at their cost till the successful installation, testing, commissioning and handing over of the goods to the consignee. In case the delay in the installation and commissioning is due to handing over of the site to the supplier by the consignee, such extensions of the insurance will still be done by the supplier, but the insurance extension charges at actuals will be reimbursed.

# 12. Spare parts

- 12.1 If specified in the List of Requirements and in the resultant contract, the supplier shall supply/provide any or all of the following materials, information etc. pertaining to spare parts manufactured and/or supplied by the supplier:
  - a) The spare parts as selected by the Purchaser/Consignee to be purchased from the supplier, subject to the condition that such purchase of the spare parts shall not relieve the supplier of any contractual obligation including warranty obligations; and
  - b) In case the production of the spare parts is discontinued:
    - i) Sufficient advance notice to the Purchaser/Consignee before such discontinuation to provide adequate time to the purchaser to purchase the required spare parts etc., and
    - ii) Immediately following such discontinuation, providing the Purchaser/Consignee, free of cost, the designs, drawings, layouts and specifications of the spare parts, as and if requested by the Purchaser/Consignee.
- 12.2 Supplier shall carry sufficient inventories to assure ex-stock supply of consumables and spares for the goods so that the same are used during warranty and CMC period.

#### 13. Incidental services

- 13.1 Subject to the stipulation, if any, in the SCC (Section V), List of Requirements (Section VI) and the Technical Specification (Section VII), the supplier shall be required to perform the following services.
  - i) Installation & commissioning, Supervision and Demonstration of the goods
  - ii) Providing required jigs and tools for assembly, minor civil works required for the completion of the installation.
  - iii) Training of Consignee's Doctors, Staff, operators etc. for operating and maintaining the goods
  - iv) Supplying required number of operation & maintenance manual for the goods

#### 14. Distribution of Dispatch Documents for Clearance/Receipt of Goods

The supplier shall send all the relevant despatch documents well in time to the Purchaser/Consignee to enable the Purchaser/Consignee clear or receive (as the case may be) the goods in terms of the contract.

Unless otherwise specified in the SCC, the usual documents involved and the drill to be followed in general for this purpose are as follows.

A) For Domestic Goods, including goods already imported by the supplier under its own arrangement

Within 24 hours of despatch, the supplier shall notify the purchaser, consignee, and others concerned if mentioned in the contract, the complete details of despatch and also supply the following documents to them by registered post / speed post / courier (or as instructed in the contract):

- (i) Four copies of supplier's invoice showing contract number, goods description, quantity, unit price and total amount;
- (ii) Two copies of packing list identifying contents of each package;
- (iii) Inspection certificate issued by the nominated Inspection agency, if any.
- (iv) Certificate of origin (in case of imported goods);
- (v) Insurance Certificate as per GCC Clause 11.
- (vi) Manufacturers/Supplier's warranty certificate & In-house inspection certificate.

# B) For goods imported from abroad

Within 24 hours of despatch, the supplier shall notify the purchaser, consignee, and others concerned if mentioned in the contract, the complete details of despatch and also supply the following documents to them by registered post / speed post (or as instructed in the contract). Any delay or demurrage occurred during the customs clearance on account of the non-availability of technical support/ clarifications /documents from the supplier shall be borne by the supplier:

- (i) Four copies of supplier's invoice showing contract number, goods description, quantity, unit price and total amount;
- (ii) Original and four copies of the negotiable clean, on-board Bill of Lading/Airway bill, marked freight pre paid and four copies of non-negotiable Bill of Lading/Airway bill;
- (iii) Four Copies of packing list identifying contents of each package;
- (iv) Insurance Certificate as per GCC Clause 11.
- (v) Manufacturer's/Supplier's warranty certificate;
- (vi) Inspection Certificate for the despatched equipments issued by recognized/ reputed agency like SGS, Lloyd, BEAUREU VERITAS, TUV prior to despatch
- (vii) Manufacturer's own factory inspection report;
- (viii) Certificate of origin
- (ix) Port of Loading;
- (x) Port of Discharge and
- (xi) Expected date of arrival.

#### 15. Warranty

15.1 The supplier warrants comprehensively that the goods supplied under the contract is new, unused and incorporate all recent improvements in design and materials unless prescribed otherwise by the purchaser in the contract. The supplier further warrants that the goods supplied under the contract shall have no defect arising from design, materials, manufacturing or workmanship or from any act or omission of the supplier that may develop under normal use of the supplied goods under the conditions prevailing in India in Pt.B.D.Sharma UHS Rohtak and PGIMS Rohtak.

- 15.2 The **warranty** shall remain valid for the period as mentioned in the list of requirement/ General Technical specification, after the goods or any portion thereof as the case may be, have been delivered, installed and commissioned at the final destination.
  - a. No conditional warranty will be acceptable.
  - b. Warranty as well as Comprehensive Maintenance contract will be inclusive of all accessories and Turnkey work and it will also cover the following wherever applicable:-
    - Any kind of motor.
    - Plastic & Glass Parts against any manufacturing defects.
    - All kind of sensors.
    - All kind of coils, probes and transducers.
    - Printers and imagers including laser and thermal printers with all parts.
    - UPS including the replacement of batteries.
    - Air-conditioners
  - c. Replacement and repair will be under taken for the defective goods.
  - d. Proper marking has to be made for all spares for identification like printing of installation and repair dates.
- 15.3 In case of any claim arising out of this warranty, the Purchaser/Consignee shall promptly notify the same in writing to the supplier. The period of the warranty will be as per G.C.C clause number 15.2 above irrespective of any other period mentioned elsewhere in the bidding documents.
- 15.4 Upon receipt of such notice, the supplier shall, within 8 hours on a 24(hrs) X 7 (days) X 365 (days) basis respond to take action to repair or replace the defective goods or parts thereof, free of cost, at the ultimate destination. The supplier shall take over the replaced parts/goods after providing their replacements and no claim, whatsoever shall lie on the purchaser for such replaced parts/goods thereafter. The penalty clause for non rectification will be applicable as per tender conditions
- 15.5 In the event of any rectification of a defect or replacement of any defective goods during the warranty period, the warranty for the rectified/replaced goods shall be extended till the completion of the original warranty period of the main equipment.
- 15.6 If the supplier, having been notified, fails to respond to take action to repair or replace the defect(s) within 8 hours on a 24(hrs) X 7 (days) X 365 (days) basis, the purchaser may proceed to take such remedial action(s) as deemed fit by the purchaser, at the risk and expense of the supplier and without prejudice to other contractual rights and remedies, which the purchaser may have against the supplier.
- During Warranty period, the supplier is required to visit at each consignee's site at least once in 6 months commencing from the date of the installation for preventive maintenance of the goods
- 15.8 The Purchaser/Consignee reserve the rights to enter into Annual Comprehensive Maintenance Contract between Consignee and the Supplier for the period as mentioned in Section VII, Technical Specifications after the completion of warranty period.
- 15.9 The supplier along with its Indian Agent and the CMC provider shall ensure continued supply of the spare parts for the machines and equipments supplied by them to the purchaser for 10 years from the date of installation and handing over.
- 15.10 The Supplier along with its Indian Agent and the CMC Provider shall always accord most favoured client status to the Purchaser vis-à-vis its other Clients/Purchasers of its equipments/machines/goods etc. and shall always give the most competitive price for its machines/equipments supplied to the Purchaser/Consignee.

#### 16. Assignment

16.1 The Supplier shall not assign, either in whole or in part, its contractual duties, responsibilities and obligations to perform the contract, except with the Purchaser's prior written permission.

#### 17. Sub Contracts

- 17.1 The Supplier shall notify the Purchaser in writing of all sub contracts awarded under the contract if not already specified in its tender. Such notification, in its original tender or later, shall not relieve the Supplier from any of its liability or obligation under the terms and conditions of the contract.
- 17.2 Sub contract shall be only for bought out items and sub-assemblies.
- 17.3 Sub contracts shall also comply with the provisions of GCC Clause 4 ("Country of Origin").

#### 18. Modification of contract

- 18.1 If necessary, the purchaser may, by a written order given to the supplier at any time during the currency of the contract, amend the contract by making alterations and modifications within the general scope of contract in any one or more of the following:
  - a) Specifications, drawings, designs etc. where goods to be supplied under the contract are to be specially manufactured for the purchaser,
  - b) Mode of packing,
  - c) Incidental services to be provided by the supplier
  - d) Mode of despatch,
  - e) Place of delivery, and
  - f) Any other area(s) of the contract, as felt necessary by the purchaser depending on the merits of the case.
- 18.2 In the event of any such modification/alteration causing increase or decrease in the cost of goods and services to be supplied and provided, or in the time required by the supplier to perform any obligation under the contract, an equitable adjustment shall be made in the contract price and/or contract delivery schedule, as the case may be, and the contract amended accordingly. If the supplier doesn't agree to the adjustment made by the Purchaser/Consignee, the supplier shall convey its views to the Purchaser/Consignee within twenty-one days from the date of the supplier's receipt of the Purchaser's/Consignee's amendment / modification of the contract.

#### 19. Prices

19.1 Prices to be charged by the supplier for supply of goods and provision of services in terms of the contract shall not vary from the corresponding prices quoted by the supplier in its tender and incorporated in the contract except for any price adjustment authorised in the SCC.

# 20. Taxes and Duties

- 20.1 Supplier shall be entirely responsible for all taxes, duties, fees, levies etc. incurred until delivery of the contracted goods to the purchaser.
- 20.2 Further instruction, if any, shall be as provided in the SCC.

# 21. Terms and Mode of Payment

#### 21.1 Payment Terms

Payment shall be made subject to recoveries, if any, by way of liquidated damages or any other charges as per terms & conditions of contract in the following manner.

#### A) Payment for Domestic Goods Or Foreign Origin Located Within India.

Payment shall be made in Indian Rupees as specified in the contract in the following manner:

# a) On delivery:

75% payment of the contract price shall be paid on receipt of goods in good condition and upon the submission of the following documents:

- (i) Four copies of supplier's invoice showing contract number, goods description, quantity, unit price and total amount;
- (ii) Consignee Receipt Certificate as per Section XVII in original issued by the authorized representative of the consignee;
- (iii) Two copies of packing list identifying contents of each package;
- (iv) Inspection certificate issued by the nominated Inspection agency, if any.
- (v) Insurance Certificate as per GCC Clause 11 and documents also to be submitted for payment of LC confirming that dispatch documents has already been sent to all concerned as per the contract within 24 hours;
- (vi) Certificate of origin.

#### b) On Acceptance:

Balance 25% payment would be made against 'Final Acceptance Certificate' as per Section XVIII of goods to be issued by the consignees subject to recoveries, if any, either on account of non-rectification of defects/deficiencies not attended by the Supplier or otherwise. FAC need to be issued by the designated consignee after installation, commissioning, testing and one to two weeks of successful trial run of the equipment.

# **B) Payment for Imported Goods:**

Payment for foreign currency portion shall be made in the currency as specified in the contract in the following manner:

#### a) On Shipment:

Seventy Five (75)% of the net CIP price (CIP price less Indian Agency commission) of the goods shipped shall be paid through irrevocable, non-transferable Letter of Credit (LC) opened in favour of the supplier in a bank in his country and upon submission of documents specified hereunder:

- (i) Four copies of supplier's invoice showing contract number, goods description, quantity, unit price and total amount;
- (ii) Original and four copies of the negotiable clean, on-board Bill of Lading/Airway bill, marked freight pre paid and four copies of non-negotiable Bill of Lading/Airway bill:
- (iii) Four Copies of packing list identifying contents of each package;
- (iv) Insurance Certificate as per GCC Clause 11 and documents also to be submitted for payment of LC confirming that dispatch documents has already been sent to all concerned as per the contract within 24 hours;
- (v) Manufacturer's/Supplier's warranty certificate;
- (vi) Inspection certificate issued by the nominated inspection agency, if applicable as per contract;
- (vii) Manufacturer's own factory inspection report and
- (viii) Certificate of origin by the chamber of commerce of the concerned country;
- (ix) Inspection Certificate for the despatched equipments issued by recognized/reputed agency like SGS, Lloyd, BEAURU VARITUS and TUV prior to despatch.

#### b) On Acceptance:

Balance payment of 25% of net CIP price of goods would be made against 'Final Acceptance Certificate' as per Section XVIII to be issued by the consignees through irrevocable, non-transferable Letter of Credit (LC) opened in favour of the Foreign Principal in a bank in his country, subject to recoveries, if any. FAC need to be issued by the designated consignee after installation, commissioning, testing and one to two weeks of successful trail run of the equipment.

# c) Payment of Indigenous Goods:

Payment of indigenous goods will be paid as per the applicable payment terms i.e. 75% on delivery and 25% on acceptance. Delivery of the indigenous goods should be in line with the imported equipment.

d) Payment of Incidental Costs till consignee site & Incidental Services (including Installation & Commissioning, Supervision, Demonstration and Training) will be paid in Indian Rupees to the Indian Agent on proof of final installation, commission and acceptance of equipment by the consignee.

# e) Payment of Indian Agency Commission:

Indian Agency commission will be paid to the manufacturer's agent in the local currency for an amount in Indian rupees indicated in the relevant Price Schedule (as per prevailing rate of exchange ruling on the date of Contract) and shall not be subject to further escalation / exchange variation.

# C) Payment of Turnkey, if any:

Turnkey payment will be made as indicated in the relevant Price Schedule (as per prevailing rate of exchange ruling on the date of Contract) and shall not be subject to further escalation / exchange variation.

# D) Payment for Annual Comprehensive Maintenance Contract Charges:

The consignee will enter into CMC with the supplier at the rates as stipulated in the contract. The payment of CMC will be made on six monthly basis after satisfactory completion of said period, duly certified by the consignee on receipt of bank guarantee for an amount equivalent to 2.5% of the cost of the equipment as per contract in the prescribed format given in Section XV valid till 2 months after expiry of entire CMC period.

- 21.2 The supplier shall not claim any interest on payments under the contract.
- 21.3 Where there is a statutory requirement for tax deduction at source, such deduction towards income tax and other tax as applicable will be made from the bills payable to the Supplier at rates as notified from time to time.
- 21.4 Irrevocable & non transferable LC shall be opened by the Purchaser. However, if the supplier requests specifically to open confirmed LC, the extra charges would be borne by the supplier. If LC is required to be extended and/or amended for reasons not attributable to the purchaser/consignee, the charges thereof shall be borne by the supplier.
- 21.5 The payment shall be made in the currency / currencies authorised in the contract.
- 21.6 The supplier shall send its claim for payment in writing, when contractually due, along with relevant documents etc., duly signed with date, to respective consignees.
- 21.7 While claiming payment, the supplier is also to certify in the bill that the payment being claimed is strictly in terms of the contract and all the obligations on the part of the supplier for claiming that payment has been fulfilled as required under the contract.

- While claiming reimbursement of duties, taxes etc. (like sales tax, excise duty, custom duty) from the Purchaser/Consignee, as and if permitted under the contract, the supplier shall also certify that, in case it gets any refund out of such taxes and duties from the concerned authorities at a later date, it (the supplier) shall refund to the Purchaser/Consignee forthwith.
- 21.9 In case where the supplier is not in a position to submit its bill for the balance payment for want of receipted copies of Inspection Note from the consignee and the consignee has not complained about the non-receipt, shortage, or defects in the supplies made, balance amount will be paid by the paying authority without consignee's receipt certificate after three months from the date of the preceding part payment for the goods in question, subject to the following conditions:
  - (a) The supplier will make good any defect or deficiency that the consignee (s) may report within six months from the date of despatch of goods.
  - (b) Delay in supplies, if any, has been regularized.
  - (c) The contract price where it is subject to variation has been finalized.
  - (d) The supplier furnishes the following undertakings:

"I/We,	certify that I/We have not received back the Inspection Note duly receipted by the
consignee	or any communication from the purchaser or the consignee about non-receipt, shortage or
defects in	the goods supplied. I/We agree to make good any defect or deficiency that the
consignee	may report within three months from the date of receipt of this balance payment.

# 22. Delivery

- 22.1 The supplier shall deliver the goods and perform the services under the contract within the time schedule specified by the Purchaser/Consignee in the List of Requirements and as incorporated in the contract. The time for and the date of delivery of the goods stipulated in the schedule shall be deemed to be of the essence of the contract and the delivery must be completed not later than the date (s) as specified in the contract.
- 22.2 Subject to the provision under GCC clause 26, any unexcused delay by the supplier in maintaining its contractual obligations towards delivery of goods and performance of services shall render the supplier liable to any or all of the following sanctions:
  - (i) imposition of liquidated damages,
  - (ii) forfeiture of its performance security and
  - (iii) termination of the contract for default.
- 22.3 If at any time during the currency of the contract, the supplier encounters conditions hindering timely delivery of the goods and performance of services, the supplier shall promptly inform the Purchaser/Consignee in writing about the same and its likely duration and make a request to the Purchaser/Consignee for extension of the delivery schedule accordingly. On receiving the supplier's communication, the Purchaser/Consignee shall examine the situation as soon as possible and, at its discretion, may agree to extend the delivery schedule, with or without liquidated damages for completion of supplier's contractual obligations by issuing an amendment to the contract.
- 22.4 When the period of delivery is extended due to unexcused delay by the supplier, the amendment letter extending the delivery period shall, interalia contain the following conditions:
  - (a) The Purchaser/Consignee shall recover from the supplier, under the provisions of the clause 23 of the General Conditions of Contract, liquidated damages on the goods and services, which the Supplier has failed to deliver within the delivery period stipulated in the contract.

- (b) That no increase in price on account of any ground, whatsoever, including any stipulation in the contract for increase in price on any other ground and, also including statutory increase in or fresh imposition of customs duty, excise duty, sales tax/ VAT, Service Tax and Works Contract Tax or on account of any other tax or duty which may be levied in respect of the goods and services specified in the contract, which takes place after the date of delivery stipulated in the contract shall be admissible on such of the said goods and services as are delivered and performed after the date of the delivery stipulated in the contract.
- (c) But nevertheless, the Purchaser/Consignee shall be entitled to the benefit of any decrease in price on account of reduction in or remission of customs duty, excise duty, sales tax/VAT, Service Tax and Works Contract Tax or any other duty or tax or levy or on account of any other grounds, which takes place after the expiry of the date of delivery stipulated in the contract.
- 22.5 The supplier shall not dispatch the goods after expiry of the delivery period. The supplier is required to apply to the Purchaser/Consignee for extension of delivery period and obtain the same before despatch. In case the supplier dispatches the goods without obtaining an extension, it would be doing so at its own risk and no claim for payment for such supply and / or any other expense related to such supply shall lie against the purchaser.
- 22.6 Passing of Property:
- 22.6.1 The property in the goods shall not pass to the purchaser unless and until the goods have been delivered to the consignee in accordance with the conditions of the contract.
- 22.6.2 Where there is a contract for sale of specific goods and the supplier is bound to do something to the goods for the purpose of putting them into a deliverable state the property does not pass until such thing is done.
- 22.6.3 Unless otherwise agreed, the goods remain at the supplier's risk until the property therein is transferred to the purchaser.

### 23. Liquidated damages

23.1 Subject to GCC clause 26, if the supplier fails to deliver or install /commission any or all of the goods or fails to perform the services within the time frame(s) incorporated in the contract, the Purchaser/Consignee shall, without prejudice to other rights and remedies available to the Purchaser/Consignee under the contract, deduct from the contract price, as liquidated damages, a sum equivalent to 0.5% per week of delay or part thereof on delayed supply of goods, installation, commissioning and/or services until actual delivery or performance subject to a maximum of 10% of the contract price. Once the maximum is reached Purchaser/Consignee may consider termination of the contract as per GCC 24.

During the above-mentioned delayed period of supply and / or performance, the conditions incorporated under GCC sub-clause 22.4 above shall also apply.

#### 24. Termination for default

24.1 The Purchaser/Consignee, without prejudice to any other contractual rights and remedies available to it (the Purchaser/Consignee), may, by written notice of default sent to the supplier, terminate the contract in whole or in part, if the supplier fails to deliver any or all of the goods or fails to perform any other contractual obligation(s) within the time period specified in the contract, or within any extension thereof granted by the Purchaser/Consignee pursuant to GCC sub-clauses 22.3 and 22.4.

- In the event of the Purchaser/Consignee terminates the contract in whole or in part, pursuant to GCC sub-clause 24.1 above, the Purchaser/Consignee may procure goods and/or services similar to those cancelled, with such terms and conditions and in such manner as it deems fit and the supplier shall be liable to the Purchaser/Consignee for the extra expenditure, if any, incurred by the Purchaser/Consignee for arranging such procurement.
- 24.3 Unless otherwise instructed by the Purchaser/Consignee, the supplier shall continue to perform the contract to the extent not terminated.

# 25. Termination for insolvency

25.1 If the supplier becomes bankrupt or otherwise insolvent, the purchaser reserves the right to terminate the contract at any time, by serving written notice to the supplier without any compensation, whatsoever, to the supplier, subject to further condition that such termination will not prejudice or affect the rights and remedies which have accrued and / or will accrue thereafter to the Purchaser/Consignee.

# 26. Force Majeure

- 26.1 Notwithstanding the provisions contained in GCC clauses 22, 23 and 24, the supplier shall not be liable for imposition of any such sanction so long the delay and/or failure of the supplier in fulfilling its obligations under the contract is the result of an event of Force Majeure.
- 26.2 For purposes of this clause, Force Majeure means an event beyond the control of the supplier and not involving the supplier's fault or negligence and which is not foreseeable and not brought about at the instance of, the party claiming to be affected by such event and which has caused the non performance or delay in performance. Such events may include, but are not restricted to, wars or revolutions, hostility, acts of public enemy, civil commotion, sabotage, fires, floods, explosions, epidemics, quarantine restrictions, strikes excluding by its employees, lockouts excluding by its management, and freight embargoes.
- 26.3 If a Force Majeure situation arises, the supplier shall promptly notify the Purchaser/Consignee in writing of such conditions and the cause thereof within twenty one days of occurrence of such event. Unless otherwise directed by the Purchaser/Consignee in writing, the supplier shall continue to perform its obligations under the contract as far as reasonably practical, and shall seek all reasonable alternative means for performance not prevented by the Force Majeure event.
- 26.4 If the performance in whole or in part or any obligation under this contract is prevented or delayed by any reason of Force Majeure for a period exceeding sixty days, either party may at its option terminate the contract without any financial repercussion on either side.
- 26.5 In case due to a Force Majeure event the Purchaser/Consignee is unable to fulfil its contractual commitment and responsibility, the Purchaser/Consignee will notify the supplier accordingly and subsequent actions taken on similar lines described in above sub-paragraphs.

#### 27. Termination for convenience

- 27.1 The Purchaser/Consignee reserves the right to terminate the contract, in whole or in part for its (Purchaser's/Consignee 's) convenience, by serving written notice on the supplier at any time during the currency of the contract. The notice shall specify that the termination is for the convenience of the Purchaser/Consignee. The notice shall also indicate interalia, the extent to which the supplier's performance under the contract is terminated, and the date with effect from which such termination will become effective.
- 27.2 The goods and services which are complete and ready in terms of the contract for delivery and performance within thirty days after the supplier's receipt of the notice of termination shall be accepted by the Purchaser/Consignee following the contract terms, conditions and prices. For the remaining goods and services, the Purchaser/Consignee may decide:

- a) To get any portion of the balance completed and delivered at the contract terms, conditions and prices; and / or
- b) To cancel the remaining portion of the goods and services and compensate the supplier by paying an agreed amount for the cost incurred by the supplier towards the remaining portion of the goods and services.

# 28. Governing language

28.1 The contract shall be written in English language following the provision as contained in GIT clause 4. All correspondence and other documents pertaining to the contract, which the parties exchange, shall also be written accordingly in that language.

#### 29. Notices

- 29.1 Notice, if any, relating to the contract given by one party to the other, shall be sent in writing or by cable or telex or facsimile and confirmed in writing. The procedure will also provide the sender of the notice, the proof of receipt of the notice by the receiver. The addresses of the parties for exchanging such notices will be the addresses as incorporated in the contract.
- 29.2 The effective date of a notice shall be either the date when delivered to the recipient or the effective date specifically mentioned in the notice, whichever is later.

# 30. Resolution of disputes

- 30.1 If dispute or difference of any kind shall arise between the Purchaser/Consignee and the supplier in connection with or relating to the contract, the parties shall make every effort to resolve the same amicably by mutual consultations.
- Any dispute which cannot be settled amicably between the parties by mutual consultations shall be referred for arbitration in accordance with the Arbitration and Conciliation Act, 1996.
- 30.3 Venue of Arbitration: The venue of arbitration shall be New Delhi, India and the language of arbitration shall be English.
- 30.4 The courts at Delhi shall have the exclusive jurisdiction to decide upon disputes arising here from of the court will be New Delhi, India

# 31. Applicable Law

The contract shall be governed by and interpreted in accordance with the laws of India for the time being in force.

# 32 Withholding and Lien in respect of sums claimed

Whenever any claim for payment arises under the contract against the supplier the purchaser shall be entitled to withhold and also have a lien to retain such sum from the security deposit or sum of money arising out of under any other contract made by the supplier with the purchaser, pending finalization or adjudication of any such claim.

It is an agreed term of the contract that the sum of money so withheld or retained under the lien referred to above ,by the purchaser, will be kept withheld or retained till the claim arising about of or under the contract is determined by the Arbitrator or by the competent court as the case may be ,and the supplier will have no claim for interest or damages whatsoever on any account in respect of such withholding or retention.

#### 33. General/ Miscellaneous Clauses

33.1 Nothing contained in this Contract shall be constructed as establishing or creating between the parties, i.e. the Supplier/its Indian Agent/CMC Provider on the one side and the Purchaser on the other side, a relationship of master and servant or principal and agent.

- Any failure on the part of any Party to exercise right or power under this Contract shall not operate as waiver thereof.
- 33.3 The Supplier shall notify the Purchaser/Consignee /the Government of India of any material change would impact on performance of its obligations under this Contract.
- 33.4 Each member/constituent of the Supplier/its Indian Agent/CMC Provider, in case of consortium shall be **jointly and severally liable** to and responsible for all obligations towards the Purchaser Pt.B.D.Sharma UHS Rohtak and Pt.B.D.Sharma PGIMS Rohtak/Consignee/Government for performance of contract/services including that of its Associates/Sub Contractors under the Contract.
- 33.5 The Supplier/its Indian Agent/CMC Provider shall at all times, indemnify and keep indemnified the Purchaser/Government of India against all claims/damages etc. for any infringement of any Intellectual Property Rights (IPR) while providing its services under CMC or the Contract.
- 33.6 The Supplier/its Agent/CMC Provider shall, at all times, indemnify and keep indemnified the Purchaser/Consignee/Government of India against any claims in respect of any damages or compensation payable in consequences of any accident or injury sustained or suffered by its employees or agents or by any other third party resulting from or by any action, omission or operation conducted by or on behalf of the supplier/its associate/affiliate etc.
- 33.7 All claims regarding indemnity shall survive the termination or expiry of the contract.

# SECTION - V

# SPECIAL CONDITIONS OF CONTRACT (SCC)

The following Special Conditions of Contract (SCC) will apply for this purchase. The corresponding clauses of General Conditions of Contract (GCC) relating to the SCC stipulations have also been incorporated below.

These Special Conditions will modify/substitute/supplement the corresponding (GCC) clauses. Whenever there is any conflict between the provision in the GCC and that in the SCC, the provision contained in the SCC shall prevail.

The period of warranty and CMC will be as mentioned in the list of requirement as per section VI of the tender enquiry.

# **SECTION - VI**

# LIST OF REQUIREMENTS

# Part I: List of items with quantities, warranty & CMC period.

Sr. no	Name of equipment	Name of Department	Qty.	Warranty Period (In years)	CMC Period (In years)
1	Hemodialysis machine	Anesthesia (1) Medicine+CCU (1) Pulmonary critical care (1) Medicine –II (5) Nephrology (5)	13	2	6
2	Digital Controlled Fully Automatic Electrophoresis System with inbuilt Power Pack for Haemoglobin, Serum Protein Electrophoresis And Immuno Fixation	Pathology	1	2	6
3	High Speed Drill	Neurosurgery (1) Surgery & surgical oncology (1)	2	2	6
4	Colour Doppler Echocardiography System with Advanced 2D Facility	Medicine + CCU	1	2	6
5	Cerebral Function monitor	Paediatric medicine	4	2	6
6	Optical coherence Tomography (Imported)	RIO	1	2	6
7	Pleura videoscope	Chest & Respiratory medicine (1) Pulmonary & critical care (1)	2	2	6
8	Endoscopy Teaching models/ simulators for Endoscopy teaching	Chest & Respiratory medicine	1	2	6
9	Fibroscan Machine with Standard Probe	Gasteroenterology	1	2	6
10	C-Arm Image Intensifier	Orthopaedics	2	2	6
11	Pneumatic duct system	OPD	1	2	6
12	Ultrasonic Aspirator	Neurosurgery OT	1	2	6
13	Whole body multi slice (16 slice) Spiral CT Scanner	Radiology	1	2	6
14	High end colour doppler	Radiology	1	2	6
15	Radiofrequency Ablation System for Treatment of Varicose Vein	Surgery & Surgical Oncology	1	2	6
16	Scanning Laser Photocoagulator (Imported)	R.I.O	1	2	6
17	Complete Stress Test System	Medicine - III	1	2	6
18	Mid - Range Whole Body Colour Doppler	Radiodiagnosis	3	2	6
19	Supply, Installation, Testing and Commissioning of Additional Points of Medical Gas Pipeline System	Gas Manifold Room	1	2	6

Sr. no	Name of equipment	Name of Department	Qty.	Warranty Period (In years)	CMC Period (In years)
20	Anaesthesia Machine (Work Station High End)	Mother & Child Hospital	3	2	6
21	Portable Colour Doppler- cum-Echo	Pulmonary & Critical Care Medicine - II	2	2	6
22	500 mA High Frequency X-Ray Unit	Radiodiagnosis	2	2	6
23	100 mA High Frequency Portable X-Ray Unit	Radiodiagnosis	4	2	6
24	Non-Invasive Ventilators	Medicine + CCU (6) Pulmonary critical care (6) PICU (2) Plastic Surgery (3) Chest & Respiratory Medicine (6)	23	2	6
25	Portable Colour Doppler Echocardiography System	Medicine + CCU	1	2	6

# Part II: Required Delivery Schedule:

#### a) For Indigenous goods or for imported goods if supplied from India:

75 days from date of Notification of Award to delivery at consignee site. The date of delivery will be the date of delivery at consignee site. Tenderers may quote earliest delivery period.

Installation and commissioning shall be done within 45 days of receipt of the stores/ goods at site or within 45 days of handing over the site for installation, whichever is later.

# b) For Imported goods directly from foreign:

90 days from the date of opening of L/C. The date of delivery will be the date of Bill of Lading/Airway bill. (Tenderers may quote the earliest delivery period).

Installation and commissioning shall be done within 45 days of receipt of the stores/ goods at site or within 45 days of handing over the site for installation, whichever is later.

For delayed delivery and/ or installation and commissioning liquidated damages will get applied as per GCC clause 23.

# Part III: Scope of Incidental Services:

Installation & Commissioning, Supervision, Demonstration, Trial run and Training etc. as specified in GCC Clause 13

#### Part IV:

Turnkey (if any) as per details in Technical Specification.

# Part V:

Warranty period as per details in general technical specification and as specified in Part I above. Warranty period will start from the date of installation, commissioning and acceptance or after 6 (six) months from the date of last shipment/dispatch, whichever is earlier.

Comprehensive Maintenance Contract (CMC) as per details in Technical Specification as specified in part I above.

#### Part VI:

Required Terms of Delivery and Destination.

# a) For Indigenous goods or for imported goods if supplied from India:

At Consignee Site.

# b) For Imported goods directly from abroad:

The foreign tenderers are required to quote their rates on CIP Named Port of Destination Basis giving breakup of the price as per the Proforma prescribed in the Price Schedule. Purchaser will place the order on CIP Named Port of Destination basis.

The shipping arrangements shall be made in accordance with the instruction of Ministry of Shipping & Transport, New Delhi, India as detailed in Annexure 1 at Section XIX.

Insurance (local transportation and storage) would be extended and borne by the Supplier from ware house to the consignee site for a period including 3 months beyond date of delivery.

Destination/Consignee details are given in Section XXI

# **Section – VII Technical Specifications**

# Item sl. no. 1

# CIFICATIONS OF HEMODIALOYSIS MACHINE: ( Revided)

- 1. Machine should have facility for Acetate, Bicarbonate dialysis.
- 2. Should have color TFT touch screen display.
- 3. Should have Na and UF profiling (with Individual Programmable Profiling).
- 4. Should have Heparin Profiling.
- Hepparin pump with syringe facility upto 30 ml with pump flow rate from 1-10 ml/hr (0.1 ml increments).
- Should have variable dialysate flow 300-800 ml/mt.
- 7. Ultra filtration 0.1 to 3 Litres/hr.
- 8. Pressure monitor-arterial, venous.
- 9 Audio visual alarms on limit violation of conductivity, blood leak, air leak, transmembrane pressure alarms, Dialysis temperature alarm, dialysis can empty alarm, end of disinfection alarm, bypass alarm and blood pump stop alarm.
- 10. Blood pump rate from 50-600 ml/min adapatable to all standard A-V blood lines.
- 11. Disinfection Citric/Chemical and thermal with both short and long disinfection program.
- Can be linked to patient data management system and should be upgradable to future development.
- Battery back up for at least 30 min. to run complete machine with heater supply preferably Online UPS.
- 14. Warranty: 5 years.
- 15. CMC: 5 years after warranty period.
- 16. Option: Automatic Blood Pressure Stabilization.
- 17. Option: Online Kt/V measurement.
- 18. Option: Heat Exchanger
- 19. Option: Online NIBP/ ABPM with graphic and tabulated trends should be available.
- 20. Option: Inbuilt Dialyser inlet pressure monitoring.

NOTE: Specifications are generalized in nature

Sr.Professor & Unit Head Medicine-II

Associate Professor & Head Nephrology

Amit Kumar Assistant Professor Medicine

# <u>Digital Controlled Fully Automatic Electrophoresis System with inbuilt Power Pack</u> for Haemoglobin, Serum Protein Electrophoresis and Immuno Fixation

### **ELECTROPHORESIS:**

Microprocessor controlled fully automatic walkaway/automated electrophoresis system with computerized printout for quantification of different types of haemoglobin serum proteins, Immunofixation/Immunotyping on whole blood and serum.

The unit should be equipped with all essentials and accessories (automated pipette) hardware and software for processing the samples to give printout results of curves, graphs & quantified values.

The equipment should be supplied along with UPS for 3 hours All the consumables including printout papers for 100 Haemoglobin (500 and 100 serum proteins should be supplied at the time of installation.

The rates of all the kits including controls, antisera, calibrater for the electrophoresis and serum protein electrophoresis must be coated that shall be binding for two years.

The system should be able to receive minimum of one to two samples at one time.

There should be provision for integrated barcode reader, interface with hospital. Information System

The printer should include reference ranges and data storage upto 100 tests.

The rates of all the consumable must be quoted separately also.

The offer must include detailed product catalogue, compliance certificate with NIT, authority letter from manufacturer, list of installation with satisfactory user certificate copies of latest supply order for rate reasonability.

Installation must include demonstration and training to the satisfaction of users.

# High Speed Drill & Connat Stablization System for Neurosurgery-

- The pneumatic drill should have 72,000rpm at 120 psi / 8 bar.
- Power should be 144 Watts at 120 psi
- Torque should be 6mNm.
- Should operate between 2 to 8 bar (20 120 psi)
- Should have smaller and lighter pneumatic hose to reduce hose drag
- Should have open Foot pedal design for easy access and repositioning and should have automatic port cover to protect the motor port when not in use
- Foot pedal should have variable speed control and pressure gauge mounting
- Foot pedal should have option for connection of Saw hand pieces
- Regulator hose should be detachable at both regulator side and foot pedal side
- System should give audible beeps / alerts while in reverse action.
- Cables should be lightweight, flexible and autoclavable.
- Micro saw system for reciprocating Saw, Oscillating saw, Sagittal saw should be available with the system.
- Sterlizable through ETO or regular steam autoclave
- In line automatic lubrication capable of consistent oil delivery in every case and filtering during the operation through a single cartridge.
- Sound level not more than 70dB @ 72000rpm @120psi / 8 bar
- Attachments should have tapered design for better visibility under microscope.
- There should be bold colour coding to identify matching attachments and tools.
- System should have quick connect but lockable attachments of various sizes.
- Warranty should be of 2 years
- Performance should be attached atleast of 2Govt. institutions.
- Demonstration should be given at Neurosurgery department, PGIMS, Rohtak,
- FDA / CE should be approved

#### Attachments and Accessories:

Sr.	Description	Qty.
1	Perforator Hand piece with	1
2	Craniotomy Hand piece	1
. 3	Leminectomy attachment	1
4	Reusable – perforator	-5
5	Disposable cutter for craniotomy	20
6	Diamond burr 3mm & 4 mm	3 3
7	Round burr 4 mm & 5mm	3

Dr. ISHWAR SINGH Sr. Prof. & Head

Dr. AMAR NATH Asstt. Professor

Sr Resident Dett. of New Pt. BDS PGII Deptt. of Neurosurgery


SL No.	COLOUR DOPPLER ECHOCARDIOGRAPHY SYSTEM WITH ADVANCED 2D FACILITY
1	Description of Function 7
1.1	Colour Doppler Echocardiography System is required to study the anatomical abnormalities and blood flow in the heart and associated vessels.
2	Operational Requirements
2.1	Latest generation Electronic Phased array Colour Doppler system with Minimum 3000 Electronic independent channels. System should be DICOM ready and capable of being interfaced with HIS/RIS/ PACS.
2.2	Should be field up gradable to next generation system on site. All new software should be upgraded free of cost for at least 5 years
2.3	Frequency compounding or better technology for better resolution and penetration.
3	Technical Specifications
3.1	Latest generation Electronic Phased array Colour Doppler system with Minimum 30,000 Electronic independent channels.
3.2	256 grey shades for sharp contrast resolutions
3.3	Adult Trans thoracic Cardiac (02 probes), TEE (Adult TEE — 01 each), Vascular Probes-01
3.4	Harmonic Imaging- System should have following modes in harmonic with separate setting for:
a.	Tissue Harmonic
Ь.	Contrast Harmonic
c.	Harmonic Angio
d.	Quantification of harmonics imaging (Optional)
e.	Strain rate imaging facility
3.5	Harmonic imaging capability in Adult Cardiac and linear Probe.
3.6	Gain control in two dimensions for additional level of flexibility to image quality control.
3.7	Real time high frequency 2D for higher resolution and low frequency Doppler for higher sensitivity in all probes
3.8	Frame rate should be 300 FPS or more
3.9	Steerable PW/CW in all Phased Array probes.
3.10	High-definition acoustic zoom for enlarging sections of 2D and Colour flow images wit more acoustic information for greater clarity and detail while maintaining an optimal frame rate.
3.11	Modes —2D, M-Mode, Steerable PW/CW Doppler, Colour Doppler, and High Definition Colour flow Anatomical M Mode.
3.12	Monitor should be 15" or more, high-resolution colour Monitor.
	Tilt and Swivel monitor should be able to view in all angles and all light conditions.
3.13	Colour Flow Imaging for
a.	Increased lateral & spatial resolution.

HLL/PCD/Rohtak/02/14-15 Page No. 50 Dated 03.01.2015

Ь.	Detection of even subtle areas of turbulence, displaying a more physiological blood flo appearance without loss of frame rate.
C.	Colour flow with capability of automatically picking up colour flow as a function of focal depth
3.14	Tissue Colorization (B-Colour) for improved contrast resolution
3.15	Application software for Adulti and Peripheral Vascular and Trans oesophageal applications. (All application package should be built into the system)
3.16	Cine loop memory- more than 120MB of memory or equivalent cine loop memory in frames/ sec.
ik.	High Frame rate review for better clarity of playback images study in slow motion.
b.	Quad loop with memory for pre and post image comparison of any procedure.
¢,	Memory- 256 frames or more in quad loop. M Mode & Doppler Scroll Memory-40 seconds or more.
d.	Frame grabber facility for post analysis.
3.17	Various maps for pre and post processing.
3.18	ECG trigger facility.
3.19	User defined system and application presets for multi-user department.
3.20	Dedicated integrated dynamic stress echo package for flexible user defined protocols with stacked sub loops facility and contrast stress protocol usable for stress echocardiography.
3.21	Tissue Doppler Imaging with quantification possibility for IHD / CAD / Heart Failure patients.
3.22	Three or more transducer ports.
3.23	Colour Map resolution up to 128 levels.
3.24	Facility for high definition digital acquisition, review and editing of complete patient studies.
3.25	PC based Peripheral system comprising of dedicated computer at least 500 GB storage space (Hard disc) with 4 GB RAM or more with a Microprocessor speed of more than 3.00 GHz, frame grabber incorporated (All Software Inclusive) interfaced with the echocardiography machine with DVD writer and a high quality Colour Laser printer. CD/DVD produced should be playable on any system.
3.26	Colour M-Mode
4	System Configuration Accessories, spares and consumables
4.1	Colour Doppler System with all application packages Quad loop for serial studies with High frame rate review. Harmonic imaging capability in all modes. (Tissue, Contrast, Anglo) Integrated Stress Echo Package
4.2	Digital Storage and Retrieval device - 01
4.3	Adult Cardiac probe Electronics Phased Array probe, - 02
4.4	Electronics Phased Array Probe for Vascular applications- 01
4.5	Multi plane TEE Probe for Adult echocardiography - 01
4.6	DVD/CD Recorder with 100 CDs and 100 DVDs
4.7	Colour Print Paper- 500 sheets
4.8	ECG Cable - 05
4.9	Laser Colour Printer – 01
5	Environmental factors

...3.

	-3-
5.1	The unit shall be capable of operating continuously in ambient temperature of 30 deg C and relative humidity of 80%.
5.2	Pre Requisites should be clearly spelt out in terms of room requirements.
6	Power Supply -
6.1	Power input to be 220-240VAC, 50Hz fitted with Indian plug
6.2	Resettable over current breaker shall be fitted for protection
6.3	Online UPS of suitable rating with voltage regulation and spike protection for 30 min back up.
7	Standards, Safety and Training
7.1	Should be US - FDA and European CE approved product.
7.2	Manufacturer/Supplier should have ISO certification for quality standards.
8	Documentation
8.1	User manual in English.
8.2	Service manual in English.
8.3	List of important spare parts and accessories with their part number and costing available in stock with the supplier.



# Cerebral Function Monitor

- Should provide amplitude integrated EEG record of overall electro cortical background activity of brain.
- Should display 1, 2 or 3 Channel EEG in Real time with adjustable speed and amplitude.
- Should use 3 electrode / 5 electrode to measure single channel / 3 channel amplitude EEG.
- Compressed amplitude EEG should be displayed at a speed of 1mm/ minute
- It should be able to detect seizures (including sub clinical) and determine severity, duration and frequency to assist in management of anticonvulsive therapy.
- It should be able to distinguish real signals and patterns from artifacts.
- Should allow to view the underlying EEG trace corresponding to a point on CFM tracing by just touching the trace on the screen.
- Should have facility to scroll the tracing backward or forward.
- Should have on screen display of at least three hours of cerebral function monitoring trace.
- It should be capable of continuously recording for up to 30 days.
- Should have internal memory to store data for 20000 hrs of monitoring to maintain complete patient file management.
- Should be simple and easy to operate with LCD touch screen display.
- Should have inbuilt CD writer for archiving patient files and software updates.
- Should have inbuilt Fixternal printer to print traces & other patient information.
- Monitor should be supplied complete with Cart, Thermal Paper / A4 Size Paper, Electrode Needle 100 nos.
- Necessary power supplies like CVT, Servo Voltage Stabilizer, etc. to be supplied by the firm.
- Training package for two staff members is preferable.

.....

Pareneel 12/12/14

# Optical Coherence Tomography (Imported)

- Spectral Domain optical Coherence Tomography technology
- Should be able to provide high resolution images of the retina;
- Should have enhanced depth imaging capability for choroidal imaging and analysis
- Should additively be able to acquire fundus reflectance images
- Has a eye tracking and noise reduction technology.
- Should be able to acquire images at speed of >25000 A scans/sec.
- UPS- On line 2 KVA, 2 hrs backup with maintenance free batteries
- 1.5 Ton window AC with CVT of requisite capacity
- Electricity power requirement
  - i) Line voltage -50Hz, 220 V to 240 VAC fitted with Indian plug
  - ii) Resettable overcurrent breaker should be fitted for protection
  - Voltage corrector/stabilize of appropriate ratings meeting ISI Specifications. (Input 160-260 V and output 220-240 V and 50 Hz)
- Should be FDA, CE, UL or BIS approved product
- Environmental factors
  - The unit should be capable of being stored continuously in ambient temperature of 0-50 deg C and relative humidity of 15-90%
  - The unit should be capable of operating in ambient temperature of 20-30 deg C and relative humidity of less than 70%.
- Documentation
  - List of important spare parts and accessories with their part number and costing.

Sr. Prof. & Head Unit -III Regional Institute of Ophthalmolog Associate Profess
Regional Institute of Ophthalmology, B.D. Sharma PGIMS, Rohtak R. gional Institute
Pt. B.D. Sharma

# Pleural Videoscope

(a) It should be semi flexible (Tip) with superior image quality having crisp, clear & true to life colour images.

(b)	1) Field of View	120°	
	2) Distal end Outer diameter	7.0 mm •	
	3) Insertion tube Outer diameter	7.0 mm	
	4) High Frequency Compatibility	Yes	
	5) Angulation Range	Up 160° & down 130°	ø
		2 400	

6) Depth of Field 3-100 mm
7) Working length - 270 mm
8) Channel Inner Diameter 2.8 mm
9) Total Length 520 mm

10) Should be Laser/Electro Cautery compatible.

- (c) Compatible light source & Video processor (preferably -300 xenon) with software for image capturing & retrieving, having capability & compatibility with both analogue & high definitient monitors & also NBI (Narrow Band Imaging)
- (d) 24" or more LED/HD medical grade monitor.
- (e) Standard accessories:-
  - Flexible Trocar dedicated for thoracoscopy 100 piece/per scope
  - II) Reusable rotatable Biopsy forceps 2/ per scope
  - III) Compact trolley having capability to accommodate all the items
- (f) Optional: Electrosurgical coagulation probes.
- (g) All necessary accessories to make scope functional to its full capacity
- (h) Rates for all accessories which are necessary for 2 years.
- (i) Warranty/CMC as per govt. of Haryana provisions.

Rockery

Colman Chaudhry

Dr. Dhruva Chaudhry

Scrive Resident

Department of PCC

Depart

Senior Resident

nent of PCCM

# Endoscopy Teaching Models/Simulator for endoscopy teaching Lab

- Video teaching of Fiberoptic bronchoscope
- Endo Bronchial Ultrasound (EBUS)
- · G.I endoscopy

_	Fibro Scan Machine with Standard Probe
1.	Description of Function
	The equipment will be used to measure the stiffness (Elasticity) of the Hepatic parenchyma and quantification of steatosis by non-invasive technique based on Ultrasound Elastography technique.
2.	Technical Specifications
A.	Functioning Modes:
i.	2D strain imaging.
ii.	A mode
iii.	TM mode
	NY 1
B.	Display:
i.	LCD monitor
ii,	Resolution: 800 x 600 pixels with 256000 colors.
iii.	Tactile interface:
a.	17" Touch screen
b.	2 simultaneous probe connector
C.	Front and rear handles for easy manipulation
d.	High speed Elastometry engine
e.	Automated Probe selection
C.	Connectivity:
i.	VGA, RJ 45 and USBx2 outputs.
ii.	Keyboard with 2 – button trackball.
D.	Computer and Software:
i.	It should have dedicated User interface, Data import/ export on USB flash disk, Report printing option, Facility for patient's database and a storing space of upto 20000 patients.
ii.	Operating system: Microsoft XP/ Vista/ Windows 7 with Explorer 7.0, Firefox 3.0, PDF Reader (Acrobat 9.0 or similar), Office Word 2007.
iii.	15" TFT Monitor
iv,	RAM 4 GB with CD/DVD writer, 500GB HDD, Modem, LAN, RNIS and smart memory PC card slot or digital output to facilitate direct recording of data, image and video output from the processors
V,	Multilingual report generation
E.	Standard probe M for adults:
i.	Ultrasound Central frequency:3.5 Mhz.
ii.	Output Power :2mW
iii.	Mechanical Index : 0.68
iv.	Mechanical Wave Frequency : 50Hz



Agh

y.	Mechanical Travel: 2mm
vi.	Mechanical Power: 16mW
3.	System Configuration Accessories, spares and consumables
i.	Colour Laserjet Printer
ii.	1 KVA online UPS
iii.	Ultrasound Jelly – 250ml/ bottle
iv.	Tissue paper box
v.	Photoglossy paper 90 GSM, packet of 50 pcs
4.	Environmental factors
i,	The unit shall be capable of operating continuously ambient temperature of 0 - 40deg C and Relative humidity of 15-90%.
ii.	Lordo deg e and relative dilli of 15-5070.
iii.	Shall meet IEC-60601-1-2:2001(or equivalent BIS) General Requirements of safet for Electromagnetic Compatibility or should comply with 89/366/EEC; EMC-directive.
iv.	The supplier shall provide environment friendly furniture and wall fittings for the entire system Cabling has to be provided by the supplier.
5.	Power supply
ĭ.	Power input to be 220-240VAC, 50 Hz fitted with Indian plug.
ii.	Voltage corrector/stabilizer of appropriate ratings meeting ISI Specifications. (Input 160-260 VAnd output 220-240 V and 50 Hz)
iii.	Suitable UPS with maintenance free batteries for minimum one-hour back- up should be supplied with the system.
6.	Standards, Safety and Training
i.	Should be US FDA/ European CE approved product
ii.	Shall meet the safety requirements as per IEC 60601-2-27: 1994- Medical electrical equipment
iii.	Manufacturer/ Supplier should have ISO certification for quality standards.
iv.	Should have local service facility. The service provider should have the necessary equipments recommended by the manufacturer to carry out preventive maintenant (minimum 4 times in a year) or as per the guidelines provided in the service/maintenance manual.
v.	Back to back warranty to be taken by the supplier from the principal to supply spares for a minimum period 10 years.
_	Documentation
7.	Documentation
7. i.	User Manual in English

Dr. Panveen Mathotra
Head
Gent by Marinal Gostroenterology
PGIMS, ROHTAK

syl

-3-Must submit user list and performance report within last 5 years from major hospitals of atleast 500 beds or from government institution or medical college. Compliance Report to be submitted in a tabulated and point wise manner clearly iv. mentioning the Page/para number of original catalogue/data sheet. Any point, if not substantiated with authenticated catalogue/ manual will not be considered. List of Equipment available for providing calibration and routine Preventive Maintenance support as per manufacturer documentation in service/technical

List of important spare parts and accessories with their part number and costing and to be blocked for 5 years

Log book with instruction for daily, weekly, monthly and quarterly maintenance vii. checklist. The job description of the hospital technician and company service engineer should be clearly spelt out.

MD, DNB (Gastro), MNAMS, PGDD, FIACM Deptt, of Medical Gastroenterology PGIMS, ROHTAK

# <u>Item sl. no. 10</u> <u>C-ARM IMAGE INTENSIFIER</u>

Name of items with specifications C-Arm Image Intensifier	Qty.
	0.
Description of function	
Image Intensifier for Dynamic X-Ray based studies	
Operational requirements	
Must be for universal use in Radiology, Orthopaedics and other services	
<ul> <li>The fluoroscopy pulsed Fluoroscopy and digital radiography operating; modes are</li> </ul>	3
to be supported.	
<ul> <li>The C-arm should be of compact lightweight design.</li> </ul>	
<ul> <li>Must be equipped with a 23cm image intensifier (should seek a large option if</li> </ul>	
available).	
<ul> <li>The camera should be based on CCD technology with a digital imaging system for</li> </ul>	r
fluoroscopy and radiography and	
<ul> <li>Two Nos 17 inch TFT monitor should be provided. Local archiving of single</li> </ul>	
images and Scenes for over 1,000 imagers is required.	
Must be possible to connect the system to network via an integrated DICOM	
3.0 interface.	
The C-arm should have motorized vertical movement.	
Please mention the details of orbital movements swivel and angular movements.	
The larger range of movements are preferred.	
The C-arm should be fitted with Laser devices for proper radiation free	
positioning.	
Technical specifications	
X-ray generator:-	
X-ray generator should be high frequency and highest frequency (30 KH or better	a l
generator will be preferred. The generator should have digital radiography and	,
pulsed fluoroscopy.	
The following minimum output parameters are required:	
Fluoroscopy kV 40k V-110kV	
Fluoroscopy mA: 0-15 mA	
Radiography k V 40-110 kV	
Radiography mA 20mA or more	
The generator should have automatic dose rate control	
Please mention any additional dose reduction techniques that are used.	
Image Intensifier and Imaging chain	
The Image intensifier should have 9/15 or 6/6/12 inch options	
The image acquisition display and storage should be of 1 K matrix	10
The monitors should be at least 17 inch TFT displays.	
CCD Camera should be offered	
It should be possible to display multiples images on one screen with annotation etc.	
Table and collimation	
-The X-ray tube should be anode with single or dual focal points.	1
-The collimation system should be Iris.	
-Collimator shutters operation should be done without radiation.	
-Specify heat loading capacity (HLC) will be preferred.	
-Tube rating should be specified (should be of 3.0 mm Al or higher)	
A	
M M /	
Assistant Professor, Of Orthopaed Professor, Of Orthopaed Professor, Of Orthopaed Professor, Professor, Political Politics, Po	
Assistant Professor, Deptt. of Orthopaed Control of	thopas
Deptt. of Assis Troubhopending of Orthon Right of O	TIMS,
Chest Mitches and Dilling Och C	
Pt. BDS, Chepter CIMS, Williams Dep BDS,	

#### Data Management

- -The following data management function should be possible.
- -Local patient database
- -Patient database with image preview
- -Configurable patient database query
- -Patient preregistration
- -Patient emergency registration
- -Patient date from previous examinations can be transferred automatically.
- -Subsequent changes additions to patient data possible.

#### System Configuration Accessories spares and consumables.

-C-Arm Main Frame	01
-X-ray Generator	01
-X-ray Tube	01
-Image Intensifier & Imaging Chain	01
-Lead free Aprons	20
-Thyroid Guard	20
-PC with TFT Monitor with table and laser printer	01
-Lead goggles	20
-Lead goggles to be worn on specs	10

-View Boxes-slim, four in one with fluorescent tubes shutters and variable luminescene TFT

Monitor.

-The system should contain all the above accessories in Integrated or as separate accessories

#### **Environmental factors**

The unit shall be capable of operating continuously in ambient temperature of 30°C and relative humidity of 80%

#### Power supply

- -Power input to be 220-240 VAC 50 Hz/440 V 3phase as appropriate fitted with Indian plug.
- -Reset table over current breaker shall be filleted for protection."
- -Suitable servo controlled stabilized CVT
- -UPS of suitable rating conforming to IS-302 shall be supplied for computer and digital system.

# Standards and safety

- -Should be FDA or CE approved product.
- -Electrical safety conforms to standards for electrical safety IEC-60601/IS-13450
- -Safety aspects of Radiation dosage leakage should be spelt out.
- -Should comply with AFRB Guidelines for radiation leakage.

Note: Although these are the specifications, the "State of Art" will be preferred if the cost is reasonable.

Assoc Prof. Professor,
Deput of Orthopaedic,

Pt. BDS, PGIMS, Robtal

Professor, Orthopaedicak Deptt. of Orthopaedicak

# Pneumatic duct system

FULLY AUTOMATIC COMPUTER BASED PNEUMATIC AIR TUBE SYSTEM FOR TRANSPORT OF INVESTIGATIVE SAMPLES IN NEW OPD (CH. RANBIR SINGH OPD COMPLEX) (TURN KEY PROJECT):

- Turn Key project for supply, installation, operations in full functional capacity for transport of investigative samples (Blood, urine, semen, sputum, fluids, biopsy etc).
   Institution will provide central control room space, identified areas for various working stations electricity and water.
- The system should include 6+1 working stations for transport of sample and
  documents. One on ground floor, two on first floor, one on second floor and three on
  third floor, on specified locations. Unloading of sample should be automatic.
  However, may the front door closure may be manual.
- Centralized control unit comprising of latest softwares to be continuously functional without need of operator, real time monitoring system access and control for each device on the network.
- The device should have automatic run of carrier screen for station display of various messages and servicing.
- Receiving and delivery of samples without damage in leak proof containers/ jacket devices.
- 6. The station should be wall mounted and maintenance free.
- 7. The tubes and bends should have physical tensile strength, resistance to impact, heat connectivity, electric resistance, water absorption and combustibility. The tubes and bends be original from the principal. Minimum 160 mm diameter of tube.
- The carriers should have transparent section for visualization of samples along with designing to accommodate all types of investigative samples.
- The bidder will submit the rates for all spares/ accessories like carriers etc. separately for minimum binding for 5 years.
- 10. The bid must be accompanied with atleast five latest certificates of satisfactory functioning from reputed hospitals where installations have been made in the last three years.
- 11. The bidder should visit the site of installation for details before submitting the bid.
- 12. The vendor will provide 5 years running and comprehensive maintenance including necessary cleaning, decontamination and servicing as and when required. The bid must include rates for annual renewal of contract for running and comprehensive maintenance/ CMC for five years after the period of 5 years of initial contract.
- 13. Supply as per requirement of all the station for loading, unloading and storage of carriers. The system should be for transporting samples in carriers to the lab & transporting empty carriers back to the origin stations.

..2.

Sessor & Head

-2

- 14. Loading, unloading will be done by the persons allocated by the institute. These personnel will be comprehensively trained on site by the vendor.
- 15. Minimum 20-30 minutes power back up available for controlled PC & Power pack provided by the vendor. In case the institute is unable to provide adequate generator power backup for the blowers & the system then the vendor will be required to provide suitable generator with auto start & shut off. The institute will provide fuel for the same.
- Vendor must submit rates separately renewal of contract for running and comprehensive maintenance /CMC for another 5 years after initial contract of five years.
- Identification system RFID or equivalent chip should be provided in carriers and stations.
- Breakdown call within 24 hours on priority during the operations & maintenance of five years. Vendor should quote separately for CMC after 5 years.
- Sample load-3000 samples per day approx. Peak hours 9:00 am to 1:00 pm.
   Urine 500 per day

Blood - 2500 per day

Carriers -35 numbers approx. Each carrier should be supplied with special removable foam inserts to enable carrying of vaccutainers or sample tubes.

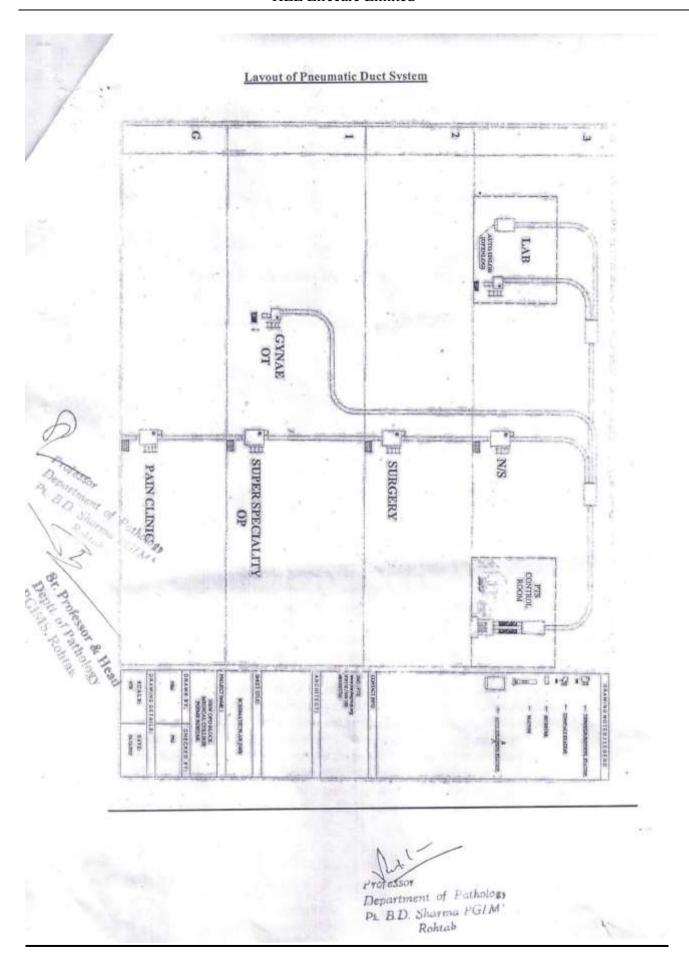
- 20. Electrical and power supply No objection certificate for electrical points will be provided by the institute including any approval & sanctions as may be required for installation & operation of the generator backup.
- 21. Control room Structure of control room with windows/ doors with roof top will be provided by the vendor. However suitable space will be provided by the institute & NOC's approvals & sanctions from competent authorities and concerned departments will be provided by the institute/ concerned departments. The institute will also provide general electric supply at one point (distribution inside will be done by the vendor). General furniture, general lighting, general ventilation, control PC with peripherals as required for the system will be provided by the vendor. Internet viewing of online access to be provided by the vendor.
- Latest complete system: With latest original hardware and software upgradable in future. If essential, the vendor to upgrade the system as per requirement.
- Institution will not pay anything extra beyond annual charges fixed for running, installation and comprehensive maintenance for initial five years and up gradation if required.
- 24. The system should be upgradable in terms of additional blower (to reduce time), unscore of workstation up gradation of software etc.

Note: Layout of Pneumatic Duct System is shown in the next page

Pathology Department of Pathology Robins Ps. B.D. Sharma PGIMS Robins

Department of Pathology

D. B.D. Sharma PGIM



# ULTRASONIC ASPIRATOR

# Console 230 V Includes Foot pedal and IV Pool

Qty 1

- 1) Full Digital System control
- 2) Operator control: Full Touch panel
- 3) Automatically recognizes hand pieces for easy setup
- 4) Suction, irrigation and ultrasonic functions can be used alone or simultaneously.
- 5) Console provided with various safety alarms like excessive heat on hand piece, incorrect installation, excessive pressure on tip of hand piece, abnormal oscillation function.
- 6) System is capable of priming by itself at the beginning to avoid tip damage,
- 7) Dimensions:Compact and minimum space requirement, easy to setup and operate,
- 8) Mass: 20 to 25 Kg
- 9) Power Cord Length: 5.0 m [16 feet]
- 10) Single Pedal Foot: The aspiration & irrigation controlled by single switch operation.
- 11) Switch Cord Length: 3.6 m [12 feet]
- 12) Pressure: 650 hPa [0 to 500 mmHg] with linear pressure control (maximum)
- 13) Vibration Type: Piezo Electric

Hand plece should be universal 25 Khz

Qty 1

- 1) Universal handpiece for soft tissue & bone dissection having various compatible tips from soft tissue to bone to transsphenoidal length.
- 2) Lightweight, ergonomic design provides superb tactile feedback and requires no external cooling
- 25kHz Universal Hand piece
- 19 types of specialty tips should be attachable

Standard Tips for 25 KHZ

- 1) Standard Straight OD: 1.92 mm | ID: 1.50 mm
- 2) Superlong Straight OD: 1.92 mm | ID: 1.50 mm

Qty 5

Qty 5

#### Accessories

- Step Torque wrench , Offset (7mm)
- TORQUE WRENCH (1.96NM-7MM)
- 3. Sterilization Tray (7mm)
- 4: Plastic Suction Canister, Resusable
- 5. Disposable Suction Canister Liner Qty 5.
- 6. Disposable Tubing Set & Extender Filter Tubing -Qty 5

Other details

US FDA Certificate

Documents for all the specification require

Dr. AMAR NATH Asstt. Professor Deptt. of Neurosurgery ourath

Sr Resident Deput. of Neur Pt. BDS PGIM

Dr. ISHWAR SINGH Sr. Prof. & Head



The system should be latest (currently under production), state of the art model. It should be US FDA / European CE certified. The offered model should have Type Approval from AERB and the successful bidder shall assist the institute in getting the installation site approved and registered with the AERB. The equipment should be DICOM ready. The equipment should be manufactured and shipped from Japan / USA / Europe. Installation will be on Turn Key basis.

(A). Scanner Design, X-Ray Generator and Tube:-

- Scanner: Whole body spiral CT scanner (16 Slice Technology) of latest technology and currently under production.
- 2. X- Ray Generator.
  - (a) It should be high frequency generator with output of at least 40 KW
  - (b) KV ranges 90 to 130 KVp.
- 3. X-Ray Tube:
  - (a) X-Ray tube anode heat storage capacity of at least 3.5 MHU.
  - (b) Peak anode heat dissipation rate of at least 700KHU/minute.
  - (c) The Guarantee of X-Ray tube should be for the complete warranty period of 5 years unconditional.
- 4. Gantry and Scanning table:-
  - (a) Gantry aperture of at least 70 cm.
  - (b) Gantry tilt of +30 and -30 degree.
  - (c) Scanning table load of at least 200 kgs.
  - (d) Metal free scannable range scanogram /topograms of at least 150 cm.
  - (e) The table should have facility for emergency manual traction.
  - (f) The Table Top should be a Carbon Fiber Table Top.
  - (g) 3 D laser lights for positioning.
- 5. Detector System:-

Solid state detector, at least 16 or more rows of detectors, capable of acquiring 16 slices per rotation should be provided. Mention the actual compound. The Detector should be free from frequent calibration. The detector should have capability to acquire minimum 16 slices at a time. Specify the number of data channels.

6. High Contrast Resolution:-

Specify in terms of line pairs per cm, which should be minimum 15 lp/cm or more for axial and helical scanning at 0% MTF with full FOV.

7. Low Contrast Resolution:-

Please specify the low contrast resolution at 16 cm / 20 cm Catphan Phantom. Specify surface dose, mAs, slice thickness and HU Units.

8. Scan time:-

The minimum scan time for 360 degree rotation should be 0.75 seconds or less.

Slice thickness:

It should be one mm to 5 mm or more in spiral and axial mode.

10. Spiral mode Specifications:

(a) Continuous data acquisition with over-lapping slices.

(b) Maximum helical for single continuous spiral of at least 100 seconds.

(c) Spiral mode must be extended spiral, back to back spiral and multi-spiral. Helical scan in Multi-slice mode at any given angle.

(d) Bolus triggered and bolus chase spiral acquisition should be available. Facility of Integrating the Injector with scanner which allows to start and to stop the Scan while in the Console Room.

or Professor & Head,

Dept. of Radiodiagno

Dept. of Radiodiagnosis DI DIO BOIMS

licdiagnosis

artment of Radiodiagnosipt. B.D.S. PGIMS no PGIMS RohtabHTAK

Page No. 66



11. Image Processing System:

- (a) Main CPU should be at least 64 bit or more with RAM of at least 3 GB.
- (b) Image reconstruction matrix of at least 512x512.
- (c) Display matrix of at least 1024x1024.
- (d) High resolution medical grade LCD / TFT Color monitor of at least 19" or more.

12. Image Storage:-

Total Image and Raw data storage capacity of at least 100 GB.

13. Image Archiving:-

Image archiving in CDRW/DVD. Supply 100/ CD R/W / 50 DVD with the unit. In addition, CD/DVD archival with inbuilt DICOM viewer is required.

14. Image Transfer/Networking:

Unit should have DICOM INTERFACE for transmitting images and information's in DICOM standard and also to permit communication between devices of various manufacturers.

#### 15. Standard Software: -

Routine softwares for image evaluation and display. It should have minimum of 3 regions of interest, angle, distance measurements, histogram profile, symmetry comparison, variable multiple image display with independent window setting, image annotation and labeling, image addition and subtraction, volume artifact and beam hardening reduction capability, reversal of gray scale value, image filter function, reference scale, & topograms evaluation etc.

All the software mentioned below are to be made available with the system main console/work station. The firm not having the facility of post processing of raw data on main console should provide the same on workstation.

- (a) 3D display program for the three dimensional display of surfaces. Real time 3D VRT, MPR, MIP, 3D SSD/MPVR should be provided.
- (b) Real time reforming of secondary views, Reconstruction should be possible in sagittal /coronal/paraxial/oblique and irregular (curvilinear) plains.
- (c) Dental CT.
- (e) Outline should be determined in topograms or into the saggital images.
- (f) Zooming by reconstruction of raw data.
- (g) Image planning and scroll zooming should be possible. Cine display of images shall be preferred.
- (h) CT angiography with 3D rotational capability with auto bone removal facility and volume rendering capability.
- Contrast monitoring software for matching of scan timing to peak bolus phase and bolus tracking facility. Multiple point bolus tracking preferred.
- Virtual Endoscopy (Fly through virtual) and Virtual Colonoscopy with Volume Rendering Technique.
- (k) CT Perfusion facility for head and body (optional).
- (l) Image fusion facility should be available (optional).
- (m) In-built Pediatric protocols.
- (n) Advance Vessel Analysis Software.
- (o) Lung nodule analysis with lung CAD and lung density quantification package (lung

Emphysema). To be quoted optionally.

(p) Volume measurements.

All the software on the main console should be an original product of the Principal firm.

Professor & Head, Dept. of Radiodiagnosis

Dept. of Radiodiagnosis Dept. of Ra



ESSENTIAL ITEMS TO BE INCLUDED WITH THE UNIT:

PRESSURE INJECTOR:-

Single Head CT compatible pressure injector with remote control of standard make, latest model with interface software and 50 disposable syringes compatible with the pressure injector.

-3-

The firm should supply DICOM dry imager with a spatial resolution of at least 500 (II) DPI/PPI for film of size 8"x10" to 14"x17" non-sensitive to light.

#### (III) OTHER ITEMS:-

- (a) Lead glass of 100x150cms or more with lead equivalent as per AERB recommendations.
- (b) Two sets of patient positioning accessories namely head holder (flat, elevated and coronal), positioning kit, mattresses, hand rests, knee rests etc.
- (c) Servo Voltage stabilizer of 100 KVA capacity or more with spike suppressor of Hill (Dawn Digital) or Sylvan make.
- (d) UPS system of 100 KVA Capacity or more with MF batteries compatible for the whole system including the main computer system, digital imaging process and provision of light in console room and gantry room with backup time of 30 minutes.
- (e) Integrated intercom and automatic patient instruction system should be provided.
- (f) Two Nos. Emergency lights.

#### (C). Workstation:-

One workstation (Terra Recon/Vitrea) of latest version with 2 Mega Pixel Medical Grade 19" LCD /TFT monitor and fastest reconstruction time available with the tenderer and should have DICOM 3 capability. It should have parallel processing capabilities. Direct filming facilities from the main console and the workstation must be provided. The work station should have facility of post processing of the images such as 3D, MPR, MIP, Virtual Endoscopy and Virtual Colonoscopy. Optionally also quote for facility of post processing of the images of Brain & body Perfusion, Image fusion facility and Lung Analysis Software i.e., Lung nodule analysis and lung density quantification package (lung emphysema) etc.

#### (E). SUPPLIER SHOULD SIMULTANEOUSLY ENSURE:

- Guarantee and Warranty: Permanent guarantee for software updating free of cost. The equipment should be guaranteed against for all sorts of defects for a period of 5 Years from the date of installation/demonstration including X- Ray tube (unconditional warranty for X-Ray Tube). The guarantee should include all the items (including UPS with Batteries, air-conditioning, dry imager, pressure injector and all other accessories of the CT Scanner ) supplied by the firm. The vendor will submit 10% of the cost of the equipment towards PBG for the warranty period of 5
- (ii) Downtime: Forenoon call must be attended on the same day. However afternoon calls will have to be attended to next day early in the morning failing which penalty in form of extension of warranty period double the period of downtime shall be applicable.
- (iii) Uptime Guarantee: The seller should provide an uptime guarantee of 95% or more of the calendar year including Sundays and holidays.
- Firm will attend four quarterly preventive maintenance calls per year and unlimited (iv) breakdown calls or emergency calls.
- Training: The Company will also post an application expert for a period of one (v) month from the date of installation for learning operational work on machine.

nior Professor & Head.

B.D. Sharma PGI als. Rollin HTAK

Dept. of Radiodiagnos epartment of Radiodiagnosis B.D.S. PGIMS

Dept. of RadiodiagnosiDep Pt B.D.S. PGIMS

of Radiodiagnosi Pt. B.D.S. PGIMS

POHTAK

-4-

- Installation: Specify the number of installation of quoted unit in India. Also (vi) confirm the technical expertise to maintain the equipment available in the region (Delhi/Punjab/Haryana/Chandigarh). The firm must have sufficient number of service posted in the region engineers for after sales (Delhi/Punjab/Haryana/Chandigarh) who had obtained training on the equipment in the country of origin. Provide engineers list.
- Spare: Availability of the spares should be guaranteed for the period of at least 10 years after installation.
- (viii) Firm must give certificate of satisfactory performance from the actual users. Firm must have installations in India in Govt./Semi-govt./Autonomous bodies/reputed institutions of the quoted model/ similar type of model and their offices in India.

# (F). SERVICE CONTRACT:

The CMC charges for Main equipment including X-Ray Tube, Air conditioners, UPS including battery, pressure injector and dry imager etc for next 5 years after the expiry of warranty period of 5 years should be offered.

# (G). TERMS AND CONDITION OF AMC/COMPREHENSIVE MAINTAINENCE SERVICE CONTRACT:

- (a) Downtime: Forenoon call must be attended on the same day. However afternoon calls will have to be attended to next day early in the morning failing a penalty in form of extension of CMC period double the period of downtime shall be applicable.
- (b) Uptime Guarantee: The seller should provide an uptime guarantee of 95 % or more of the calendar year including Sundays and holidays.
- (c) Firm will attend four quarterly preventive maintenance calls per year and unlimited breakdown calls or emergency calls.
- (d) Payment will be made on quarterly basis. The firm will submit the bills on completion of 3 months after satisfactory service of the equipment.
- (e) Annual service contract (CMC) shall be renewed every year, but it will be treated in continuation unless cancelled in writing.

# (H). INSTRUCTIONS TO THE SUPPLIERS/ VENDORS:

- 1. All companies must give product data sheets confirming the specifications along with the tender.
- 2. The compliance statement must be filled properly corroborating it with page No. where it is listed in product data sheet.
- 3. Custom clearance to be done by the firm. The department will provide only necessary documents. Transportation of the equipment to site of installation and transit insurance charges will be borne by the firm, Customs duty will be paid by the firm and the same will be reimbursed on actual basis by the purchaser against documentary proof.
- The prices of the main CT unit and site preparation etc should be provided separately.
- 5. Obsolete model will not be accepted. The bidder should indicate the year in which their offered model was launched.
- 6. The unit should be duly certified from the standard international bodies such as FDA/CE/IEC etc. The offered model should be AERB approved and company shall assist the hospital in getting the installation site approved from AERB.
- 7. Third Party Inspection Report:- The firm should get the third party inspection done before dispatch of the equipment at its own cost certifying that the equipment is brand new and as per NIT/Specifications/supply order.

ment of Radiodiagnosis pept. of Radiodiagnosis

Sharma PGIMS. Robins of PGIMS Sense

Senior Professor.

of Radiodiagnosis

Dept. of Radiodiagnos Pt. B.D.S. PGIMS

ROHTAK

8. For Cost comparison and arriving on lowest Bidder, the total cost of the equipment, site preparation and CMC w.e.f. 6th to 10th year, will be added. Optional items cost will not be considered for the price calculation.

(I). SITE PREPARATION:

The proposed site should be inspected by the supplier and certified that it is satisfactory for installation of the machine. The site details can be obtained from the Department. The work involves renovation of existing building area of 1500 sq. ft for the Gantry Room, Console Room, Reporting Room, Record Room, AC Room and Electrical Appliance Housing Rooms etc.

# CIVIL WORK:

- All the specifications of the flooring, ceiling and wall finishing are to be followed for purpose of renovation. However, the wall should be finished with plastic emulsion except those of gantry room and console room where glazed tiles should be provided on the wall up to door levels.
- The thickness of the wall should be kept as such to take precautions against radiation as per AERB recommendations for existing building area by providing lead lining of walls or increasing the wall thickness.
- · Gypsum board false ceiling with oil bound distemper paint in all rooms except AC room.
- Floor: Vitrified tiles to be used in the entire area.
- All the safety precautions including lead lining on doors of gantry room and on partitions between gantry and console shall be observed by the supplier as per AERB recommendations.
- All the doors should be provided with hydraulic type of door closures.
- · All the doors should be provided with locks of standard make. The counter and the reception window to be provided.
- · Furniture of standard make for gantry, console, work-station/computer room, doctor/reporting room etc should be provided. Storage Almirahs (2 No) of standard make for storing patient record.

#### ELECTRICAL WORKS:

- The firm shall be required to specify the total load for entire equipment, the airconditioning unit, room lighting and the accessories, if any. The connection will be provided by the Indenting Department to distribution panel. The distribution panel should have switch gear of standard make to be provided by the firm.
- All light fixtures should be fluorescent tube with reflector of standard makes.
- Light power socket should be provided in each room and three in gantry room.
- Light with dimmer starter to be provided in console room and gantry room.
- Two independent earths to be provided for the equipment.
- Switches and all the electrical work for lighting should of standard make with copper conductor (Please specify makes).

# AIR CONDITIONING:-

The whole complex is to be air-conditioned by using air-cooled packaged unit of standard make. Central air-conditioning of the building with A.C. of 15 ton capacity with suitable voltage stabilizer should be provided.

int of Radiodiagnosis Dept. of Radiodiagnosis harma PGIMS, RohtaPt. B.D.S. PGIMS

ROHTAK

Debt. of Radiodiagnosis

Pt. B.D.S. PG

...6.

-6-

# FIRE FIGHTING SYSTEM:-

Comprising of Hooter, Smoke Detector & adequate number of Fire extinguisher to be provided.

# (J). DEFECT LIABILITY:

The civil and allied works to be executed by the firm shall be guaranteed for a period of 5 years from the date of completion against any defective material/workmanship.

(K). DG Set: To be offered as Optional- 200kVA DG Set with Canopy and automatic changeover switch should be quoted as optional.

Professor & Head,

ment of Radiodiagnosis ). Sharma PGIMS, Rohtal Dept. of Radiodiagnos Dept. of Radiodiagnos

Pt. B.D.S. PGIMS ROHTAK

Pt. B.D.S. PGIMS

ROHTAK

Dept. of Radiodiagnosis

Pt. B.D.S. PGIMS

POHTAK

# High End Colour Doppler

- The system should be latest state of the art high-end with full digital technology and should be for the whole body applications which would include abdominal, peripheral vascular, small parts imaging such as Thyroid, Intra-cavity applications, etc. System should be trolley mounted. The equipment must be European CE / US FDA approved.
- The system should incorporate facility for high resolution 2D, 3D, 4D, M-mode, PW, HPRF PW, Color Doppler imaging, Power Doppler imaging, Duplex & Triplex imaging modes. The system should be capable of simultaneous dual display of B-mode & color mode.
- All transducers should have Broad Bandwidth technology for extremely high resolution imaging. Frequency range of Transducers should be 2-17 MHz or more. All transducers should have multi frequency selection (Preferably more than three).
- The system shall have three or more universal transducer ports with electronic switching capability allowing any transducer to be connected to any port.
- The system should have 30000 or more digital processing channels and the system should have 256 Grey Scale or more.
- 6. The system should have a scanning depth of 28 cm or more.
- 7. The system should have a high dynamic range more than 180 dB.
- The system should be able to support at least 3 transducers with universal ports allowing electronic switching between transducers.
- The system should support Convex, Linear, Sector & Mechanical/Electronic Volume Probes.
- The system should have a very high frame rate of at least 500 frames per second in B mode and more then 300 fps in Color mode. Please specify.
- The system must have integrated high-resolution TFT/LCD monitor of 19 inches or more with tilt and swivel facility.
- The system should have Tissue Harmonic imaging & should be available in Convex, Linear, Sector & Volume probes.
- 13. The system should be able to work in combined mode of Harmonic Imaging and Real time Compound Imaging to get excellent Image quality. The system shall offer Tissue Harmonic Imaging in Power Doppler Imaging mode.

 The system should have contrast Harmonic Imaging and should have optimization settings to detect the Contrast Agents.

..2.

Priessor,

Professor,

Senior Professor, Dent. of Radiodisanosis Professor, Dept. of Rac

- 15. The system should have real time frequency and Spatial Compound imaging technology with multiple lines of sight to obtain the image at real time frame rates for improved visualization and better image quality.
- 16. The system should have image processing algorithms to analyze between targets and artifacts so as to sharpen target anatomy and reduce the speckle and artifacts for improved image quality.
- 17. The system should have a full alphanumeric keyboard.
- The system should have cine loop review facility in individual and mixed modes cine loop greater than 4000 frames and greater than 30 seconds of spectral Doppler and M mode, System should have 120 GB or more HDD.
- The system should have the facility of digital storage and retrieval of B/W and color image data on built-in CD / DVD Drive.
- Power Doppler Angio for perfusion studies should be available for visualization of flow in small vessels and system should be able to acquire flow in small blood vessels at very high frame rate.
- The system should have automatic gain and STC/TGC controls in B-mode and velocity range and base line shift for Doppler through one touch operation.
- 22. The system should have trapezoidal imaging and steerable imaging for 2D image, Color box & Doppler with linear probe. Please mention the angle of steering for 2D & Color Box.
- The system should have Panoramic imaging.
- Whole body real time Elastography with quantification should be available with convex, linear and TV/TR Probes.
- The System should be DICOM ready.
- 26. The system should have advanced 3D imaging package with the following:
  - a) Multi planner Views (MPR).
  - b) Surface & Volume rendering.
  - c) 3D grey scale (B-mode).
  - d) 3D power angio mode & 3D Color Doppler Mode.
- 27. The system should have Advanced 4D imaging package such as Live 4D, Single sweep, Multi-view (CT slice technology), STIC, Cavity mode etc. and system should be able to support all type of volume probes such as Convex Volume, TVS Volume Probe & Linear volume probe.
- 28. The system should have automatic real time quantification of Doppler Parameters like velocity, frequency, time, heart rate, slope, flow volume, pulsatility index, resistivity index, peak velocity, average volume, point value, area and diameter flow volume etc.

of Radiodiagnosis

TAK

Professor, Dept. of Radiodiagnosis Pt. B.D.S. PGIMS Senior Professor, Dept. of Radiodiagnosis Pt. B.D.S. PGIMS

ROHTAK

Professor,
Dept. of Rad
Pt. B.D.S. Pt
ROHTAK

- The system should have support real time acquisition and display of two image planes simultaneously with color by incorporating electronic/mechanical volume Transducer for this function.
  - The system should have extensive calculation software package for general measurements, OB/Gynae, Vascular, small parts & cardiac application.
  - 31. Equipment with above mentioned features to be offered with following broad bandwidth probes & accessories:
    - A. Broad band convex array transducer with frequency ranges 2-5 MHz. or better.
    - B. Broad band linear array probe with frequency range 7-17 MHz. or better.
    - C. Broad band trans-vaginal / trans rectal probe with frequency range 5-9 MHz. or better.
    - D. Convex Volume probe with frequency range 2-6 MHz. or better.
    - E. Color Laser Printer.
    - F. B & W thermal printer with 10 high density paper rolls.
    - G. 2.0 KVA on line UPS for complete unit with 30 min. backup.
  - Please attach the original manufacture's product catalog and datasheets, photocopied, computer generated catalogue and datasheet will not be accepted.
  - List of installations the bidders to provide list of installations of the quoted model (in National and International).
  - 34. The short listed bidders will have to give demonstration of their quoted model before finalizing the evaluation of their bids.
  - 35. Third Party Inspection Report: The firm will get the third party inspection of the equipment done at its own cost certifying that the equipment is brand new and as per NIT / Specifications / supply order.

Professor, Dept. of Radiodiagnosis Pt. B.D.S. PGIMS

ROHTAK

Serior Professor, Dept. of Radiodiagnosis Pt. B.D.S. PGIMS ROHTAK Professor, Dept. of Radiodia Pt. B.D.S. PGIMS ROHTAK

Professor, Dept. of Radiodiagnosis Pt. B.D.S. PGIMS

ROHTAK

## Radiofrequency Ablation System for Treatment of Varicose Veins

1.1	Radiofrequency ablation system for varicose veins is required for endovenous						
***	management of venous reflux disease.						
2 Opera	itional Requirements						
2.1	It should be capable of providing the treatment for varicose veins and perforators.						
3 Techi	ical Specifications						
3.1	It should be minimally invasive system utilizing Radio Frequency ablation technology.						
3.2	CONSOLE:						
	<ol> <li>Should be interstitial form of therapy which can be performed under local anaesthesia</li> <li>Vein wall should be given controlled heating between 0 - 120 degree using catheter like device.</li> <li>The catheter intended for superficial vein reflux should be very flexible to navigate through tortuous veins</li> </ol>						
	<ol> <li>The catheter heating part should be of non-stick type to minimise coagulum build up on heating element. Also allows for easy catheter repositioning.</li> </ol>						
	<ul> <li>5. The power output of radiofrequency generator should automatically correspond to the controlled heating of the vein wall and power should be least so as to avoid thermal injuries or burns.</li> <li>6. All the catheters should be compatible with RF console</li> </ul>						
	7. Should have hand switch/Foot control.						
	8. Frequency of the system(RF Signals)should be 450-500 KHz						
	9. Trolley with castors and lockable drawer to keep accessories						
	10. Should have temperature controlled delivery system						
	11. Should have real time temperature feedback control for regulating the power delivered						
	<ol> <li>Should be equipped with hospital grade detachable AC Power cord of at least 3 metre long.</li> </ol>						
3.3	ACCESSORIES:						
	Flexible catheters of diameter approx.2mm.(Minimum 10 RFA catheters)     Length of catheters approx 1000-1200 mm.     Electrode length should be 1.5cms7.0cms.     Other compatible accessories     Introducer Kits containing puncture needle etc.						
4 Syster	n Configuration, Accessories, spares and consumables						
4.1	System as specified-						
5 Envir	onmental factors						
5.1	The unit shall be capable of being stored continuously in ambient temperature of 0 - 50deg C and relative humidity of 15-90%						
5.2	The unit shall be capable of operating in ambient temperature of 20-30 deg C and relative humidity of less than 70%.						

Medanlupul nonlessor & Variet

De Manish Verma

Do planteer Aring

6 Power	-2-
COLUMN CONTRACTOR	r Supply 2012 19 19 19 19 19 19 19 19 19 19 19 19 19
6.1	Power input to be 110-240Volts, 50-60 Hz fitted with Indian plug
6.2	Optional Voltage corrector/stabilizer of appropriate ratings meeting ISI Specifications.
7 Stane	lards & Safety
7.1	Should be US FDA or European CE approved product
7.2	Manufacturer and Supplier should have ISO certification for quality standards.
7.3	Electrical safety conforms to standards for electrical safety IEC 60601-1 General Requirement (or equivalent BIS Standard)
7.4	Shall meet internationally recognised standard for Electro Magnetic Compatibility (EMC) for electromedical equipment: IEC-60601-1-2 :latest edition Or Equivalent BIS) or should comply with 89/366/EEC; EMC-directive as amended
7.5	Certified to be compliant with IEC 60601-2-2 Medical Electrical Equipment Part 2-2: Particular requirements for the safety of high frequency surgical equipment
4	the factor of the same of the
8 Train	Ing and the second seco
8.1	Comprehensive training for staff of user department and support services till familiarity with
	the system.
) Warr	intly & Service
9.1,	Percentage of uptime guarantee of the equipment during warranty and CMC period for which commitment is to be given must be specified with acceptance of applicable penalty clauses in case of failure to do so.
9.2	After sales service must be provided in the city of installation. In situations requiring
	service/repair of the unit outside the city of installation, the expenditure on account of this will have to be borne by the supplier
0 Doct	have to be borne by the supplier
0 Docu 10.1	mentation  Product Literature in original along with that of accessories and indigenous components if any
	have to be borne by the supplier
10.1	Product Literature in original along with that of accessories and indigenous components if any. Photocopies/computer generated copies are not acceptable  Statement of compliance with tender specifications with clear and unambiguous links to relevant portions of product literature/authentic document, which should be highlighted. Alternatives provided for noncompliant specifications with justification must be described in detail with supporting literature.  Certificate of compliance with standards and approvals stated above
10.1	Product Literature in original along with that of accessories and indigenous components if any. Photocopies/computer generated copies are not acceptable  Statement of compliance with tender specifications with clear and unambiguous links to relevant portions of product literature/authentic document, which should be highlighted. Alternatives provided for noncompliant specifications with justification must be described in detail with supporting literature.  Certificate of compliance with standards and approvals stated above
10.1	Product Literature in original along with that of accessories and indigenous components if any. Photocopies/computer generated copies are not acceptable  Statement of compliance with tender specifications with clear and unambiguous links to relevant portions of product literature/authentic document, which should be highlighted. Alternatives provided for noncompliant specifications with justification must be described in detail with supporting literature.  Certificate of compliance with standards and approvals stated above  Certificate of manufacturer/principal regarding authorisation of service facility provided by the
10.1 10.2 10.3 10.4	Product Literature in original along with that of accessories and indigenous components if any. Photocopies/computer generated copies are not acceptable  Statement of compliance with tender specifications with clear and unambiguous links to relevant portions of product literature/authentic document, which should be highlighted. Alternatives provided for noncompliant specifications with justification must be described in detail with supporting literature.  Certificate of compliance with standards and approvals stated above  Certificate of manufacturer/principal regarding authorisation of service facility provided by the supplier  List of Equipment available in the Service Centre for providing calibration and routine Preventive Maintenance Support, as per manufacturer documentation in service/technical manual.  List of important spare parts and accessories, which are required for maintenance and repair.
10.1 10.2 10.3 10.4	Product Literature in original along with that of accessories and indigenous components if any. Photocopies/computer generated copies are not acceptable  Statement of compliance with tender specifications with clear and unambiguous links to relevant portions of product literature/authentic document, which should be highlighted. Alternatives provided for noncompliant specifications with justification must be described in detail with supporting literature.  Certificate of compliance with standards and approvals stated above  Certificate of manufacturer/principal regarding authorisation of service facility provided by the supplier  List of Equipment available in the Service Centre for providing calibration and routine Preventive Maintenance Support, as per manufacturer documentation in service/technical manual.  List of important spare parts and accessories, which are required for maintenance and repair, with their part number and costing.  Terms and conditions of warranty and CMC including schedules of visit by service personnel.
10.1 10.2 10.3 10.4 10.5	Product Literature in original along with that of accessories and indigenous components if any. Photocopies/computer generated copies are not acceptable  Statement of compliance with tender specifications with clear and unambiguous links to relevant portions of product literature/authentic document, which should be highlighted. Alternatives provided for noncompliant specifications with justification must be described in detail with supporting literature.  Certificate of compliance with standards and approvals stated above  Certificate of manufacturer/principal regarding authorisation of service facility provided by the supplier  List of Equipment available in the Service Centre for providing calibration and routine Preventive Maintenance Support, as per manufacturer documentation in service/technical manual.  List of important spare parts and accessories, which are required for maintenance and repair, with their part number and costing.

Hadanlupul oppopulation 18 Unit Hood

or Manish verning

D Sameer And Asst. Profession

## Scanning Laser Photocoagulator (Imported)

- Laser: 577 nm diode Pumped solid state
- Patterns- Single spot, square arrays, single arc, triple arc, full and partial maculal grid
- Power- 0 to 2000 mW
- Power control- Dual slit lamp mounted controls and touch screen user interface
- Treatment pulse duration- 10 to 1000 ms, continuous wave Micro pulse.
- Delivered sport size- 50-500 μm single spot, 100μm to 500μm multisport
- Pattern position control- Determined by joystick and electronic micromanipulator
- Touch screen control display pattern mounted on slit lamp table
- Slit lamp dedicated and integrated.
- Slit lamp table-ergonomically designed and wheel chair accessible, motorized adjustable height.
- Table dimensions- at least 125 cm widex 75 cm deepx 71-96 cm high
- Scanning Laser delivery system components-Scanning slit lamp adaptor with control box
- UPS- On line 2 KVA, 2 hrs backup with maintenance free batteries
- 1.5 Ton window AC with CVT of requisite capacity
- · Electricity power requirement
  - ii) Line voltage -50Hz, 220 V to 240 VAC fitted with Indian plug
  - iii) Resettable overcurrent breaker should be fitted for protection
  - iv) Voltage corrector/stabilize of appropriate ratings meeting ISI Specifications. (Input 160-260 V and output 220-240 V and 50 Hz)
- Should be FDA, CE, UL or BIS approved product
- Environmental factors
  - The unit should be capable of being stored continuously in ambient temperature of 0-50 deg C and relative humidity of 15-90%
  - The unit should be capable of operating in ambient temperature of 20-30 deg C and relative humidity of less than 70%.
- Documentation
  - List of important spare parts and accessories with their part number and costing.

.....

Associate Professor, Regional Institute of C

Pt. B.D. Sharma, PGI.

Regional Institute of Ophthalmology
Pt. B.D. Sharma PGIMS, Rohtak

Sr. Prof. & Head Unit -III Pt. Regional Institute of Ophthalmology,

Pt. B.D. Sharma PGIMS, ROHTAK

#### COMPLETE STRESS TEST SYSTEM,

## (SPECIFICATIONS)

#### A. SYSTEM

Window based computerized system with

\* iCore Intel processor (5 or 7) or other compatible processor of reputed make like Dell, IBM, Compaq, HP, ACER etc. RAM 4 GB Hard Disc Drive (HDD): 500 GB;

101/106 Keys Enhanced Alphanumerical keyboard; Trackball/Scrolling Mouse; One parallel and one serial port, complete multimedia kit including 50 DVD and DVD Rom drive and DVD a

#### B. DISPLAY UNIT

- \* 17" or more SVGA Flat Color Monitor (Nonfade Type)
- Minimum Resolution 600 x 800 or more
- Display of- Standard Exercise Protocols (inbuilt and to be built)
  - -Treadmill Speed (compatible)
  - -Grade of Elevation
  - -Met Loads
  - -Heart Rate (40-240)
  - -Blood Pressure with software for direct automatic entry
  - -ECG leads- 6 channel or more- User selectable even during the test
  - -Reference averaged complex- User selectable
  - -ST- Segment value (- 10 mm to + 10 mm)
  - -Display Update every 10 seconds
  - -ST- Profile of all the twelve leads
  - -J point adjustment during test 0.100 msec. Or more
  - -Superimposition scan of basal and current for all leads.
- C PRINTER Latest version of HP Laserjet Printer not less than 300 dpi. One printer cartridge extra to be part of equipment
- D. PAPER Laserjet Printer compatible-Printed Grid Paper Sheets (commercially available A4 sized) 25 packets should accompany equipment
- E. Treadmill System controlled interphase Treadmill of reputed make with :-
  - Speed 0.10 MPH/0.15 KPH
  - \* Elevation 0.25 % Grade
  - \* Motor 2 HP (DC 220-240 V)
  - Load Capacity upto 150 Kg

Walking Belt 45 cms x 150 cms

Walking Platform 15 cms above Floor Level

### F. REPORT (ANNOTATED)

- Basal 12 lead EKG with interpretation
- Averaged 12 lead EKG complexes during exercise and post-exercise phases selectable to every one minute settings.
- Additional copies of whole report and full disclosure also possible to record
- User selectable report format printout specially for ST segment and ST slope
- Storage facility for at least 100 TMT report.
- Note: 1. Two Spare Stress Cable with replaceable patient connecting leads must be quoted as part of offer. System with module inside TMT system shall be preferred.
  - 2. BP recording unit in system shall be preferred
  - 3. UPS (1 KVA) 4/5 KVA stabilizer for treadmill shall be given along with the system
  - The Treadmill Unit should also be independently operable without control through the computer.
  - Starting Speed of belt should be not more than 1 MPH/ 1.5 KPH
  - Service Contract (AMC/CMC at prescribed rates) for 5 years with complete details of terms and conditions of repair and payments year wise beyond the warranty period of 2 years (shall include UPS and Printer).
  - Firm with wide spread network and service facility shall be preferable.

(Dr.V.K. Katyal) Sr. Professor &, Head

Deptt. of Medicine-III

(Dr Sanjay Fotedar) Asstt.. Professor. Deptt. of Medicine-III

stt.. Professor. S/R, Medicine-III

## **Mid-range Whole Body Colour Doppler**

Sl.No.	
	2D Color Doppler Ultrasound Equipment
	The equipment must be capable of operating in B, M, Doppler, Color flow and Power Doppler modes. It must support transducers with linear, sector and convex formats. Further, it must include a full array of measurement and calculation packages. The specific minimum requirements for this equipment are as follow.
1	User Interface & Ergonomics
1.1	The system shall support backlight keys or provide an integrated light for ease of use in darkened work areas.
1.2	The system shall include at least a 17" LCD monitor to allow for both excellent images viewing as well as providing for workflow and productivity features.
1.3	The system shall have three active universal probe ports in a convenient, easy to access location to maximize the availability of needed probes.
2	Productivity
2.1	The system shall offer an extended field-of-view imaging that operates by sweeping a transducer over the anatomy of interest. This mode shall build the extended field-of-view in a real-time manner, showing the image as it builds.
2.2	System shall have image management features that store images by patient and include the ability to review images from different exam dates.
2.3	System shall support the ability of post image acquisition optimization to optimize imaging parameters such as B Gain, TGC, Color Gain, Dynamic Range, Speckle Reduction levels, Doppler Gain, Doppler Base Line on image recalled from the image archive.
2.4	System shall allow for live image and archive images side-by-side or quad display on a single monitor. This display shall allow any type of image – B-Mode, Color, or power Doppler on either side.
2.5	The system shall display thumbnails on a clipboard while scanning to facilitate exams.
3	Unit should have Semi-Auto/ Auto IMT (Intima media thickness measurement) facility.
4	Unit should have Ultrasound Contrast imaging capability (Micro bubbles). <b>Tissue</b> Harmonic imaging with contrast should be available as standard feature.
5	Post-acquisition Data Processing.
5.1	The system shall allow for Real Time or Frozen image manipulation to provide maximum image flexibility, review and productivity. It shall include, at a minimum the ability to change the:
	Overall B-Mode gain, dynamic range and gray scale maps.

	Overall Doppler gain, base line shift, sweep speed and inverted spectral waveform.						
5.2	The system shall provide a display zoom function on frozen images.						
6	Scanning Parameters						
6.1	The system shall possess the ability to control speckle through the use of a speckle reduction (SRI) algorithm that enhances borders, reduces speckle artifact and improves detail and contract resolution in gray scale with compatibility in Color mode, 3D and side-by-side display. This feature shall have operator selectable settings and be capable of displaying in side-by-side mode with non-speckle reduced image.						
6.2	The system shall provide the ability to scan in the compound imaging mode with multiple lines on all linear and convex probes.						
	The system shall provide scan depths from a minimum of 2 cm to a maximum of at least 30 cm.						
	System should have minimum of 17,000 Digital Channels for better resolution.						
6.4	System should have Dynamic Range of at least 170 Db.						
7	M-Mode Imaging						
	The system shall have a facility allowing the M-Mode cursor to be adjustable in any plane and allow for accurate measurements. The M-mode shall be available from a CINE loop or live image.						
8	Spectral Doppler (PW)						
8.1	Doppler mode shall be available on all probes.						
8.2	The Doppler cursor shall be user-steerable with linear transducers.						
8.3	The system shall provide the user with control to either have Doppler with real time B-Mode, Doppler with periodic B-Mode update or Doppler with frozen B-Mode scanning.						
8.4	The system shall provide stereo audio of the Doppler spectral signal.						
8.5	The system shall provide the user with control during timeline replay to review the spectrum only (i.e., frozen B-Mode) or with the spectrum and B-Mode together and synchronized.						
8.6	The system should have auto colour with Doppler facility.						
9	Measurements and Calculations						
9.1	The system shall provide digital callipers for at least the following measurements:						
a)	Depth & Distance						
b)	Circumference						
c)	Area						
d)	Volume						
e)	Velocity						
9.2	All measurements should be possible on frozen images as well as on images recalled from the image archive.						
9.3	The system shall provide a comprehensive set of obstetrical and gynecologic calculations and vascular calculations with summary reports.						

10	Unit should have integrated 3D Imaging facility using Normal probes for MULTIPLANAR views and surface rendering as well as vascular 3D capabilities for Gray scale, Color Mode and also power Doppler. System is capable of capturing 3 dimensional data from parallel and sweep movements.					
11	Image Archive and Networking					
11.1	The device should store images onto an integrated DVD-R Multridrive and a USB port storage device.					
11.2	The system shall include at least 100 GB bytes of dedicated hard drive for large local storage capacity.					
12	DICOM Connectivity should be a standard feature with the hospital network.					
13	Transducers (Price of Transducer and Biopsy attachment are to be quoted seperately)					
a)	Transvaginal Probe with Biopsy attachment, Operating Frequency 4- 9 MHz					
b)	Convex Probe with biopsy attachment. Operating Frequency: 2 - 5 MHz					
c)	Linear Probe with biopsy attachment. Operating Frequency: 5 – 10 MHz					
d)	Sector probe/ microconvex probe for pediatric neurosonography 2-5 MHz. (Optional)					
14	The unit must be US FDA or CE approved.					
15	Suitable UPS with 60 minute backup for whole system.					

SUPPLY, INSTALLATION, TESTING AND COMMISSIONING OF ADDITIONAL POINTS OF MEDICAL GAS PIPELINE SYSTEM FOR OLD HOSPITAL BUILDING AT PT. B. D. SHARMA POST GRADUATE INSTITUTE OF MEDICAL SCIENCES, ROHTAK.

#### TECHNICAL SPECIFICATIONS

Scope of work: TENDER FOR ADDITIONAL POINTS OF MEDICAL GAS PIPELINE SYSTEM FOR OLD HOSPITAL BUILDING AT PT. B. D. SHARMA POST GRADUATE INSTITUTE OF MEDICAL SCIENCES, ROHTAK.

Medical Gas Manifold equipments and system should be designed and selected as per the guidelines of HTM 2022(latest Version HTM 02-01)/EN 737/NFPA 99/DIN standards and the Gas Manifold & Gas pipe line distribution system should be of any one standard only.

#### Mandatory Prequalification Conditions (Medical Gas Pipe Line System)

Bidders should have past experience in any of the major hospitals (Minimum 200 beded) in India for supply and installation of medical gas pipe line system and should have successfully completed as a prime contractor at least one work of similar nature of 80% of the tender value or two works of similar nature of 60% of the tender value or three works of similar nature of 40% of the tender value in past 7 years. The copies of both work orders and satisfactory completion certificates indicating the specified required works indicated as above shall be produced. The value of executed works shall be brought to current costing level by enhancing the actual value of work at simple rate of 7% per annum; calculated from the date of completion to last date of issue of tender papers and there will be no relaxation in the above is permitted and allowed.

Bidders should have an average annual turnover for past consecutive three years of minimum 30% of the estimated cost of the project ending 31<sup>st</sup>March, 2013 in the immediate last 3 financial years. Tenderer should not have incurred any loss in more than two years during last financial five years ending 31<sup>st</sup>March, 2013 in any of the past 5 years. Profit and Loss account should be submitted. CA Certificate for the immediate last five consecutive financial years should be submitted along with the bid. No relaxation in the above is permitted.

- 2. Bidders should be registered with ESI/PF. Registration Certificate must be submitted.
- Bidders should submit a mandatory letter of authority from the distributor of original Principal/Manufacturer for the quoted products. The Indian agent who is quoting on behalf of

- original Principal/Manufacturer for the quoted products must be distributor with the similar (Medical Gas Pipe Line system) company for continuous last five years for the quoted products (without break). Letter should be submitted in this regard as a proof for experience and failing which bid will be rejected.
- 4. Bidders should not be blacklisted or debarred in the past by any government institute/hospital (in the past means since incorporation of the company). Eligible Bidders must submit an affidavit on stamp paper and failing which bid will be rejected. False information if submitted then bidders will be black listed.
- Bidders should clearly mention country of origin with name of Mfg., company for each and every product quoted by them and falling which bid will be straight way rejected.
- Bidders should be a private limited or public limited company or proprietorship firm and registered with company act and have minimum five years market standing. Copy of company registration Certificate must be submitted.
- 7. Bidders should have executed operational and running maintenance contract with minimum two Public Sector Hospitals where they have executed medical gas pipe line system in the past 7 years. Copy of the same alongwith performance report from user should be submitted and falling which bids will be rejected.
- Manufacturers test certificate and third party validification of the complete medical gas pipe line system is mandatory as per HTM 2022 (Latest version HTM 02-01)/ NFPA 99C/ EN/DIN from LLOYDS/SGS. Tenderer should submit the complete CV and other details of the third party along with tender technical bid.
- All medical gas pipe line system products upto outlet should meet one single international standard either HTM 02-01/DIN/EN and CE marked with ID No or NFPA 99 and UL listed.
- 10. Bidders should not quote any optional items. If any firm quotes any optional items they will disqualified. Firm must quote strictly as per the desired specifications and items mentioned in tender requirement and failing which bid will be rejected.
- 11. No joint venture or work executed by two companies will be considered.

## Technical Specifications for MGPS (Medical Gas Pipe Line System)

#### 1.1 Lockable Line Valve Assemblies

- It shall fully comply and meet with the requirements of HTM 02-01/ EN/DIN standard with CE Certificate/marked with ID number or NFPA 99 standard with UL listing and Certificate of Origin must be provided.
- Lockable line valves and should comprise full-bore ball valve complete with copper stub
  pipes for ease of installation.



- Valve- connected to the copper stub pipes by means of suitable flat faced unions fitted with O-ring seals of suitable material, allowing removal of the valve without the need to distort the pipe work.
- Stub pipes for valve up to 54 mm will be connected to the valve body using screwed connectors, while valve above this size will use flanged connectors.
- Valve Brass body, end cap and stem, with a full bore chrome plated brass ball.
- Lockable lines valve constructed from satin nickel plated, pressure die cast a-metal body.
   The ball plug and valve stem are machined to a high surface finish and electrolytic ally coated with chrome to resist wear and chemical attack.
- . Valve Operate from fully closed to fully open with a quarter turn of the handle.
- All line valves Supplied with a mechanism to enable the unit to be locked in the fully closed or fully open position.
- . Supplied with copper stub pipes for ease of installation using inert gas jointing procedures.
- O-Ring Seals on the valve stub allow gas tight capping at a spur for further expression.
- . Available with gas specific connectors including check valves one or both stub pipes.

### 1.2 Medical Grade Copper Tube and Fittings

- The piped distribution system shall use seamless copper pipes manufactured from phosphorous, deoxidized non-arsenical, hard, tempered and degreased copper, manufactured to metric outside diameters and having mechanical properties in accordance with HTM 2022/HTM 02-01/EN/DIN/NFPA 99
- . Pipe sizes should be used as mentioned below:
  - 22mm OD X 0.9mm (Minimum)thick
  - . 15mm OD X 0.9mm (Minimum)thick
  - 12mm OD X 0.7mm (Minimum)thick
- Degreasing: All pipes, fittings and valves shall be degreased, steam cleaned internally, dried, shot blasted and blown through with medical quality air and individually capped at both ends after passing a visual internal inspection.
- Fittings: Fittings shall be wrought copper, brass or bronze conforming to the said international standards and suitable for a steam working pressure of 17 bars and especially made for brazed socket type of connections.
- All copper pipes should be inspected and certified by the third party and pipes will be delivered capped at both ends.
- . Copper fittings should be as per HTM 2022/HTM-02-01/NFPA/DIN.
- . All plastic saddles will have brass screws.
- Rates for 100 metres should be mentioned in the price bid so that variable quantity can be calculated and paid accordingly.

1/12/14 A S



- Copper fittings shall be end feed type, manufactured from the same grade of copper as the pipes and be in accordance with the requirements. Fittings shall be degreased suitable for oxygen use and be supplied individually sealed in protective polythene bags.
- . Pipe Installation should be as per the respective standards.
- The vendor should prepare detail working drawings, showing cross-sections, longitudinal sections, details of fittings, location of isolation valves, valves boxes, alarms and controls etc.
- During installation the copper pipe must be cleared of dust by flushing with nitrogen and suitably degreased.
- The pipe fittings shall conform to the said standards for copper pipe line & brass connections for zone valves & pressure sensors. The fittings shall be made of copper pipe of higher diameter pipe & of thickness one gauge higher than the pipe where they are to be installed.
- Adequate supports shall be provided while laying pipeline to ensure that the pipes do not sag
  or distort. The spacing of supports as required shall not exceed as specified below;

Outside dia. in mm	Maximum interval for vertical runs in Mtrs.	Maximum interval for horizontal runs in Mtrs.			
. 12	• 1.2	. 1.0			
. 15	. 1.8	. 1.2			
. 22	. 2.4	. 1.8			

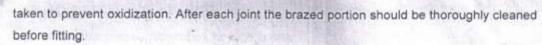
Suitable sleeves shall provided wherever pipes cross through wall/slabs/RCC/Partitions/Floors etc as per standards. Buried pipelines should be run in a suitable trench with pipe protected throughout its length by continuous glazed earthen ware pipe or properly drained ducts with removable covers, should be further protected through concrete in areas used by wheeled traffic. All pipe clamps shall be non-reactive to copper. Samples of supports, clamps etc shall be approved by the committee before the contractor uses them. Suitable protection shall be provided for pipes against mechanical injury in a manner acceptable to the competent authority as per site conditions. All pipes shall be installed, exposed/surface mounted in a manner acceptable to the competent authority of Pt. B.D. Sharma, University of Health Sciences, Rohtak.

#### Welding of pipe line

All copper to copper welding joints with fittings should be with 2% silver-copper-phosphorous alloy rod without any flux as per the standards. All sites welding will be conducted by inert gas purging (Nitrogen Gas). No joints should be carried out at site without inert gas purging. The brass to copper brazing should be avoided as far as possible at site. However, in case of emergency the brazing joint of copper with brass would be allowed only with copper-silver-zinc brazing alloy to the said international standards. When brazing adequate care to be

1 40 Lan & OM +

A. 52



Testing of Piping Installation

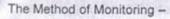
- After erection the pipes shall be flushed with dry nitrogen gas and then tested with dry nitrogen at a pressure equal to twice the working pressure or 150 psig, whichever is higher for a period of not less than 48 hours. All leaks and joints revealed during testing shall be rectified and re-tested till the pressure in pipes stands for at least 48 hours.
- All the piping system shall be tested in the presence of the Committee or Authorized Representative. Advance notice shall be given & all equipments, labor material required for inspection and repairs during the tests shall be provided by the contractor. The testing shall be repeated till the entire system is found satisfactory to the Committee or Authorized Representative. The test shall be carried out for a part of work. If required by the Committee or Authorized Representative.

Painting, Supports & Identification Labeling

- The overhead pipeline should preferably be above false Ceiling and should run horizontally
  on slotted angle and should be seated on plastic/ non-ferrous support. However, where not
  possible it will scale the surface of wall.
- All exposed pipes shall be painted with two coats of synthetic enamel paint and color specifications as per relevant International standards whichever is acceptable by the hospital.
- Medical gas pipeline identification tape color band identification should be applied to pipelines (a label at every 3 meters and arrow tape to identify the gas and direction of flow respectively), valves, junctions, walls etc in accordance with HTM 02-01/ NFPA 99C UL/ EN/DIN. Label Band width of 150mm shall be adequate. Letters used for marking should be not be less than 6mm high.

1.3 Master Alarm Panel

- It shall fully comply and meet with the requirements of HTM 02-01/ EN/DIN standard with CE Certificate/marked with ID number or NFPA 99 standard with UL listing and Certificate of Origin must be provided.
- Master Alarm Panel (MAP) shall monitor the Central gases, vacuum and compressed air and work or indicate abnormal conditions as specified herein.
- Designed to monitor piped gas pressure (high and low pressure on up to six services) Via Pressure Switches in Theatres, Intensive Care Units, Recovery Rooms, Private Rooms and Wards etc. and located in a position subject to continuous 24 hours observation.
- To act as a slave to another alarm within 250 meters, using a three/four core screened cable (four cores if signals are to be returned to the master unit).
- Local Area Alarms should provide indication of the condition of gas pressure (Normal, High or Low Pressure) at the point of use, by monitoring the internal pressure of the pipeline.



- . Individual pressure switches for high pressure.
- Low Pressure and Low Vacuum and each switch should be fitted with an end of line monitoring resistance.
- . Matched to the alarm panel
- Enable the alarm panel to detect any faults on the system wiring or signal transmission.
- Alarm Panel Display up to six services each with normal & two fault conditions. Visual (red flashing indicator of on and off and Audio (4Hz +/- 10% between two tones of 440 & 880 Hz, +/- 10%)
- Alarm Panel Battery Back Up will be provided within the system to enable the alarm panel to function normally in the event of mains power failure.
- The internal battery must be used to keep alarm panels operational in the event of mains power failure and should be able to provide back up to for at least four hours, exchangeable and should be rechargeable within 72 hours.
- . Designed to monitor high and low pressure from local pressure switches.
- Surface or flush format
- Muting: Temporary muting to be provided and must resound after a nominal 15- minute period and change the visual indicators from flashing to continuous, and repeating until the fault condition has been rectified. Continuous muting to allow continued muting during periods of maintenance and should reset to normal automatically after system condition returns to normal. And while it so in function it should not prevent the operation of audible signal on other alarm conditions when a fault condition arises. All muting function to subside when the system returns to normal working conditions.

#### 1.4 Medical Gas Terminal Units (Gas Outlet Points)

- It shall fully comply and meet with the requirements of HTM 02-01/ EN/DIN standard with CE Certificate/marked with ID number or NFPA 99 standard with UL listing and Certificate of Origin must be provided.
- Medical gas terminal units shall be manufactured as per international standards & quality management system. A copy of the Certificate of registration shall be provided for review.
- . Should be double lock, quick connecting and single hand operating and gas specific.
- . Terminal units shall have gas indexing geometry as per the said international standards.
- Gas specific components comprising the terminal unit second fix shall be manufactured from die-cast zinc alloy or similar hard wearing metal. Plastic components are not acceptable. It should be 100% metal.
- Terminal units socket castings shall be permanently coated with a low friction fluoric polymer for maximum reliability and service life.



The terminal unit socket die-casting shall incorporate a gas indexing pin to overcome the risk of loosening due to rough handling or abuse.

- The second fix socket shall incorporate a sheer-plane to safeguard the first fix and pipeline in the event of accidental damage or bed jacking.
- Gas specific components shall incorporate the gas identity marking permanently stamped or cast into the component surface.
- . The first six shall be all metal construction, with a brass base block and copper stub pipe.
- The first six shall incorporate an integral check valve to enable servicing of the second fix and valve seals without isolation of the gas supply.
- . Probe roller pins shall be manufactured from stainless steel.
- Wall mounted terminal units shall be provided with white ABS mounting box with matching fascia. The mounting box shall have smooth rounded corners to avoid the possibility of injury. A bezel shall be available to cover the plaster edge, provide a neat and easily to clean finish.

## 1.5 Oxygen Flow Meter with Humidifier Bottle

- It shall fully comply and meet with the requirements of HTM 02-01/ EN/DIN standard with CE Certificate/marked with ID number or NFPA 99 standard with UL listing.
- Pressure compensated to prevent back pressure build up on flow indicator.
- Durable polycarbonate flow tube with cover.
- It should be made up of anodized aluminum/brass body and control knob.
- Flow meter should have twin graduated scale which must provides precision control permanent scale graduations.
- Flow meter should be placed in the vertical position.
- It should have as per standards gauge accuracy.
- Inlet pressure 50 60 psi.
- \* The flow meters should be of 1-15 Lpm range for oxygen and with inlet pressure 50-60psi.
- \* Bubble Humidifier bottle should be unbreakable, reusable to disinfectants and complements.
- Inlet filter of stainless steel wire mesh to prevent entry of foreign particles.

### 1.6 Ward Vacuum Units

It shall fully comply and meet with the requirements of HTM 02-01/ EN/DIN standard with CE Certificate/marked with ID number or NFPA 99 standard with UL listing. It shall be provided with a copy of the Certificate of origin.

- Vacuum Regulator: it should be continuous vacuum regulator, compact, strong and ergonomic device. It should have manual adjustment of the vacuum gauge for a better visibility. Vacuum gauge should be protected by a plastic housing. It should have on/off switch- button providing a quick restoration of the pre-adjusted vacuum level. It should have Central regulation knob with a free rotation at the end of the course (impossible blocking). It should have quick adjustment. It should have vacuum level: 0-1000 m bars/kPa. It should have a device with a metal outlet tubing nipple integrated in the body of the regulator for a better safety, emergency suctions can even be processed.
- It should be supplied with a safety jar of appropriate capacity equipped with a mechanical anti-over flow safety valve and single use antibacterial plastic filter upfront. The safety jar should be made of polycarbonate, autoclavable up to 134 degree C and unbreakable. It should have a unit identifications and traceability.
- It should be light weight. Polysulphone collection jar of 2 litters with lid: it should be unbreakable and autoclavable up to 134°C must be fitted with an extremely simple anti overflow safety device, thereby ensuring easy maintenance and should be totally transparent so as to ensure perfect visibility of sucked in liquid.

### 1.7 Low Flow Vacuum Unit

- It shall fully comply and meet with the requirements of HTM 02-01/ EN/DIN standard with CE Certificate/marked with ID number or NFPA 99 standard with UL listing.
- Vacuum Regulator: It should be continuous vacuum regulator, compact, strong and Ergonomic device. It should have manual adjustment of the vacuum gauge for a better visibility. Vacuum gauge should be protected by a plastic housing. It should have on/off switch-button providing a quick restoration of the pre- adjusted vacuum level. It should have Central regulations knob with a free rotation at the end of the course (for impossibility of blocking). It should have quick adjustment. It should have vacuum levels: 2-250 mbars/kPa.
  - It should have a device with a metal outlet tubing nipple integrated in the body of the regulator for a better safety, so that emergency suction can be processed.
- It should be supplied with a safety jar of appropriate capacity with a mechanical anti-over flow safety valve and single use antibacterial plastic filter upfront. The safety jar should be made of polycarbonate, autoclavable up to 134degree C and unbreakable. It should have a unit serial number laser engaged on the body of each vacuum regulator ensuring its Identifications and traceability.
- It should be light weight.
  - Polysulphone collection Jar of 1000ml with lid: it should be unbreakable and autoclavable



upto 134° C and must be fitted with an extremely simple anti overflow safety device, thereby ensuring easy maintenance. Should be totally transparent, as to they ensure perfect sucked in liquid visibility.

#### Note:

- The sizes are approximate and quantities are as per BOQ. Minor variations in sizes shall be acceptable, subject to prior approval of the committee authorized by the competent authority of Pt. B. D. Sharma University of Health Sciences, Rohtak. All of the above equipments should be as per the said standards.
- 2. Manufacturer's Authorization certificate in favor of the bidder for Medical Gas Pipeline System equipment should be attached with the offer. In addition to the above mentioned equipment, if the contractor thinks it necessary to include any other equipment, then he may procure it after approval of competent authority of Pt. B. D. Sharma, University of Health Sciences, Rohtak.

IN ADDITION TO THE ABOVE, FOLLOWING ALLIED WORKS FOR INSTALLATION AND COMMISSIONING OF MEDICAL GAS PIPELINE SYSTEM FOR OLD HOSPITAL BUILDING AT PT. B. D. SHARMA POST GRADUATE INSTITUTE OF MEDICAL SCIENCES, ROHTAK.

#### FOLLOWING ARE THE SOLE RESPONSIBILITIES OF THE CONTRACTOR:

- 1. Bidder must take into consideration in its bid, costs to be incurred for any additional work pertaining to Civil, Electrical, Mechanical and any other protections relevant as per State/Central Govt. regulation/local authority, Furniture, Servo stabilizers, U.P.S. Etc. required for successful installation testing and commissioning of the system and the offered price should include all such costs, each Schedule is to be considered a package in itself and contractor to execute the order package on a "Turnkey Basis".
- Providing fixing of Electrical Gadgets like ELCB, MCB, Light Points, Power points, etc in the Medical Gas Pipeline System.
- Installation of MCB, ACB, ELCB & OCB of Havell/Siemens/L&T/Schneider etc. for Control Panel for Medical Gas Pipeline System.
- 4. Installation of all electrical cabling must be of IS: 1554 (As per latest amendment) standard and wiring as per IS: 732 standard and proper earthing of all Medical Gas Pipeline System and other electrical instrument and accessories in the Medical Gas Pipeline System as per standard guidelines of BIS.
- All the items supplied should be of reputed make as approved by the committee authorized by the competent authority of Pt. B. D. Sharma University of Health Sciences, Rohtak

1/00m

201

#### BOQ (PART-A)

BOQ FOR ADITIONAL REQUIRMENT AT OLD HOSPITAL BUILDING OF PT. B. D. SHARMA POST GRADUATE INSTITUTE OF MEDICAL SCIENCES, ROHTAK.

Sr. No.	Item	Qty (Unit) (Approx)	Rate (Rs.) (Approx.)	Amount(Rs.) (Approx.)
1	Medical Gas Pipe System	THE RESIDENCE		
	22mm OD x 0.9mm (minimum)thick	620 Mtr.	787/-	487940
H	15mm OD x 0.7mm (minimum)thick	788 Mtr.	525/-	413700
III	12mm OD x 0.7mm (minimum)thick	187 Mtr.	414/-	77418
2	Gas Outlet Points/Terminal Unit and pendants: Supply Gas outlet points for oxygen, Nitrous Oxide, Medical A Technical specification	installation, to ir-4 Bar/7 Bar	esting and co and Vacuum	mmissioning of as per
1	Oxygen	125 Nos.	3656/-	457000
11	Vacuum	125 Nos.	3656/-	457000
3	Line Isolation Valves			
1	15 mm ball valve	13 Nos.	10967/-	142571
11	22 mm ball valve	13 Nos.	12708/-	165204
4	Oxygen Flow meter with Humidifier Bottle:- Supply, Installation, testing and commissioning of oxygen flow meter with humidifier bottle 0-15 Litres as per technical	125 Nos.	4874/-	609250
	specifications	See		
		10 Nos.	117855/-	1178550
5	Area line pressure medical gas alarm-1 gas + vacuum  Ward Vacuum Unit:- Supply, Installation testing and commissioning of ward suction unit as per technical specifications.	10 Nos. 125 Nos.	117855/- 13404/-	1178550 1675500
6	Area line pressure medical gas alarm-1 gas + vacuum  Ward Vacuum Unit:- Supply, Installation testing and commissioning of ward suction unit as per technical specifications.	125 Nos.	13404/-	1675500
	Area line pressure medical gas alarm-1 gas + vacuum  Ward Vacuum Unit:- Supply, Installation testing and commissioning of ward suction unit as per technical			The state of the s

Note: i) The number and quantity can be increased/decreased or added/deleted as per requirements at the time of installation. The decision of the competent authorities of PT.B.D.S. UHS, Rohtak is final and is binding on the contractor.

ii) For copper pipes, the rates may be quoted/calculated at the price of per 100 meter.

40hm J. Q. J. A. S.

## Specification for Anaesthesia Machine (Work Station High End)

- Anaesthesia machine with anticorrosive body with integrated advance ventilator.
- Should have anaesthesia machine, monitor, ventilator and vaporizer of same mark.
- System components should be FDA and CE certified.
- Satisfactory work performance certificate from Govt. Institution or 500 bedded hospital.
- Sturdy construction and design mounted on anti-static wheels, with break system.
   One or more drawers for storing accessories.
- Should have pipelines attachment for oxygen, nitrous oxide and compressed air with sufficient length of pipelines for connection to the central outlets.
- 7 Should have yoke assembly for oxygen and prefembly nitrous oxide with pin index system.
- 8 Should have O2, N2O and Air Pressure Gauges (separate for pipeline & cylinder both).
- Pneumatic/ Electronic Hypoxic Guard.
- Oxygen flow meter, Analog/ Digital, range starting from 0.1 liters per minute or less up to at least 10 litres per minute.
- Nitrous oxide flow meter, Analog/ Digital, range starting from 0.1 liters per minute or less up to at least 10 litres per minute.
- Air flow meter, Analog/ Digital, range starting from 0.1 liters per minute or less up to at least 10 litres per minute.
- Should have emergency oxygen flush device.
- 14. Should have auxiliary oxygen flow meter.
- Provision for mounting two vaporizers, with selectable interlock mechanism to prevent the use of more than one vaporizer at a time.
- Vaporizer shall be of latest technology, concentration calibrated type, variable bypass or heated blender or equivalent.
- Oxygen safety and auto cut-off with N2O and O2 flow meter with audiovisual alarm.
- Durable master switch to put the machine in the on or off position.
- There should be digital control and display for oxygen & electronic pneumatic gas mixing with Virtual Flow Meter.
- Machine should provide 25% or more of oxygen when an anaesthetic gaseous mixture is in use.
- Should be able to hold two selectatec vaporizers (Isoflurance, Sevoflurane) to be provided with each machine simultaneously. Vaporizers should be maintenance free.
- CO<sub>2</sub> absorber system with the following features:-
  - Integrated reusable/autoclavable breathing system with fewer connections, low circuit volume, suitable for low flow anaesthesia.
  - (b) Breathing circuit circle mode with facility to convert to open circuit.
  - (c) Single/Double canister.
  - (d) Re-useable Autoclavable.
  - (e) Bag to ventilator switch.
  - (f) Canister capacity of 0.8 kg or more.
  - (g) Should have switch to bypass the canister during clinical cases to change sodalime.

artale

o Vale No

- 23. APL valve assembly and Bag mount should be conveniently placed.
- 24. Should have integrated battery back up of 60 minutes.
- 25. The monitor should have the following:-
  - (a) A modular configurable patient monitor for adult, paediatric and neonatal patient.
  - (b) Should have atleast 17"or more TFT colour display with atleast 08 waveforms at a time.
  - (c) Should be touch screen.
  - (d) Should be able to measure the following parameters:-
  - (e) 3 & 5 lead ECG with electrocautery & defibrillator filter with ST Segment & arrhythmia detection with analysis.
  - (f) Respiration, SPO<sub>2</sub>, minimum 2 temperature.
  - (g) NIBP, minimum 21BP, ETCO<sub>2</sub>
  - (h) Multi Gas analysis with auto detection of all anaesthetic agents.
  - (i) Integrated BIS/entropy Monitoring.
  - (j) Should be able to automatically detect and calculate MAC of all anaesthetic gases.
  - (k) Should be able to calculate and display FiO2
  - Should have graded audio and visual alarms for all monitored and displayed parameters:
  - (m) Should have automatic graphic and tabular Trends of all monitored parameters for atleast 48 hours.
  - Inbuilt battery Back- up Li ion Battery of 1 hour or more.
- 26. Microprocessor Controlled ventilator suitable to be used for adult ,pediatric and neonate.
  - Should be electronically controlled.
  - (b) It should have coloured screen.
  - (c) Should include all advanced modes ventilation including volume control, pressure control, SIMV, pressure support and provision of PEEP.
  - (d) Inbuilt protection in ventilator against barotraumas/ volutrauma
  - (e) Ventilator should be able to compensate for circuit compliance, resistance and minor leak.
  - Ventilator should be capable of low-flow anesthesia.
  - (g) Provision for connection to the waste gas scavenging system.
  - (h) Ventilator software should be capable of upgradation/updation
  - Tidal volume range from 20ml to 1200ml or more.
  - (j) Major monitored and display parameters shall be but not limited to: Tidal volume, Respiration rate, I/E ratio, Inspiration pressure, Pressure limit, inspiration time, Expiration time, Airway pressure mean and peak, flow and others.
  - (k) Oxygen sensors Should be paramagnetic
  - Tidal volume range preferably from 10ml to 1200ml or more.
  - (m) Respiratory rate from 4 to 80 or more.
  - (n) I:E ratio

Shar

- 27. Electrical Specifications
  - Electrical safety IEC- 60601/IS-13450 (a)
- Should be operational in minimum or more of the range. 28.
  - Temperature: 10° to 35° C
  - Humidity: 15 to 95% relative humidity (non-condensing) per IEC (b)
- The machine should be supplied with the following accessories:-29.
  - ECG Cable 2 nos (a)
  - Reusable SPO2 Sensors; 2 each for Adult, Pediatric & Neonatal.1 ear probe (b) Each.
  - NIBP Cuff: 2 each for Adult, Paediatric & Neonatal. (c)
  - IBP Transducers: Disposable 10 Nos. (d)
  - (e) IBP Cable: 2 Nos.
  - BIS Electrode: 10 Nos. (f)
  - Reusable autoclavable Breathing circuit: 2 nos each for Adult & Paediatric. (g)
  - Vaporizer: 1 each of Iso and Sevo with each machine. 1 Vapouriser of (h) Desflurane
  - Sufficient length of all cables be provided. (i)
- Warranty of 3 years with subsequent CMC for 5 years to be provided. 30.

These specifications are generalised in nature and not company specific.

(Dr. Savita Saini)

Sr. Prof.

Sr. Prof.

Sr. Prof.

Prof.

(Dr. Nandita Kad)

Prof

(Dr. Kirti Kshetrapal) (Dr. Prashant Kumar)

Prof Prof

(Dr. Sarla Hooda)

Sr. Prof & Head

Deptt. of Anaesthesiology Pt. BDS PGIMS, Rohtak



## Portable Colour Doppler Ultrasound Unit for ICU.

A state of art fully digital, compact portable Colour Doppler Ultrasound machine (weight <7 kg) is required with following technical features.

- The unit must be compact, portable and lightweight, weighing less than 7 kg including batteries.
- Imaging modes Real time 2D, Colour Doppler, Power Doppler, Pulsed wave Doppler, Continuous wave Doppler (on all cardiac transducers), Tissue Doppler Pulsed Wave Doppler (TDI PW) must be available.
- Unit should be able to give very high image quality with advance technologies like compound imaging for better cardiac contrast resolution, tissue differentiation and edge detection, equivalent to high end cart based systems.
- System should be able to support speckle reduction imaging for better tissue differentiation and edge enhancement
- The system shall have the ability to enhance tissue margins and improve contrast resolution by reducing artifacts and improving visualization of texture patterns & needle tip within the image
- System should have both online (Read) as well as offline(Write) zoom facility
- Imaging modes of Real time 2D, Colour Doppler, Pulsed wave Doppler, Continuous wave Doppler,
   Power Doppler must be available on all cardiac transducers.
- System must have fast start up to scanning in less than 30 seconds from off condition, for use in critical and emergency situations.
- System should support transducer technologies like phased array, convex, linear, TEE etc.
- 10. Cine memory on all modes.
- The system shall process a dynamic range that is at least 150db. The system must be capable of display at a maximum depth of 35 cm.
- The system must have a dedicated cardiac calculation packages with PISA, TDI calculation packages, vascular calculations package.
- Unit must be sturdy, resistant to breakage & damage on fall/ hit against the wall or hard surface for out of the hospital use.
- 14. Flat LCD/ TFT monitor of at least 10 inches with flicker free image.
- Alphanumeric soft keys keyboard with easy access scans controls, facility to sanitize the system Feyboard to avoid cross contamination.

Dr. Dhruss Andrithun

Senior Regulent
Department of PCCM

Department of PCCN PGIMS, ROHTAK

- 16. The system must have the ability to function by AC/DC or battery power with the same degree of functionality, the battery life (run time) shall be al least1 (One) hours, this need to be demonstrated.
- 17. The system must have archive capability for storage and retrieval of images and clips data.
- 18. Data Transfer facility should be available as standard, to transfer images etc. easily onto another system/computer etc.
- 19. System should posses' software for Enhanced Needle Visualization to track the needle clearly at steep angles during the procedures while maintaining striking image quality of the target structures and the surrounding anatomy with simple On/Off functionality. This Facility should be available on both High frequency Linear and Curvilinear probes for superficial as well as deeper blocks.
- 20. The system shall support the all DICOM functionality, Storage, Print, and Work List, also ready to connect to PACS.
- 21. The manufacture shall provide a loaner system in case of failure of system.
- 22. The equipment should be mountable on trolley & locking mechanism should be inbuilt into the trolley for safety & security of the system.
- 23. Trolley should be from original manufacturer for the machine with facility for hanging of probes.

#### Transducers to be supplied as standard

- 1. 6-13 MHz multi-frequency, broadband linear array transducer for vascular, nerve imaging with less then 40 mm size for vascular access, small parts, vascular, musculoskeletal Interscalene, Supraclavicular, Axillary, Musculocutaneous, Popliteal, Saphenous. Higher frequency will be preferred.
- 2. 2-5 MHz multi-frequency, broadband phased array transducer for cardiac, abdominal, FAST, Imaging.
- 3. 2-5 MHz multi-frequency broadband curved array transducer for general purpose, abdominal, deep nerve access Specially Cellac, Sciatic nerve, Epidural, Subgluteal & abdominal applications

ESSENTIAL REQUIREMENT: The firm must have minimum number of 10 installations of the same model in India, attach list of installations, and also provide performance certificates.

WARRANTY: The unit, transducers and all accessories should be covered with comprehensive onsite warranty for five years commencing from the date of issue of installation certificate.

## <u>Item sl. no. 22</u> RADIOGRAPHY UNIT- 500mA

<ol> <li>Generator:         <ul> <li>Generator should be high frequency/inverter type for constant of controlled.</li> <li>Output 50 KW or more.</li> <li>KV range 40 KV – 125 KV or more.</li> </ul> </li> <li>Output at 100 KV should be 600 mAs or more.</li> <li>It should have digital display of KV &amp; mAs.</li> <li>It should have over loading protection.</li> <li>X – Ray Tube, Collimator &amp; Column Stand:         <ul> <li>The x-ray tube should be rotating anode high speed, compatible must have dual focus. Focal spots of following sizes:</li></ul></li></ol>	utput & Microprocessor
<ul> <li>controlled.</li> <li>Qutput 50 KW or more.</li> <li>KV range 40 KV – 125 KV or more.</li> <li>Output at 100 KV should be 600 mAs or more.</li> <li>It should have digital display of KV &amp; mAs.</li> <li>It should have over loading protection.</li> <li>X – Ray Tube, Collimator &amp; Column Stand:</li> <li>The x-ray tube should be rotating anode high speed, compatible must have dual focus. Focal spots of following sizes: <ul> <li>Large Focus: 1.2/2.0 mm or better.</li> <li>Small Focus: 0.6/1.0 mm or better.</li> <li>Tube with anode heat storage capacity 300 KHU or more.</li> </ul> </li> <li>Motorized collimator having additional filters (for Dose Reductifor the light</li> <li>Counterbalanced floor/floor to ceiling stand with rotation of both with electromagnetic locking system for smooth positioning.</li> <li>X – Ray Table: <ul> <li>Horizontal table with floating table top. It should be able to take or more.</li> </ul> </li> <li>It should have transverse ± 10 cm or more and longitudinal move with electromagnetic brakes.</li> </ul>	
<ol> <li>KV range 40 KV – 125 KV or more.</li> <li>Output at 100 KV should be 600 mAs or more.</li> <li>It should have digital display of KV &amp; mAs.</li> <li>It should have over loading protection.</li> <li>X – Ray Tube, Collimator &amp; Column Stand:</li> <li>The x-ray tube should be rotating anode high speed, compatible must have dual focus. Focal spots of following sizes:         <ul> <li>Large Focus:</li> <li>1.2/2.0 mm or better.</li> <li>Small Focus:</li> <li>0.6/1.0 mm or better.</li> <li>Tube with anode heat storage capacity 300 KHU or more.</li> </ul> </li> <li>Motorized collimator having additional filters (for Dose Reductifor the light</li> <li>Counterbalanced floor/floor to ceiling stand with rotation of both with electromagnetic locking system for smooth positioning.</li> <li>X – Ray Table:</li> <li>Horizontal table with floating table top. It should be able to take or more.</li> <li>It should have transverse ± 10 cm or more and longitudinal move with electromagnetic brakes.</li> </ol>	
<ol> <li>Output at 100 KV should be 600 mAs or more.</li> <li>It should have digital display of KV &amp; mAs.</li> <li>It should have over loading protection.</li> <li>X - Ray Tube, Collimator &amp; Column Stand:</li> <li>The x-ray tube should be rotating anode high speed, compatible must have dual focus. Focal spots of following sizes:         <ul> <li>Large Focus:</li> <li>1.2/2.0 mm or better.</li> <li>Small Focus:</li> <li>0.6/1.0 mm or better.</li> <li>Tube with anode heat storage capacity 300 KHU or more.</li> </ul> </li> <li>Motorized collimator having additional filters (for Dose Reductifor the light</li> <li>Counterbalanced floor/floor to ceiling stand with rotation of both with electromagnetic locking system for smooth positioning.</li> <li>X - Ray Table:</li> <li>Horizontal table with floating table top. It should be able to take or more.</li> <li>It should have transverse ± 10 cm or more and longitudinal move with electromagnetic brakes.</li> </ol>	
<ol> <li>It should have digital display of KV &amp; mAs.</li> <li>It should have over loading protection.</li> <li>X - Ray Tube, Collimator &amp; Column Stand:</li> <li>The x-ray tube should be rotating anode high speed, compatible must have dual focus. Focal spots of following sizes:         <ul> <li>Large Focus:</li> <li>1.2/2.0 mm or better.</li> <li>Small Focus:</li> <li>0.6/1.0 mm or better.</li> <li>Tube with anode heat storage capacity 300 KHU or more.</li> </ul> </li> <li>Motorized collimator having additional filters (for Dose Reducti for the light</li> <li>Counterbalanced floor/floor to ceiling stand with rotation of both with electromagnetic locking system for smooth positioning.</li> <li>X - Ray Table:</li> <li>Horizontal table with floating table top. It should be able to take or more.</li> <li>It should have transverse ± 10 cm or more and longitudinal move with electromagnetic brakes.</li> </ol>	
<ol> <li>It should have over loading protection.</li> <li>X - Ray Tube, Collimator &amp; Column Stand:</li> <li>The x-ray tube should be rotating anode high speed, compatible must have dual focus. Focal spots of following sizes:         <ul> <li>Large Focus: 1.2/2.0 mm or better.</li> <li>Small Focus: 0.6/1.0 mm or better.</li> <li>Tube with anode heat storage capacity 300 KHU or more.</li> </ul> </li> <li>Motorized collimator having additional filters (for Dose Reductifor the light</li> <li>Counterbalanced floor/floor to ceiling stand with rotation of both with electromagnetic locking system for smooth positioning.</li> <li>X - Ray Table:</li> <li>Horizontal table with floating table top. It should be able to take or more.</li> <li>It should have transverse ± 10 cm or more and longitudinal move with electromagnetic brakes.</li> </ol>	
<ol> <li>It should have over loading protection.</li> <li>X - Ray Tube, Collimator &amp; Column Stand:</li> <li>The x-ray tube should be rotating anode high speed, compatible must have dual focus. Focal spots of following sizes:         <ul> <li>Large Focus: 1.2/2.0 mm or better.</li> <li>Small Focus: 0.6/1.0 mm or better.</li> <li>Tube with anode heat storage capacity 300 KHU or more.</li> </ul> </li> <li>Motorized collimator having additional filters (for Dose Reductifor the light</li> <li>Counterbalanced floor/floor to ceiling stand with rotation of both with electromagnetic locking system for smooth positioning.</li> <li>X - Ray Table:</li> <li>Horizontal table with floating table top. It should be able to take or more.</li> <li>It should have transverse ± 10 cm or more and longitudinal move with electromagnetic brakes.</li> </ol>	
<ol> <li>X - Ray Tube, Collimator &amp; Column Stand:         <ul> <li>The x-ray tube should be rotating anode high speed, compatible must have dual focus. Focal spots of following sizes:</li></ul></li></ol>	
<ol> <li>The x-ray tube should be rotating anode high speed, compatible must have dual focus. Focal spots of following sizes:         Large Focus: 1.2/2.0 mm or better.         Small Focus: 0.6/1.0 mm or better.         Tube with anode heat storage capacity 300 KHU or more.     </li> <li>Motorized collimator having additional filters (for Dose Reducti for the light     </li> <li>Counterbalanced floor/floor to ceiling stand with rotation of both with electromagnetic locking system for smooth positioning.     </li> <li>X - Ray Table:         <ol> <li>Horizontal table with floating table top. It should be able to take or more.</li> </ol> </li> <li>It should have transverse ± 10 cm or more and longitudinal move with electromagnetic brakes.</li> </ol>	
must have dual focus. Focal spots of following sizes:  Large Focus: 1.2/2.0 mm or better.  Small Focus: 0.6/1.0 mm or better.  Tube with anode heat storage capacity 300 KHU or more.  Motorized collimator having additional filters (for Dose Reducti for the light  Counterbalanced floor/floor to ceiling stand with rotation of both with electromagnetic locking system for smooth positioning.  D. X – Ray Table:  Horizontal table with floating table top. It should be able to take or more.  It should have transverse ± 10 cm or more and longitudinal move with electromagnetic brakes.	with the generator and
Small Focus: 0.6/1.0 mm or better.  Tube with anode heat storage capacity 300 KHU or more.  Motorized collimator having additional filters (for Dose Reducti for the light  Counterbalanced floor/floor to ceiling stand with rotation of both with electromagnetic locking system for smooth positioning.  D. X – Ray Table:  Horizontal table with floating table top. It should be able to take or more.  It should have transverse ± 10 cm or more and longitudinal move with electromagnetic brakes.	· ·
Tube with anode heat storage capacity 300 KHU or more.  Motorized collimator having additional filters (for Dose Reducti for the light  Counterbalanced floor/floor to ceiling stand with rotation of both with electromagnetic locking system for smooth positioning.  The improvement of the improvement	
<ol> <li>Motorized collimator having additional filters (for Dose Reducti for the light</li> <li>Counterbalanced floor/floor to ceiling stand with rotation of both with electromagnetic locking system for smooth positioning.</li> <li>X - Ray Table:         <ol> <li>Horizontal table with floating table top. It should be able to take or more.</li> </ol> </li> <li>It should have transverse ± 10 cm or more and longitudinal move with electromagnetic brakes.</li> </ol>	
for the light  Counterbalanced floor/floor to ceiling stand with rotation of both with electromagnetic locking system for smooth positioning.  D. X – Ray Table:  Horizontal table with floating table top. It should be able to take or more.  It should have transverse ± 10 cm or more and longitudinal move with electromagnetic brakes.	
<ol> <li>Counterbalanced floor/floor to ceiling stand with rotation of both with electromagnetic locking system for smooth positioning.</li> <li>X - Ray Table:         <ol> <li>Horizontal table with floating table top. It should be able to take or more.</li> </ol> </li> <li>It should have transverse ± 10 cm or more and longitudinal move with electromagnetic brakes.</li> </ol>	on), auto shut provision
<ul> <li>with electromagnetic locking system for smooth positioning.</li> <li>D. X – Ray Table: <ol> <li>Horizontal table with floating table top. It should be able to take or more.</li> <li>It should have transverse ± 10 cm or more and longitudinal move with electromagnetic brakes.</li> </ol> </li> </ul>	
<ul> <li>D. X – Ray Table:</li> <li>1. Horizontal table with floating table top. It should be able to take or more.</li> <li>2. It should have transverse ± 10 cm or more and longitudinal move with electromagnetic brakes.</li> </ul>	tube as well as column
<ol> <li>Horizontal table with floating table top. It should be able to take or more.</li> <li>It should have transverse ± 10 cm or more and longitudinal move with electromagnetic brakes.</li> </ol>	
<ol> <li>Horizontal table with floating table top. It should be able to take or more.</li> <li>It should have transverse ± 10 cm or more and longitudinal move with electromagnetic brakes.</li> </ol>	
or more.  2. It should have transverse ± 10 cm or more and longitudinal move with electromagnetic brakes.	patient load of 150 Kg
2. It should have transverse $\pm$ 10 cm or more and longitudinal move with electromagnetic brakes.	Y
with electromagnetic brakes.	ements + 35 cm or more
<u> </u>	
3. The table should be CE certified.	
4. It should be provided with bucky which can hold all standard	sizes of cassettes upto
14"x17".	1
5. Bucky should have a grid ratio 12:1 or more with 40 lines per cm	•
E. Vertical Bucky Stand:	
1. Vertical Bucky Stand with option of Chest Radiography without	grid. It should be able to
take up cassettes of different sizes up to 14"x17".	
<b>F. Essential Accessories:</b> The following essential accessories to be	provided with the unit.
1. Servo Voltage stabilizer of suitable Capacity with spike suppr	essor. The make of the
voltage stabilizer should be specified.	
2 Lateral cassette holder – One.	
3. One split AC of 2.0 Ton capacity each with suitable voltage stabi	ilizer should be supplied
(Optional).	11
4. Two Lead Free Aprons of Light Weight with each X-ray M	Tachine may be quoted
optionally	
5. One Cassette Pass Box of Lead equivalent 2mm with each n	nachine may be quoted
optionally	
6. One LED View Box of two panel may also be quoted optionally	with each machine.
H. Warranty:	
Warranty of 24 months of all parts as well as accessories and	auxiliary units supplied
with the main equipment including x – ray tube.	
I. C.M.C.:	
C.M.C. for 8 years for whole equipment including labour cost,	
supplied with the unit like A.C. etc. and x-ray tube.	, spare cost, accessories
J The unit should have Type Approval of AERB & IEC/CE/FDA	, spare cost, accessories
Manufacturing firm should be ISO approved.	

K	In case of imported item, the firm should get the <b>third party inspection</b> done before dispatch of the equipment at its own cost, certifying that the equipment is brand new and as per NIT/specifications.
L	The company should provide lay out plan and QA Test Report for Registration in AERB
M	The company shall construct the protection chamber with 2'x2' Lead Glass Window of 2mm lead equivalent.

Certified that the specifications are generalized in nature.

## **Payment and Supply**

The price should include the cost of installation like internal wiring of the room with copper and fixing of the beams etc. for installation. The department would provide only three phase power supply in the room. The rest of the work will be done by the firm on "turnkey basis" including rails for floor to ceiling column stand etc., if required. Earthing to be provided by the firm, if required.

## Note:

- 1. Manufacturing firm must have established Centers and offices with available spare parts in Haryana/Delhi/Chandigarh and trained engineer for prompt after sales service.
- 2. Firm must have installation of X-Ray equipments in North India. The firm/manufacturer should submit the list of installation of X-Ray equipments and their certificate of satisfactory performance from reputed Government hospital at least 3 Hospitals.
- 3. Total equipment should be guaranteed for trouble free performance and defective material or workmanship including free replacement of X-Ray tube for two (2) years from the date of Installation.
- 4. The above specifications are bare minimum, higher specification may be given added weightage, if considered useful by the committee.
- 5. Rates should be FOR destination.
- 6. CMC should be furnished for 8 years after expiry of guarantee period of 2 years for the whole system.
- 7. During the guarantee period/CMC, the firm will provide four quarterly preventive maintenance visits and attend to unlimited number of breakdown calls.
- 8. Service charges will not be paid in advance. It will be paid quarterly after satisfactory service.
- 9. CMC shall be renewed every year.

## SPECIFICATION FOR HIGH FREQUENCY MOBILE X-RAY UNIT

- X-Ray generator should be capable of giving 100mA at 100KV
- Generator should be of 10KW or more capacity, high frequency and microprocessor controlled.
- Maximum range should be 40-100 KV or more in 1 KV/2KV step for Radiography: Digital Display of parameters should be available.
- It should be capable of delivering upto 100 mAs of more in different steps.
- It should have a dual focus rotating anode tube with maximum output up to at least 10 KW or more.
- Focal Spot size should be 2.0 mm or less. Anode heat storage capacity of X-Ray tube should be 100 KHU or more.
- Tube arm should have electromagnetic locking facility. There should be inbuilt
  deadman break. There should be cassette storage box to store upto 10 cassette of 14"
  x 17".
- The X-Ray unit should have Type Approval from AERB & IEC/CE/FDA for radiation protection. Manufacturing firm should be ISO approved.
- In case of imported item, the firm should get third party inspection done.
- Manufacturing firm must have established centers and offices with available spare parts in Haryana/Delhi/Chandigarh and trained Engineers for prompt after sales service.
- Firm must have installation of X-Ray machine in North India. The firm should submit the list of installation of X-Ray machine and their certificate of satisfactory performance from at least three Govt. Hospital/Institute.
- Total equipment should be guaranteed for trouble free performance and defective material or workmanship including free replacement of X-Ray tube for two years (2 years) from the date of installation.
- The above specification are bare minimum higher specification may be given added weight-age, if considered useful by the committee.
- Rate should be FOR destination.
- CMC should be furnished for 8 years after expiry of guarantee period of 2 years for the whole system.
- During the guarantee period/CMC, the firm will provide four quarterly preventive maintenance visits and attend to unlimited number of breakdown calls.
- CMC will be renewed every year. Service charges will not be paid in advance. It will be paid quarterly after satisfactory service.
- · 2 lead free aprons with each unit.
- The company should provide Q.A. test report for registration in AERB.
- The firm should supply combo cassette with appropriate grid of size 12" x 15", 14" x 17".

Senior Professor, Dept of Padiodiagnosis Pt. B.D.S. PGIMS ROHTAK Professor,
Dept\of Radiodiagnosis
Pt. B.D.S. PGIMS
ROHTAK

Page No. 100

Professor,
Dept. of Sacrodiagnosis
Pr. B.D.S. PGIMS
ROHTAK

## **Non-Invasive Ventilator**

The unit shall be capable of being stored continuously in ambient temperature of 0-50deg C and relative humidity of 15-90%

- 1 IPAP 4 to 30 cm
- 2 EPAP 4 to 25 cm
- 3 Breath rate up to 4 to 30 BPM with spontaneous for time mode
- 4 Timed inspiration 0.5 to 3.0 sec
- 5 Rise Time 100 to 600 m sec
- 6 System should be supplied with all reusable accessories
- Power input to be 220-240VAC, 50Hz fitted with Indian plug
- 8 UPS of suitable rating with voltage regulation, spike protection and maintenance free batteries for 60 minutes back up
- 9 Should be USFDA or European CE approved product..
- 10 Comprehensive training for lab staff and support services till familiarity with the system
- 11 User/Technical/Maintenance manuals to be supplied in English.
- 12 List of important spare parts and accessories with their part number and costing.
- List of Equipment available for providing calibration and routine Preventive Maintenance Support, as per manufacturer documentation in service/technical manual.
- 14 Certificate of calibration and inspection
- Log book with instructions for daily, weekly, monthly and quarterly maintenance checklist. The job description of the hospital technician and company service engineer should be clearly spelt out.
- 16 Leakage compensation.
- 17 Mode:- Spontaneous: Pressure support, CPAP.

### **Mandatory: Pressure control**

- Proportional assist or pressure support with volume guarantee or an equivalent mode.
- 19 Should be able to deliver oxygen concentration from 21-100%.

## Item sl. no. 25

#### Portable Colour Doppler Echocardiography System

- 1. It should be a State of the art Digital Technology System & should be cable of performing Imaging applications like Adult, Paeditric Echo Cardio Graphy, Musculoskeletal, Small parts, Urology, Vascular, Transcranial imaging..
- 2. The system should incorporate facility for High-resolution 2D, M Mode, PW, CW, Colour Flow Imaging, Colour Power Angio Imaging, Directional Colour Power Doppler Imaging modes. System should have Triple Mode simultaneity, all three modes (2D, Colour& Doppler Modes simultaneously).
- 3. The system should have Colour compare mode, Colour / Colour Power Mode and the normal grayscale mode, side-by-side or equivalent.

4. The equipment should have minimum 1024 Digital Processing Channels or more.
5. The system should have minimum 256 Grayscales or more.
6. All transducers should have Broad Bandwidth Beam former technology for extreme High
Resolution 2D Imaging. Frequency range of Transducers should be 1 to 15 Mhz or more. This
should be available without the need for frequency switching.
7. The system should have Pulse Inversion Harmonic Imaging for hard to image patients.
7. The system should have I uise inversion Harmonic imaging for hard to image patients.
8. System should support Trapezoidal imaging on liner probe or equivalent
9. System should support extended field of view imaging or equivalent.
10. Easility for independent steering of D made and Colour heart on lines much
10. Facility for independent steering of B mode and Colour beam on liner probe
11. The content shall granide 200 dD and the fall time in most in
11. The system shall provide 200 dB or more full time input dynamic range
10.0
12. System should have Pan Zoom facility on live and freeze images
13. Should have one touch image optimization & automatic real-time Doppler tracing
14. System should be new generation ergonomically designs to curve minimum injury to the
operator.
15 The section decided have a section of the sectio
15. The system should have an easy to use control panel, Should have an alphanumeric keyboard with keys and status display.
Reyboard with keys and status display.
16. The system should have facility for gain adjustments using slide pot controls in both
directions including the lateral direction for excellent Image quality or equivalent.
uncertains including the lateral uncertain for execution image quanty of equivalent.
17. The system should be able to support at <b>least two or more</b> Transducers.
17. The system should be able to support at least two of more Transacters.
18. System should have a High resolution Non-Interlaced TFT Monitor of 15 inches or more.
18. System should have a ringh resolution from interfaced 11 1 Womtor of 13 menes of more.
10. System should have Image Management facility with facility for direct storage of Images
19. System should have Image Management facility with facility for direct storage of Images and loops in the Hard Disk Drive and also thumbnail review to view & edit Images, loops and
also reports.
20. Storage-should have >2,00,0000 image storage facility in the hard disk drive. Should have
inbuilt hard disk for image storage
21. System should have USB ports.
S TO THE THE STATE OF THE STATE

- 22. Should have direct connectivity to Inkjet printer for printing images & report
- 23. The system should have automatic quantification of Doppler parameters to display user-selected measurements.
- 24. The system should have extensive Calculation software package for general measurement, Ob/Gyn, Cardiac, Vascular, etc.
- 25. Machine should be European CE or US FDA approved

## Equipment with above features to be offered with the following Broad Bandwidth Probes

- Linear Array Transducer with frequency range between 3 to 12 Mhz with tissue harmonic imaging will be preferred
- Phased Array Probe with frequency range between 2 to 4 Mhz for Adult Cardiac & Transcranial Imaging applications.
- Phased Array Probe with frequency range between 3 to 8Mhz for Paed. Cardiac Imaging applications.
- B/w Thermal Printer of latest model.
- Colour inkjet Printer for direct printing of Images from the system.
- Online UPS of 2 KVA or more rating of **reputed brand** should be provided with the system

#### GENERAL TECHNICAL SPECIFICATIONS

### **GENERAL POINTS:**

## 1. Warranty:

- a) Comprehensive Warranty as per Conditions of Contract of the TE document for complete equipment (including Batteries for UPS, other vacuumatic parts wherever applicable) Warranty period will start from the date of installation, commissioning and Turnkey Work from the date of satisfactory installation, commissioning, trial run & handing over of equipment to Hospital/ Institution/ Medical College.
- b) 98% up time Warranty of complete equipment with extension of Warranty period by double the downtime period on 24 (hrs) X 7 (days) X 365 (days) basis.
- c) All software updates should be provided free of cost during Warranty period.

#### 2. After Sales Service:

After sales service centre should be available at the city of Hospital/Institution/Medical College on 24 (hrs) X 7 (days) X 365 (days) basis. Complaints should be attended properly, maximum within 8 hrs. The service should be provided directly by Tenderer/Indian Agent. Undertaking by the Principals that the spares for the equipment shall be available for at least 10 years from the date of supply.

### 3. Training:

On Site training to Doctors/ Technicians/ staff is to be provided by Principal/ Indian Agents (if they have the requisite know-how) for operation and maintenance of the equipment to the satisfaction of the consignee. The same will be in line with the training modalities as specified in general technical specification.

- 4. Annual Comprehensive Maintenance Contract (CMC) of subject equipment with Turnkey:
  - a) The cost of Comprehensive Maintenance Contract (CMC) which includes preventive maintenance including testing & calibration as per technical/ service /operational manual of the manufacturer, labour and spares, after satisfactory completion of Warranty period on yearly basis for complete equipment (including Batteries for UPS, other vacuumatic parts wherever applicable) and Turnkey (if any). The supplier shall visit each consignee site as recommended in the manufacturer's technical/ service /operational manual, but at least once in six months during the CMC period
  - b) The cost of CMC must be quoted along with taxes applicable on the date of Tender Opening. The taxes to be paid extra, to be specifically stated. In the absence of any such stipulation the price will be taken inclusive of such taxes and no claim for the same will be entertained later.
  - c) Cost of CMC will be added for Ranking/Evaluation purpose. The same will be taken at Net Present Value with a 10% discounting factor each year.
  - d) The payment of CMC will be made on six monthly basis after satisfactory completion of said period, duly certified by end user on receipt of bank guarantee for 2.5 % of the cost of the equipment as per Section XV valid till 2 months after expiry of entire CMC period.
  - e) There will be 98% uptime warranty during CMC period on 24 (hrs) X 7 (days) X 365 (days) basis, with penalty, to extend CMC period by double the downtime period.
  - f) During CMC period, the supplier is required to visit at each consignee's site at least once in 6 months commencing from the date of the successful completion of warranty period for preventive maintenance of the goods.
  - g) All software updates should be provided free of cost during CMC.
  - h) Failure of the above [4.e) to 4.g)] by the supplier, may lead to the forfeiture of the Bank Guarantee for Annual CMC.

i) The payment of CMC will be made as stipulated in GCC Clause 21.

### Turnkey:

Turnkey is indicated in the technical specification of the respective items, wherever required. The Tenderer shall examine the existing site where the equipment is to be installed, in consultation with HOD of Hospital/Institution/Medical College concerned. Turnkey details of each Hospital/Institution/Medical College are given at the end of Technical Specification. The Tenderer to quote prices indicating break-up of prices of the Machine and Turnkey Job of each Hospital/ Institution/ Medical College. The Turnkey costs may be quoted in Indian Rupee will be added for Ranking Purpose.

The taxes to be paid extra, to be specifically stated. In the absence of any such stipulation the price will be taken inclusive of such duties and taxes and no claim for the same will be entertained later.

The Turnkey Work should completely comply with AERB requirement, if any.

- **Note 1:** Tenderer's attention is drawn to GIT clause 18 and GIT sub-clause 11.1 A (iii). The tenderer is to provide the required details, information, confirmations, etc. accordingly failing which its tender is liable to be ignored.
- Note 2: General: Bidders are requested to make sure that they should attach the list of equipments for carrying out routine and preventive maintenance wherever asked for and should make sure that Electrical Safety Analyzer / Tester for Medical equipments to periodically check the electrical safety aspects as per BIS Safety Standards IS-13540 which is also equivalent to IEC electrical safety standard IEC-60601 is a part of the equipments. If the Electrical Safety Analyzer/Tester is not available they should provide a commitment to get the equipments checked for electrical safety compliance with Electronic Regional Test Labs / Electronics Test and Development Centres across the country on every preventive maintenance call.
- **Note 3: OPTIONAL ITEMS:** Bidders are requested to quote for all the available options as asked in the bidding document with reasonable pricing. However the pricing for optional items will not be considered for price comparison for ranking purpose. If the firm has not quoted for any optional item (except the items of turnkey) their offer will be treated as TECHNICALLY RESPONSIVE if otherwise meeting the specification.
- **Note 4:** Adequate training of personnel and non-locked open software and standard interface interoperability conditions for networked equipment in hospital management information system (HMIS)

The successful tenderer will be required to undertake to provide at his cost technical training for personnel involved in the use and handling of the equipment on site at the institute immediately after its installation. The company shall be required to train the institute personnel onsite for a minimum period of 1 month

All software updates should be provided free of cost during warranty period and CMC period

## Section – VIII Quality Control Requirements

(Proforma for equipment and quality control employed by the manufacturer(s)

Tender Reference No.

Date of opening

Time

Name and address of the Tenderer:

Note: All the following details shall relate to the manufacturer(s) for the goods quoted for.

- Name of the manufacturer
  - a. full postal address
  - b. full address of the premises
  - c. telegraphic address
  - d. telex number
  - e. telephone number
  - f. fax number
- O2 Plant and machinery details
- Manufacturing process details
- 04 Monthly (single shift) production capacity of goods quoted for
  - a. normal
  - b. maximum
- O5 Total annual turn-over (value in Rupees)
- Quality control arrangement details
  - a. for incoming materials and bought-out components
  - b. for process control
  - c. for final product evaluation
- 07 Test certificate held
  - a . type test
  - b . BIS/ISO certification
  - c any other
- 08 Details of staff
  - a. technical
  - b skilled
  - c unskilled

Signature and seal of the Tenderer

## Section – IX Qualification Criteria

- 1. The tenderer must be a manufacturer. In case the manufacturer does not quote directly, they may authorise their authorized agent as per proforma of Manufacturer authorization form as given in the tender enquiry document to quote and enter into a contractual obligation.
- 2. (a) The Manufacturer should have supplied and installed in last **Five** years from the date of Tender Opening, at least 33% of the quoted quantity of the similar equipment meeting major parameters of technical specification which is functioning satisfactorily.
- 2. (b) The Tenderers quoting as authorized representative of the manufacturer meeting the above criteria 2(a) should have executed at least one contract in the last five years from the date of tender opening of similar equipment meeting major parameters of technical specification which is functioning satisfactorily, anywhere in India of the same manufacturer

#### Note:

- 1. The tenderer shall give an affidavit as under:
  - "We hereby certify that if at any time, information furnished by us is proved to be false or incorrect, we are liable for any action as deemed fit by the purchaser in addition to forfeiture of the earnest money."
- 2. In support of 2 (a) & 2 (b), the Tenderer shall furnish Performance statement in the enclosed Proforma 'A'.
  - The manufacturer (Tenderer) / Indian Agent shall furnish Satisfactory Performance Certificate in respect of above, duly translated in English and duly notarized in the country of origin, alongwith the tender.
- 3. The Tenderer shall furnish a brief write-up, packed with adequate data explaining and establishing his available capacity/capability (both technical and financial) to perform the Contract (if awarded) within the stipulated time period, after meeting all its current/present commitments. The Tenderer shall also furnish details of Equipment and Quality Control in the enclosed Section VIII.
- 4. Notwithstanding anything stated above, the Purchaser reserves the right to assess the Tenderer's capability and capacity to perform the contract satisfactorily before deciding on award of Contract, should circumstances warrant such an assessment in the overall interest of the Purchaser.
- 5. The Purchaser reserves the right to ask for a free demonstration of the quoted equipment at a pre determined place acceptable to the purchaser for technical acceptability as per the tender specifications, before the opening of the Price Tender.

# PROFORMA 'A' PROFORMA FOR PERFORMANCE STATEMENT

(For the period of last five years)

Tender Refer	rence No.		:_			
Date of opening			:_			
Time			:_			
Name and address of the Tenderer			:_			
Name and ac	ldress of the	manufacturer	:_			
Order placed by	Order number	Description and quantity of ordered	Value of order	Date of completion of	Remarks indicating reasons for	Have the goods been functioning

Order	Order	Description	Value	Date of		Remarks	Have the
placed by	number	and quantity	of	completion of		indicating	goods been
(full	and date	of ordered	order	Contract		reasons for	functioning
address of		goods and	(Rs.)	As per	Actual	delay if	Satisfactorily
Purchaser/		services		contract		any	(attach
Consignee)							documentary
							proof)**
1	2	3	4	5	6	7	8

We hereby certify that if at any time, information furnished by us is proved to be false or incorrect, we are liable for any action as deemed fit by the purchser in addition to forfeiture of the earnest money.

#### Signature and seal of the Tenderer

- \*\* The documentary proof will be a certificate from the consignee/end user with crossreference of order no. and date in the certificate along with a notarized certification authenticating the correctness of the information furnished.
- \*\* The bidders are requested to submit the latest purchase order copies issued by AIIMS, PGIMER, JIPMER, Institute of National importance, Reputed Corporate Hospitals for the specific model quoted along with the price bid.

HLL/PCD/Rohtak/02/14-15 Page No. 108 Dated 03.01.2015

# Section – X TENDER FORM

TENDERTORIVI	Date
То	
Head (P&CD), HLL Lifecare Limited, Procurement and Consultancy Div 62, Noida -201307, Uttar Pradesh	vision, B-14 A, Sector -
Ref. Your TE document Nodated	
We, the undersigned have examined the above mentioned TE amendment/corrigendum No, dated	sceipt of which is hereby of goods and services) in a price schedules attached to supply the goods and edule specified in the List a performance security of the modification, if any, in ontract. It clause 20, read with for subsequently extended tender up to the aforesaid period. We further written acceptance thereof the tender you may receive the authorities.

(Name and designation) Duly authorised to sign tender for and on behalf of

(Signature with date)

HLL/PCD/Rohtak/02/14-15 Page No. 109 Dated 03.01.2015

# SECTION – XI PRICE SCHEDULE A) PRICE SCHEDULE FOR DOMESTIC GOODS OR GOODS OF FOREIGN ORIGIN LOCATED WITHIN INDIA

1	2	3	4		5						6
					Price per unit (Rs.)						
Schedule	Brief Description of Goods	Country of Origin	Quantity (Nos.)	Ex - factory/ Ex -warehouse /Ex-showroom /Off - the shelf (a)	Packing and Forwarding charges (b)	Excise Duty (if any) [%age & value]  (c)	Sales Tax/ VAT (if any) [%age & value] (d)	Inland Transportation, Insurance for a period including 3 months beyond date of delivery, loading/ unloading and Incidental costs till consignee's site (e)	Incidental Services	Unit Price (at Consignee Site) basis (g) =a+b+c+d+e+f	Total Price (at Consignee Site) basis (Rs.) 4 x 5(g)

	ll Tender price in Rupees:	<del></del>
J	ords:	
Note: -		
	If there is a discrepancy between the unit price and total price THE UNIT PRICE shall prevail.  The charges for Annual CMC after warranty shall be quoted separately as per Section – XI – Price Schedule C	
	Name	
	Business Address	
lace: _	Signature of Tenderer	
Date: _	Seal of the Tenderer	

### B) PRICE SCHEDULE FOR GOODS TO BE IMPORTED FROM ABROAD

1	2	3	4		5					
Schedul	Brief Description of Goods	Country of Origin		FOB price at port/ airport of Lading  (a)	Freight & Insurance (port of loading to port of entry) and other Incidental costs (b)	Price per unit (Curre  Incidental Services (including Installation & Commissioning, Supervision, Demonstration and Training) at the Consignee's site (c)	Extended Insurance (local transportation and storage)	Unit Price on CIP Named Port of Destination + Extended Insurance (local transportation and storage) (e) = a+b+c+d	Total price on CIP Named Port of Destination + Insurance (local transportation and storage)  4X 5 (e)	

To be paid in Indian Currency (Rs.)	
otal Tender price in foreign currency:	_
words:	

### Note: -

- 1. If there is a discrepancy between the unit price and total price THE UNIT PRICE shall prevail.
- 2. The charges for Annual CMC after warranty shall be quoted separately as per Section XI Price Schedule C
- 3. The Tenderer will be fully responsible for the safe arrival of the goods at the named port of entry in good condition as per terms of CIP as per INCOTERMS, if applicable
- 4. Custom duty @ 11.76% and 2% C& F charges will be added to the CIP price to arrive at the DDP price for evaluation purpose.

Indian Agent:	C	1	1	
<b>Indian Agency Commission</b> % of F	OB			
Signature of Tenderer				
			Nam	e
			<b>Business Addres</b>	s
Place:			Signature of Tenderer	•
Date:			Seal of the Tenderer	•

HLL/PCD/Rohtak/02/14-15 Page No. 111 Dated 03.01.2015

### C) PRICE SCHEDULE FOR ANNUAL COMPREHENSIVE MAINTENANCE CONTRACT AFTER WARRANTY PERIOD

1	2	3		4				5	6	
Schedule No.	BRIEF DESCRIPTION OF GOODS	QUANTITY (Nos.)	Annual Comprehensive Maintenance Contract Cost for Each Unit year wise*.				Total Annual Comprehensive Maintenance Contract Cost for Each Unit for 6 years	Annual Comprehensive Maintenance Contract Cost for 6 years		
	GOODS		1 <sup>st</sup>	2 <sup>nd</sup>	3 <sup>rd</sup>	4 <sup>th</sup>	5 <sup>th</sup>	6 <sup>th</sup>	(4a+4b+4c+4d+4e+4f)	$(3 \times 5)$
			a	b	c	d	e	f	,	( )

<sup>\*</sup> After completion of Warranty period

#### NOTE:-

- 1. In case of discrepancy between unit price and total prices, THE UNIT PRICE shall prevail.
- 2. The cost of Comprehensive Maintenance Contract (CMC) which includes preventive maintenance including testing & calibration as per technical/service/operational manual, labour and spares, after satisfactory completion of Warranty period must be quoted for next 6 years on yearly basis for complete equipment and Turnkey (if any).
- 3. The cost of CMC may be quoted along with taxes applicable on the date of Tender Opening. "Whether service tax on CMC is inclusive or extra, if extra, indicate the present rate.......". In the absence of any such stipulation the price will be taken inclusive of such taxes and no claim for the same will be entertained later.
- 4. Cost of CMC will be added for Ranking/Evaluation purpose.
- 5. The payment of CMC will be made as per clause GCC clause 21.1 (D).
- 6. The uptime warranty will be 98% on 24 (hrs) X 7 (days) X 365 (days) basis or as stated in Technical Specification of the TE document.
- 7. All software updates should be provided free of cost during CMC period.
- 8. The stipulations in Technical Specification will supersede above provisions
- 9. The supplier shall keep sufficient stock of spares required during Annual Comprehensive Maintenance Contract period. In case the spares are required to be imported, it would be the responsibility of the supplier to import and get them custom cleared and pay all necessary duties.

Name

	Business Address
Place:	Signature of Tenderer
Date:	Seal of the Tenderer

HLL/PCD/Rohtak/02/14-15 Page No. 112 Dated 03.01.2015

### D) PRICE SCHEDULE FOR TURNKEY

Schedule No.	BRIEF TURNKEY DESCRIPTION OF GOODS	CONSIGNEE CODE	Turnkey price

### Note: -

- 1. The cost of Turnkey as per Technical Specification (Section VII) may be quoted on lump sum along with taxes applicable on the date of Tender Opening. The taxes to be paid extra, to be specifically stated. In the absence of any such stipulation the price will be taken inclusive of such taxes and no claim for the same will be entertained later.
- 2. Cost of Turnkey will be added for Ranking/Evaluation purpose.
- 3. The payment of Turnkey will be made as per clause GCC clause 21.1 (c).
- 4. The stipulations in Technical Specification will supersede above provisions

	Name
	Business Address
Place:	Signature of Tenderer
Date:	Seal of the Tenderer

HLL/PCD/Rohtak/02/14-15 Page No. 113 Dated 03.01.2015

## SECTION – XII QUESTIONNAIRE

# Fill up the Section XX - Check List for Tenderers and enclose with the Tender

- 1. The tenderer should furnish specific answers to all the questions/issues mentioned in the Checklist. In case a question/issue does not apply to a tenderer, the same should be answered with the remark "not applicable".
- 2. Wherever necessary and applicable, the tenderer shall enclose certified copy as documentary proof/ evidence to substantiate the corresponding statement.
- 3. In case a tenderer furnishes a wrong or evasive answer against any of the question/issues mentioned in the Checklist, its tender will be liable to be ignored.

# SECTION - XIII

# BANK GUARANTEE FORM FOR EMD

Whereas _	(hereinafter called the "T	'enderer") has submitted its quotation dated
	(hereinafter called the "T	(hereinafter called the "tender")
against the	purchaser's tender enquiry No.	Know all persons by these presents
that we	of	(Hereinafter called the "Bank")
having our	r registered office at (hereinafter called the "Purchaser) i	are bound unto
	(hereinafter called the "Purchaser) i	n the sum of for which
	vill and truly to be made to the said Purchaser	
	these presents. Sealed with the Common SeO The conditions of this obligation are:	al of the said Bank thisday of
the	ne Tenderer withdraws or amends, impairs or deperiod of validity of this tender.	
,	ne Tenderer having been notified of the acceptaniod of its validity:-	ce of his tender by the Purchaser during the
	fails or refuses to furnish the performance se contract or	·
	fails or refuses to accept/execute the contrac if it comes to notice that the information/doc false, misleading or forged	
without the	ake to pay the Purchaser up to the above amount Purchaser having to substantiate its demand, proceed the amount claimed by it is due to it owing specifying the occurred condition(s).	ovided that in its demand the Purchaser will
	ntee will remain in force for a period of forty-fiv d in respect thereof should reach the Bank not la	
		th date of the authorised officer of the Bank)
		Name and designation of the officer
		Idress of the Bank and address of the Branch

HLL/PCD/Rohtak/02/14-15 Page No.115 Dated 03.01.2015

# **SECTION – XIV**

## MANUFACTURER'S AUTHORISATION FORM

Head (P&CD),
HLL Lifecare Limited, Procurement and Consultancy Division B-14 A, Sector -62, Noida -201307, Uttar Pradesh
Dear Sir,
Ref: Your TE document No dated
We, who are proven and reputable manufacturers of (name and description of the goods offered in the tender) having factories at, hereby authorise Messrs (name and address of the agent) to submit a tender, process the same further and enter into a contract with you against your requirement as contained in the above referred TE documents for the above goods manufactured by us.
We also state that we are not participating directly in this tender for the following reason(s):
We further confirm that no supplier or firm or individual other than Messrs.
contained in the above referred TE documents for the above goods manufactured by us. We also hereby extend our full warranty, CMC as applicable as per clause 15 of the General Conditions of Contract, read with modification, if any, in the Special Conditions of Contract for the goods and services offered for supply by the above firm against this TE document.
We also hereby confirm that we would be responsible for the satisfactory execution of contract placed on the authorised agent
We also confirm that the price quoted by our agent shall not exceed the price which we would have quoted directly"
Yours faithfully,
[Signature with date, name and designation] for and on behalf of Messrs_
[Name & address of the manufacturers]
Note: 1. This letter of authorisation should be on the letter head of the manufacturing firm and should be signed by a person competent and having the power of attorney to legally bind the manufacturer.  2. Original letter may be sent.

HLL/PCD/Rohtak/02/14-15 Page No.116 Dated 03.01.2015

## **SECTION - XV**

# BANK GUARANTEE FORM FOR PERFORMANCE SECURITY/ CMC SECURITY

Head (P&CD),	
HLL Lifecare Limited, Procurement	at and Consultancy Division
B-14 A, Sector -62, Noida -201307	, Uttar Pradesh
	(Name and address of the supplier) (Hereinafter en, in pursuance of contract no dated ion of goods and services) (herein after called "the contract").
AND WHEREAS it has been stipu with a bank guarantee by a sched therein as security for compliance v	lated by you in the said contract that the supplier shall furnish you luled commercial bank recognised by you for the sum specified with its obligations in accordance with the contract; to give the supplier such a bank guarantee;
supplier, up to a total of.	Firm that we are guarantors and responsible to you, on behalf of the (Amount of the guarantee in words and
default under the contract and wi	you, upon your first written demand declaring the supplier to be in thout cavil or argument, any sum or sums within the limits of , without your needing to prove or to show grounds or reasons for herein.
We hereby waive the necessity of us with the demand.	your demanding the said debt from the supplier before presenting
performed there under or of any of	addition to or other modification of the terms of the contract to be the contract documents which may be made between you and the us from any liability under this guarantee and we hereby waive or modification.
obligations by the supplier, including	to sixty (60) days after the date of completion of all contractualing the warranty obligations, initially valid for a period of minimum ation of Award i.e. up to (indicate date)
	(Signature with date of the authorised officer of the Bank)
	Name and designation of the officer
	Seal, name & address of the Bank and address of the Branch

HLL/PCD/Rohtak/02/14-15 Page No.117 Dated 03.01.2015

## **SECTION - XVI**

# **CONTRACT FORM - A**

# CONTRACT FORM FOR SUPPLY, INSTALLATION, COMMISSIONING, HANDING OVER, TRIAL RUN, TRAINING OF OPERATORS & WARRANTY OF GOODS

`		r's/Consignee's					
office issuing	the contrac	t)					
		_ dated					
This is in con	tinuation <b>t</b>	to this office's Notific	cation of Awa	rd No	dated		
1. Name & ad	dress of the	e Supplier: date					
<ol><li>Purchaser's</li></ol>	TE docum	ent No date	ed	and subsequ	ent Am	endment	
No	, dat	ed (1f any)	, issued by the	purchaser			
3. Supplier's 1	ender No_	dated	and su	bsequent comn	nunicat	ion(s)	
No	date	ed (if any)	, exchanged be	etween the supp	olier and	d the pure	chaser in
connection	with this te	nder.					
4. In addition	to this Con	tract Form, the follow	ving document	s etc, which are	e includ	led in the	documents
mentioned	ınder paraş	graphs 2 and 3 above	, shall also be	deemed to forn	n and b	e read an	d construed
as integral p	oart of this	contract:					
(i) Ger	eral Condi	tions of Contract;					
		tions of Contract;					
	st of Requi						
	-	ecifications;					
		ol Requirements;					
	-	furnished by the supp	olier:				
		ile(s) furnished by the		tender:			
		ers' Authorisation Fo			er)·		
		Notification of Award		ie for this tena	<b>C</b> 1),		
(111) 1 0	remuser s r	totilication of fiwara					
Note: The	words and	d expressions used i	n this contrac	et shall have	the san	ne meani	nos as are
		to them in the conditi					-
		orporated under clause					
		cument shall also app			iisti ucti	0113 10 10	inderers of
		is, stipulations etc. ou	•		mente a	re renrod	uced below
for ready re		is, supulations etc. of	it of the above	-iciciica docui	incins a	ic reprou	uccu ociow
•		re of the goods and a	amriaas ryhiah	ahall ba aunnli	ad/mray	ridad by	tha suppliar
		rs of the goods and s	ervices willcii	snan be suppn	eu/ prov	rueu by	me suppmer
are	as under:	D ' C 1 ' 4' C		0 44 4	TT •4	TD 4 1	TD C
	Schedule	Brief description of goods/services	Accounting unit	Quantity to	Unit	Total	Terms of
	No.	goods/services	umi	be supplied	Price	price	delivery
					<u> </u>		
	A .1	1122 1 2	C 1: 11 \	1 0			
		additional services (i					

HLL/PCD/Rohtak/02/14-15 Page No.118 Dated 03.01.2015

- (ii) Delivery schedule
- (iii) Details of Performance Security
- (iv) Quality Control
  - (a) Mode(s), stage(s) and place(s) of conducting inspections and tests.
  - (b) Designation and address of purchaser's inspecting officer
- (v) Destination and despatch instructions
- (vi) Consignee, including port consignee, if any
- 6. Warranty clause
- 7. Payment terms
- 8. Paying authority

_	(Signature, name and	address
of the Purchaser's/	Consignee's authorised	official
For and o	n behalf of	,

Place: \_\_\_\_\_

*Date:* \_\_\_\_\_

Received and accepted this contract

HLL/PCD/Rohtak/02/14-15 Page No.119 Dated 03.01.2015

## **CONTRACT FORM – B**

# CONTRACT FORM FOR ANNUAL COMPREHENSIVE MAINTENANCE CONTRACT

Annual CM Contract No Between								dat	ed
(Addre And	ss of Head of Hospi	tal							
(Name <b>Ref:</b>		dated n, commissionin				•			& date of Contract for raining of operators &
	In continuation to the		d con	tract					
a)	The Contract of Ann	nual Comprehen	sive l	Maint	enan	ce is l	hereb	y con	cluded as under: -
1	2	3				4			5
Schedule	BRIEF DESCRIPTION	QUANTITY.	M	Annual Comprehens Maintenance Contract for Each Unit year wi			e Contract Cost		Total Annual Comprehensiv Maintenance Contract Cost fo
No.	OF GOODS	(Nos.)	1 <sup>st</sup>	2 <sup>nd</sup>	3 <sup>rd</sup>	4 <sup>th</sup>	5 <sup>th</sup>	6 <sup>th</sup>	5 Years [3 x (4a+4b+4c+4d+4e+4f)]
			a	b	c	d	e	f	
c)	fromof CMC). The cost of Annual maintenance, labour quoted for next 6 ye equipment (includir &) and	Comprehensive r and spares, after as contained by X ray tubes, I d Turnkey (if an	of W Mainer sate I in the Heliumy).	arran ntenai isfact ne abo m for	ty) ar nce C ory c ove re MRI	ontra comple eferre , Batt	Il exp ct (Cl etion d cont teries	MC) vof Watract of	which includes preventive arranty period may be on yearly basis for complete PS, other vacuumatic parts,
	basis, with penalty, During CMC period including testing an manual. The supplie	to extend CMC d, the supplier sh d calibration as er shall visit each once in 6 month	perionall vinall	od by isit at ne ma signe nmer	doub each nufac e site cing	le the cons cturer as refrom	downignee's ser	ntime 's site vice/ nende	X 7 (days) X 365 (days) period. for preventive maintenance technical/ operational d in the manufacturer's the successful completion
	All software update The bank guarantee CMC period] for ar cost of the equipm Section XV of the T	s should be prove valid till amount of Rs. tent as per contour fE document, along yes of issue of	ract] ong w	shall vith the	of cos [(f be f ne sig	st dur fill th[ furnis gned c failin	ing Care date (fill a hed icopy copy copy copy copy copy copy copy	e) 2 mounner the of Ani	nonths after expiry of entire t) equivalent to 2.5 % of the prescribed format given in hual CMC within a period of he proceeds of Performance

HLL/PCD/Rohtak/02/14-15 Page No.120 Dated 03.01.2015

### **HLL Lifecare Limited**

h) If there is any lapse in the performance of the CM bank guarantee for an amount of Rs (e as per contract) shall be payable to the Consignee.	quivalent to 2.5% of the cost of the equipment
<ul> <li>i) Payment terms: The payment of Annual CMC consignee by the supplier on six monthly basis aft certified by the HOD concerned. The payment will</li> <li>j) Paying authority: (notificial)</li> </ul>	will be made against the bills raised to the ter satisfactory completion of said period, duly ll be made in Indian Rupees.
	(Signature, name and address of Hospital authorised official)  For and on behalf of
Received and accepted this contract (Signature, name and address of the supplier's executive duly authorised to sign on behalf of the supplier)	
For and on behalf of	
(Name and address of the supplier)	
(Seal of the supplier)	
Date:	
Place:	

HLL/PCD/Rohtak/02/14-15 Page No.121 Dated 03.01.2015

# SECTION – XVII CONSIGNEE RECEIPT CERTIFICATE

(To be given by consignee's authorized representative)

The following store (s) has/ have been received in good condition:

1)	Contract No. & date	:
2)	Supplier's Name	<b>:</b>
3)	Consignee's Name & Address with telephone No. & Fax No.	:
4)	Name of the item supplied	:
5)	Quantity Supplied	<b>:</b>
6)	Date of Receipt by the Consignee	<b>:</b>
7)	Name and designation of Authorized Representative of Consignee	<u>:</u>
8)	Signature of Authorized Representative of Consignee with date	:
9)	Seal of the Consignee	:

# SECTION – XVIII Proforma of Final Acceptance Certificate by the Consignee

No_					Date
To					
M/s					
Subj	ect:	Certificate of commissioni	ing of equipment	/plant.	
cond in Pa	itions ra no.0	along with all the standard	and special acce	ssories and a	has/have been received in good set of spares (subject to remarks hs. The same has been installed
(a)	Cont	ract No		d	ated
(b)	Desc	eription of the equipment(s	)/plants:		
(c)	Equi	pment(s)/ plant(s) nos.:			
(d)	Quai	ntity:			
(e)		of Loading/Air Way Bill/R cipt/ Goods Consignment N		date	d
(f) (g) (h)	Nam	e of the vessel/Transporter e of the Consignee: of commissioning and pro			
` /		accessories/spares not yet	<u> </u>		
I	Sl. No.	Description of	Item	Quantity	Amount to be recovered

The proving test has been done to our entire satisfaction and operators have been trained to operate the equipment(s)/plant(s).

The supplier has fulfilled its contractual obligations satisfactorily ## or

The supplier has failed to fulfil its contractual obligations with regard to the following:

- a) He has not adhered to the time schedule specified in the contract in dispatching the documents/ drawings pursuant to 'Technical Specifications'.
- b) He has not supervised the commissioning of the equipment(s)/plant(s)in time, i.e. within the period specified in the contract from date of intimation by the Purchaser/Consignee in respect of the installation of the equipment(s)/plant(s).
- c) The supplier as specified in the contract has not done training of personnel.

HLL/PCD/Rohtak/02/14-15 Page No.123 Dated 03.01.2015

The extent of delay for each of the activities to be performed by the supplier in terms of the contrac
is
The amount of recovery on account of non-supply of accessories and spares is given under Para
no.02.
The amount of recovery on account of failure of the supplier to meet his contractual obligations
is (here indicate the amount).
(Signature
(Name
(Designation with stamp

### ## Explanatory notes for filling up the certificate:

- i) He has adhered to the time schedule specified in the contract in dispatching the documents/drawings pursuant to 'Technical Specification'.
- ii) He has supervised the commissioning of the equipment(s)/plant(s) in time, i.e. within the time specified in the contract from date of intimation by the Purchaser/Consignee in respect of the installation of the equipment(s)/plant(s).
- iii) Training of personnel has been done by the supplier as specified in the contract.
- iv) In the event of documents/drawings having not been supplied or installation and commissioning of the equipment(s)/plant(s) having been delayed on account of the supplier, the extent of delay should always be mentioned in clear terms.

# SECTION – XIX ANNEXURES

Annexure 1

# DETAILS OF SHIPPING ARRANGEMENT FOR LINER CARGOES IN RESPECT OF C & F/CIF/TURNKEY/F.O.R CONTRACTS FOR IMPORTS

1. (a) SHIPMENT FROM PORTS OF U.K INCLUDING NORTHERN IRELAND (ALSO EIRE), FROM THE NORTH CONTINENT OF EUROPE (GERMANY, HOLLAND, BELGIUM, FRANCE, NORWAY, SWEDEN, DENMARK, FINLAND AND PORTS ON THE CONTINENTAL SEABOARD OF MEDITERRANIAN (I.E. FRENCH WESTERN ITALIAN PORTS), TO PORTS IN INDIA.

The Seller should arrange shipment of the goods by vessels belonging to the member lines of the India-Pakistan-Bangladesh Conference. If the Seller finds that the space on the 'Conference Lines' vessels is not available for any specific shipment, he should take up with India-Pakistan-Bangladesh Conference. Conferity House, East Grinstead, Sussex (UK), for providing shipping space and also inform the Shipping Co-ordination Officer, Ministry of Surface Transport, New Delhi, (Cable: TRANSCHART, NEW DELHI, Telex: VAHAN IN – 031 – 61157, 61158, 61159)

The Seller should arrange shipment through the Government of India's Forwarding Agents, M/s Schenker & Co., 2000-Hamburg (Cable: SCHENKER CO., HAMBURG) OR obtain a certificate from them to the effect that shipment has been arranged in accordance with instructions of the Ministry of Surface Transport, (TRANSCHART), New Delhi.

### (b) SHIPMENT FORM PORTS OF U.K. INCLUDING NORTHERN

Goods under this contract would be shipped by the national shipping companies of the Contracting Parties operating bilateral shipping service and vessels under the flag of third countries in accordance with the Agreement between the Government of German Democratic Republic and the Government of the Republic of India in the Field of Merchant Shipping signed on 9.1.1979, as amended up-to-date.

### (c) ISHIPMENT FROM ADRIATIC PORTS OF EASTERN ITALY AND YUGOSLAVIA

The seller should arrange shipment of the goods by vessels belonging to the following Indian member lines:

- 1. The Shipping Purchaser of India Ltd.
- 2. The Scindia Steam Navigation Co., Ltd
- 3. India Steamship Co., Ltd

For the purpose of ascertaining the availability of suitable Indian vessels and granting dispensation in the event of their non-availability, the Seller should give adequate notice about the readiness of each consignment from time to time at least six weeks in advance of the required position to M/s Schenker & Co. 2000 HAMBURG (Cable: SCHENKER CO., HAMBURG) and also endorse a copy thereof to the Shipping Co-ordination Officer, Ministry of Surface Transport, New Delhi, (Cable: TRANSCHART, NEW DELHI, Telex: VAHAN IN -031-61157, 61158, 61159)

The seller should arrange shipment through the Government of India's Forwarding Agents M/s Schenker & Co. 2000 HAMBURG (Cable: SCHENKER CO., HAMBURG) or obtain certificate from them to the effect that shipment has been arranged in accordance with the instructions of the Ministry of Surface Transport, (TRANSCHART), New Delhi.

### (d) SHIPMENT FROM POLAND & CZECHOSLOVAKIA

### (i) IMPORTS FROM POLAND

Shipment under this contract would be made by the National flag lines of the two parties and vessels of the third flag conference lines, in accordance with the agreement between the Govt. of the Republic of India and the Govt. of the Polish People's Republic regarding Shipping Co-operation dated 27.6.1960 as amended up-to-date.

### (ii) IMPORTS FROM CZECHOSLOVAKIA

Goods under this contract would be signed by the National flag lines of the two parties and vessels of the third flag conference lines, in accordance with the Agreement Co-operation in shipping between India and Czechoslovakia signed on 3.11.1978 and ratified on 19.12.1979, as amended up-to-date.

Shipping arrangement should be made by the Sellers in consultation with Resident Representative of the Indian Shipping Lines in Gdynia, Co., Morska Agencja W. Gdyniul, Pulaskiego 8, P.O. Box 246, Gdynia (Poland) – Telex: MG PL. 054301, Tel.: 207621, to whom details regarding contract number, nature of cargo, quantity, port of lading, discharging, name of Government consignee, expected date of readiness of each consignment etc. should be furnish at least six weeks in advance of the required position, with a copy thereof endorsed to the Shipping Co-ordination Officer, Ministry of Surface Transport, (Chartering Wing), New Delhi, (Cable: TRANSCHART, NEW DELHI, Telex: VAHAN IN – 031 – 61157, 61158, 61159)

### (e) SHIPMENT FROM U.S.S.R

Shipment under this contract should be made in accordance with the agreement between the Government of the Republic of India and the Government of U.S.S.R on Merchant Shipping 1976, as amended up-to-date, by vessels of Indo-Soviet shipping Service.

### (f) SHIPMENT FROM JAPAN

The shipment of goods should be made of India vessels to the maximum extent possible subject to the minimum of 50%.

The Seller should arrange shipment of the goods in consultation with the Embassy of India in Japan, Tokyo to whom details regarding contract number, nature of cargo, quantity, port of loading/discharge, name of Govt. consignee, expected date of readiness of each consignment etc. should be furnished at least six weeks in advance of the required position.

**Note:** The copies of such contracts are to be endorsed both to the Attached (commercial) embassy of India in Japan, Tokyo, and the shipping Co-ordination Officer, Ministry of Surface Transport, New Delhi.

### (g) SHIPMENT FROM AUSTRALIA, ALGERIA, BULGARIA, ROMANIA, EGYPY

The Seller shall arrange shipment of the goods by Indian flag vessels to the maximum extent possible subject to a minimum of 50 %. For the purpose of ascertaining the availability of suitable Indian vessels, the seller shall give adequate notice of not less than six weeks about the readiness of each consignment to the Shipping Purchaser of India Ltd., SHIPPING HOUSE, 245, Madame Cama Road, Bombay – 400 021 (CABLE: SHIPINDIA BOMBAY) and also endorse a copy thereof to the Shipping Co-ordination Officer, Ministry of Surface

HLL/PCD/Rohtak/02/14-15 Page No.126 Dated 03.01.2015

Transport, New Delhi, (Cable: TRANSCHART, NEW DELHI, Telex: VAHAN IN – 031 – 61157, 61158, 61159)

### (h) SHIPMENT FROM PAKISTAN

The shipment of cargoes should be made by Indian vessels to the maximum extent possible subject to a minimum of 50 %.

Shipment arrangement should be made by the sellers in consultation with M/s Mogul Line Ltd., 16-Bank Street, Fort, Bombay – 400023 (Cable: MOGUL BOMBAY: Telex: 011 – 4049 MOGUL), to whom, details regarding contract number, nature of cargo, quantity, port of lading discharging, name of government consignee, expected date of readiness of each consignment etc. should be furnish at least six weeks in advance of the required position, with a copy thereof endorsed to the Shipping Co-ordination Officer, Ministry of Surface Transport, New Delhi, (Cable: TRANSCHART, NEW DELHI, Telex: VAHAN IN – 031 – 61157, 61158, 61159)

### (i) SHIPMENT FROM U.S ATLANTIC & GULF PORTS

The Seller should arrange shipment of the goods by vessels belonging to the member lines of the India – Pakistan – Bangladesh – Ceylon and Burma Outward Freight Conference. If the Seller finds that the space of the 'Conference Lines' vessels is not available for any specific shipment he should take up with India – Pakistan- Bangladesh – Ceylon and Burma Outward Freight Conference, 19, Rector Street, New York, N.Y. 10006 USA, for providing shipping space and also inform the Shipping Co-ordination Officer, Ministry of Surface Transport, New Delhi, (Cable: TRANSCHART, NEW DELHI, Telex: VAHAN IN – 031 – 61157, 61158, 61159)

### (j) SHIPMENT FROM ST. LAWRENCE AN EASTERN CANADIAN PORTS

The Seller should arrange shipment of the goods by vessels belonging to the following shipping lines;

- 1. The shipping Purchaser of India Ltd.
- 2. The Scindia Steam Navigation Co., Ltd

If the Seller finds that the space in the vessels of these Lines is not available for any particular consignments, he should inform the Shipping Co-ordination Officer, Ministry of Surface Transport, New Delhi, (Cable: TRANSCHART, NEW DELHI, Telex: VAHAN IN – 031 – 61157, 61158, 61159) immediately so that dispensation from the shipping lines concerned to use alternative lifting may be sought.

# (k) SHIPMENT FROM WEST COAST PORTS OF U.S. CANADA AND OTHER AREAS NOT SPECIFICALLY MENTIONED ABOVE

The Seller should arrange shipment of the goods by Indian vessels to the maximum extent possible subject to a minimum of 50 %. For the purpose of ascertaining the availability of suitable Indian vessels and granting dispensation in the event of their non-availability, the Seller should furnish the details regarding contract number, nature of cargo, quantity, port of lading, discharging, name of government consignee, expected date of readiness of each consignment etc. to the Shipping Co-ordination Officer, Ministry of Surface Transport, New Delhi, (Cable: TRANSCHART, NEW DELHI, Telex: VAHAN IN – 031 – 61157, 61158, 61159) at least six weeks in advance of the required position.

### 2. BILLS OF LADING

### (i) C.I.F./C&F/TURNKEY SHIPMENTS

The Bills of lading should be drawn to indicate Shipper and 'Consignee' as under:

**SHIPPER:** The C.I.F (C&F)/TURNKEY SUPPLIERS concerned.

**CONSIGNEE:** As per consignee's particulars in the contract (The name an address of the 'Port Consignee' and 'Ultimate' both should be indicated).

### (ii) F.O.R SHIPMENTS

The Bills of lading should be drawn to indicate shipper Consignee as under:

**SHIPPER:** The F.O.R suppliers Concerned

**CONSIGNEE:** Supplier's Indian Agent on order

### Note:

- 1. Moreover the name of the 'Purchaser' and 'Ultimate' Consignee should appear in the body of the Bills of Lading as the 'Notify' or as a remark.
- 2. Two non-negotiable copies of the Bills of Lading indicating the freight amount and discount, if any allowed, should be forwarded to The Shipping Co-ordination Officer, Ministry of surface Transport (Chartering Wing), New Delhi after the shipment of each consignment is effected.
- 3. The seller should avoid the use of over-aged vessels for the shipment of the goods under the contract and if so used the cost of additional. Insurance, if any, shall be borne by the seller.

# SECTION – XX CHECKLIST

### Name of Tenderer: Name of Manufacturer:

Sl No.	Activity	Yes/ No/ NA	Page No. in the TE document	Remarks
1. a.	Have you enclosed EMD of required amount			
	for the quoted schedules?			
b.	In case EMD is furnished in the form of			
	Bank Guarantee, has it been furnished as per			
	Section XIII?			
c.	In case Bank Guarantee is furnished, have			
	you kept its validity of 165 days from			
	Techno Commercial Tender Opening date as			
	per clause 19 of GIT?			
2. a.	Have you enclosed duly filled Tender Form			
	as per format in Section X?			
b.	Have you enclosed Power of Attorney in			
	favour of the signatory?			
3.	Are you a SSI unit, if yes have you enclosed			
	certificate of registration issued by			
	Directorate of Industries/NSIC			
4. a.	Have you enclosed clause-by-clause			
	technical compliance statement for the			
	quoted goods vis-à-vis the Technical			
	specifications?			
b.	In case of Technical deviations in the			
	compliance statement, have you identified			
	and marked the deviations?			
5. a.	Have you submitted satisfactory			
	performance certificate as per the Proforma			
	for performance statement in Sec. IX of TE			
	document in respect of all orders?			
b.	Have you submitted copy of the order(s) and			
	end user certificate?			

Sl No.	Activity	Yes/ No/ NA	Page No. in the TE document	Remarks
6.	Have you submitted manufacturer's			
	authorization as per Section XIV?			
7.	Have you submitted prices of goods, turnkey			
	(if any), CMC etc. in the Price Schedule as			
	per Section XI?			
8.	Have you kept validity of 120 days from the			
	Techno Commercial Tender Opening date as			
	per the TE document?			
9. a.	In case of Indian Tenderer, have you			
	furnished Income Tax Account No. as			
	allotted by the Income Tax Department of			
	Government of India?			
b.	In case of Foreign Tenderer, have you			
	furnished Income Tax Account No. of your			
	Indian Agent as allotted by the Income Tax			
	Department of Government of India?			
10.	Have you intimated the name an full address			
	of your Banker (s) along with your Account			
	Number			
11.	Have you fully accepted payment terms as			
	per TE document?			
12.	Have you fully accepted delivery period as			
	per TE document?			
13.	Have you submitted the certificate of			
	incorporation?			
14.	Have you accepted the warranty as per TE			
	document?			
15.	Have you accepted terms and conditions of			
	TE document?			
16.	Have you furnished documents establishing			
	your eligibility & qualification criteria as per			
	TE documents?			

Sl No.	Activity	Yes/ No/ NA	Page No. in the TE document	Remarks
17	Have you furnished Annual Report (Balance			
	Sheet and Profit & Loss Account) for last			
	three years prior to the date of Tender opening?			
18	Have you enclosed the latest purchase order copies supplied to AIIMS, PGIMER, JIPMER or Institute of National importance, Reputed Corporate Hospitals for the specific model quoted			
	along with the price bid			

### N.B.

- 1. All pages of the Tender should be page numbered and indexed.
- 2. The Tenderer may go through the checklist and ensure that all the documents/confirmations listed above are enclosed in the tender and no column is left blank. If any column is not applicable, it may be filled up as NA.
- 3. It is the responsibility of tendered to go through the TE document to ensure furnishing all required documents in addition to above, if any.

(Signature with date)

(Full name, designation & address of the person duly authorised sign on behalf of the Tenderer)

For and on behalf of

(Name, address and stamp of the tendering firm)

# Section - XXI

# **Consignee Details**

Medical Institutions	Contact Address.	Air Port	Dry Port
Pt. Bhagwat Dayal Sharma University of Health Sciences, Rohtak and Pt. Bhagwat Dayal Sharma Post Graduate Institute of Medical Sciences, Rohtak	The Director Pt. B.D. Sharma PGIMS, Rohtak. Ph. 01262-211300-03, 212641, 212643-46, 48 & 50 FAX: 01262-211308	New Delhi	New Delhi (Tughlaqabad)

NB: The consignee will ensure timely issue of CDEC, Octroi Exemption Certificates, Road Permits & Entry Tax Exemption Certificates, wherever applicable, to the suppliers.